# E-patients in Oncology: a corpus-based characterization of medical terminology in an online cancer forum

Antonio Jesús Láinez Ramos-Bossinia & Maribel Tercedor Sánchez Servicio de Radiodiagnóstico, Hospital Universitario Virgen de las Nieves, Granada (Spain)<sup>a</sup>, Facultad de Traducción e Interpretación, Universidad de Granada (Spain)<sup>b</sup> ajbossini@ugr.es, itercedo@ugr.es

#### Abstract

This study aimed to characterize medical terms in an online cancer forum, with particular focus on specialization and semantic features. A three-step analysis was carried out on a 60-million-word corpus to detect and characterize the most typical medical terms used in a cancer forum by means of (1) keywords contrastive, (2) co-text-guided, and (3) semantic analyses. More than half of the 1000 words analysed were medical terms according to the co-text-guided analysis carried out. Most of them (73%) were dictionary-defined medical terms, followed by co-text-defined terms (9%) and medical initialisms (8.5%). The semantic analysis showed a higher number of terms within the fields of Anatomy, Treatment, Hospital and Symptoms. Our findings suggest that medical terms are commonly used in cancer forums, especially to share e-patients' concerns about treatment, symptoms and hospital environment. The method followed is efficient and could be applied in future studies. Altogether, this article contributes to characterizing medical terms used by e-patients in online cancer forums.

Keywords: medical terminology; online cancer forums; corpus linguistics; keywords contrastive analysis; semantic analysis.

#### Resumen

Los e-pacientes en Oncología: caracterización basada en corpus de la terminología médica en un foro en línea sobre cáncer

El objetivo de este estudio fue caracterizar los términos médicos de un foro en

línea sobre cáncer, prestando especial atención a los rasgos semánticos y de especialización. Con el fin de detectar y caracterizar los términos médicos más típicos utilizados en un foro de cáncer, se llevó a cabo un análisis de un corpus de 60 millones de palabras en tres etapas: (a) contraste de palabras clave, (b) estudio del cotexto y (c) análisis semántico. Más de la mitad de las 1000 palabras analizadas eran términos médicos de acuerdo con el análisis guiado por el contexto. La mayor parte de ellas (el 73%) se corresponden con "términos médicos definidos en el diccionario", seguidos de "términos definidos por el cotexto" (9%) y de "siglas y abreviaturas médicas" (8,5%). En el análisis semántico se encontró un mayor número de términos en los campos de Anatomía, Tratamiento, Hospital y Síntomas. Nuestros hallazgos sugieren que los términos médicos son frecuentemente utilizados en los foros oncológicos, sobre todo para compartir las preocupaciones de los e-pacientes sobre el tratamiento, los síntomas y el medio hospitalario. El método seguido es eficiente y podría aplicarse en estudios futuros. En definitiva, este artículo contribuye a la caracterización de los términos médicos utilizados por los e-pacientes en foros en línea sobre cáncer.

Palabras clave: terminología médica; foros en línea sobre cáncer; lingüística de corpus; análisis contrastivo de palabras clave; análisis semántico.

#### 1. Introduction

Traditionally, most of the studies carried out in the context of physicianpatient and patient-patient communication have been based on a model of patient with low health literacy and poor medical (terminological) knowledge. According to this model, patients are unable to understand many medical terms (LeBlanc, Hesson, Williams, Feudtner, Holmes-Rovner, Williamson, & Ubel, 2014) leading to a breach in physician-patient communication. This gap is accentuated by the fact that lay health expressions may be difficult to understand (Tse & Soergel, 2003). However, recent studies suggest a shift towards a new model of patient, termed "epatient" (Ferguson, 2007), with medium-to-high level of health literacy as evidenced by the use of medical terms, resulting from permanent interactions with health information available online (Fage-Butler & Nisbeth Jensen, 2016). In fact, individuals with high health literacy are more likely to use social media platforms to obtain health-related information than those with low health literacy (Kim & Xie, 2017).

Patients' terminological use has been explored in different online settings, including webpage user queries in medical websites (Mccray, Loane, Browne, & Bangalore, 1999), consultation e-mails to cancer information services (Smith, Stavri, & Chapman, 2002) and, most recently, online discussion groups (Fage-Butler & Nisbeth Jensen, 2016; Harvey, Brown, Crawford, Macfarlane & McPherson, 2007; Seale, Charteris-Black, MacFarlane & McPherson, 2010; Seale, Ziebland, & Charteris-Black, 2006), and other social media (Naslund, Aschbrenner, Marsch, & Bartels, 2016). Moreover, several approaches have been adopted to characterize patients' terminology, such as written questionnaires (Davis et al., 1991), online surveys (Thomas, Walker, Leighton, Yong & Batchelor, 2014), oral interviews or corpus-based analyses. The first studies in this field soon revealed the specific nature of patients' terminology (Mccray et al., 1999), but further research is still needed to delimit the extent to which e-patients' medical knowledge should be assumed.

The study of health literacy by means of terminological use may be especially relevant in the context of cancer, given the social, medical, and psychological implications of this group of diseases. The social concern about cancer is well known, and it is justified by determining epidemiological facts, such as the increase in cancer incidence worldwide (Forman, Bray, Brewster, Gombe Mbalawa, Kohler, Piñeros, Steliarova-Foucher, Swaminathan & Ferlay, 2014) or the high mortality rates (8.8 million deaths in 2015) (WHO, n.d.). Furthermore, cancer treatment has significantly improved in the last decades (Miller, Siegel, Lin, Mariotto, Kramer, Rowland, Stein, Alteri & Jemal, 2016), increasing survival rates, quality of life and other prognostic indicators. From a psychological perspective, the study of cancer patients' communication may contribute to understanding the cognitive processes elicited by illness experience, as being diagnosed with cancer has been suggested as a "psychic trauma" that triggers hidden fears and emotions (Lanceley & Clark, 2013). In sum, a variety of dimensions concerning patients' illness experience, including worries, concerns, and information validity, can be explored through patients' linguistic cues.

Corpus linguistics has become one of the most extended methodologies to characterize language use, and has proved useful in health settings given the potential of combining quantitative and qualitative methods (Harvey et al., 2007). Nevertheless, this approach raises practical difficulties in sociolinguistics, as it is usually based on written texts (Andersen, 2010), and assumptions such as the correspondence between familiarity and frequency of use deserve further consideration (Alarcón-Navío, López-Rodríguez & Tercedor-Sánchez, 2016; Sánchez, Rodríguez & Velasco, 2014). This

limitation could be overcome in online discussion forums, where the spontaneity typical of oral communication pervades written formats.

This article presents a corpus-based study of the medical terminology used in an online forum about cancer. Within this context, three specific analyses are carried out in this study to respectively answer the following research questions:

- 1. Which medical terms are typical of the cancer forum studied?
- 2. What specialization features do such medical terms have? and
- 3. What is their semantic nature?

#### 2. Methods

A corpus<sup>2</sup> of more than 60 million words was compiled from two online forums: one about cancer and another one about general topics. The cancer forum subcorpus contains posts from the web "The Cancer Forums" (www.cancerforums.net), and has a total of 31,545,923 words. The generic forum subcorpus contains posts from several sections (e.g. news, music, sports, etc.) from the web "Voat" (www.voat.co), and has a total of 29,383,459 words. Both forums were selected following a search in Google that was guided by the aim of optimizing corpus representativeness in terms of number of users registered, active topics, spam control and moderation. No general guidelines to address ethical issues concerning social media usage in forums are available currently (Denecke, Bamidis, Bond, Gabarron, Househ, Lau & Mayer, 2015). However, the content of the forums was publicly accessible and users' privacy was preserved throughout the whole study.

The compilation process involved three steps. Firstly, the content was massdownloaded using an open-source software called Scrapy (available at https://scrapy.org/). Secondly, the content was refined, excluding unwanted elements (e.g. signatures, emoticons, redundant posts). Thirdly, the content was divided into files of appropriate format (plain text) and size (20 MB) to facilitate its processing using WordSmith tools® (Scott, 2012). This lexical analysis software was preferred over other similar tools (e.g. term extractors such as TermoStat or BioTex) because our purpose was to analyse both technical and non-technical words and because WordSmith tools® has been used in similar settings (examples provided below).

To the best of our knowledge, this is one of the largest corpora compiled to research online discussion forums about cancer. Given the massive amount of data and the absence of user-type labels (e.g. patient, caregiver, health care professional, no classification according to the type of user was carried out. However, a general overview of the cancer forum posts makes it feasible to assume that the majority of posts were sent by patients and caregivers.

The procedure for the retrieval and classification of the most representative terms in the cancer forum relied on a combination of automatic techniques and manual analysis. The whole process comprised three consecutive steps (Figure 1):

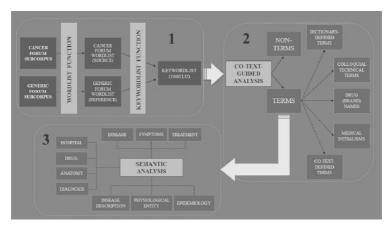


Figure 1. Flow diagram of the three-step analysis carried out. (1) Retrieval of a keyword list. (2) Co-text-quided analysis. (3) Semantic analysis.

1. Keywords contrastive analysis. A contrastive analysis of keywords was applied using WordSmith tools® version 6 (Scott, 2012). This programme offers three basic functions. Firstly, it allows us to obtain wordlists from a given corpus where words are sorted by frequency. Secondly, it is possible to generate keyword lists by contrasting two wordlists; keywords represent outstandingly frequent words from a source wordlist, as compared to a reference wordlist<sup>1</sup>. Thirdly, the programme offers an option to analyse words in their context by means of concordances.

This software has been already used to analyse patients' terminology in different settings (Seale, Boden, Williams, Lowe, & Steinberg, 2007), including health care (Adolphs, Brown, Carter, Crawford & Sahota, 2004) and, specifically, the domain of cancer (Seale et al., 2006; Taylor, Thorne, &

Oliffe, 2015). A wordlist from each subcorpus was obtained, and a keyword list of 2569 words was automatically generated using the wordlist from the cancer forum as source wordlist, and the wordlist from the generic forum as reference wordlist. For efficiency reasons, only the 1000 words with the highest keyness value from the keyword list were considered for the analysis. A rough examination of the keyword list showed several terms belonging in the field of Medicine, warranting a more detailed analysis as follows.

- 2. Co-text-guided analysis. In a recent study (Fage-Butler & Nisbeth Jensen, 2016), Fage-Butler and Nisbeth-Jensen explored the use of medical terms in an online forum through a novel analysis that is worth replicating. To explore the specialization nature of the medical terms found in our keyword list, we classified them following the categories proposed by Fage-Butler and Jensen's approach (henceforth referred to as "co-text-guided analysis") with minor modifications: dictionary-defined medical terms, cotext-defined medical terms, medical initialisms, drug brand names, and colloquial technical terms. The remaining words were considered as "non-(medical) terms". The classification of words was aided by the use of concordances in order to take into account their co-text. The limit in the number of n-grams analysed was set to trigrams by default. The criteria chosen for each category were the following:
  - Dictionary-defined medical terms: Terms defined in the Stedman's Medical Dictionary (SMD) online. The choice of this medical dictionary was made on the basis of the large amount of medical terms included (above 100,000), its online accessibility, and its prior use in the study on which the co-text-guided analysis is based. Examples of these terms are abdomen, dysplasia and sphincter.
  - *Co-text-defined medical terms*: Terms that were not defined in the SMD, but with a specialized meaning acquired in context as shown in the analysis of concordances, e.g. caregiver, surgical removal, undetectable PSA.
  - Medical initialisms: Terms described in medical abbreviation lexicons or explained in the surrounding co-text, such as BCC (Basal Cell Carcinoma), NSCLC (Non-Squamous Cell Lung Cancer) or RO (Radiation Oncologist).
  - Drug (brand) names: Terms referring to either drug active ingredients, drug types or drug brand names, such as Adriamycin, Erlotinib or Valium®.

- Colloquial technical terms: Terms shortened that are not defined in usual medical resources, such as Derm (Dermatologist), Neuro (Neurologist), or Dx (Diagnosis).
- 3. Semantic analysis. To characterize some semantic aspects of the medical terms from the keyword list, each term was classified by the two authors independently in one out of ten medical domains. These were chosen on the basis of similar classifications that have been carried out elsewhere (i.e. MeSH®, OncoTerm®, SNOMED CT) (Faber, 2002; Kostick, 2012). The choice of domains followed a review of the keyword list in order to select proper categories, avoiding excessive specificity. Cohen's kappa test was run to assess the agreement between the two authors. Full agreement was achieved by consulting an independent medical expert that decided on a final category in case of discrepancy. The domains chosen are described in Table 1.

Catagory	Description	Analysis
Category	•	
Diagnosis	Medical procedures,	Biopsy, MRI, barium
	substances and parameters	enema, bloodwork, blood
Anatomy	related to diagnosis	pressure Artery, gall bladder,
Anatomy	Terms related to parts and constitutive elements of the	endometrial,
	body	neurovascular bundle, pineal gland
Hospital	Places, processes and	Hospital, GP (General
	agents related to physician-	practitioner), patient,
	patient interactions	Cancer centre
Treatment	Therapeutic procedures or	Androgen deprivation
	instruments, excluding	therapy, chemotherapy,
Cumantama	drugs	Whipple's procedure
Symptoms	Signs and symptoms, including treatment side	Anxiety, incontinence, jaundice, seizure, suffering
	effects	jaundice, seizure, sunenng
Disease	Names of diseases and	Astrocytoma, cancer,
	syndromes	leukemia, stroke, small cell lung cancer
Physiological entity	Physiological processes	Apoptosis, motor function,
	and substances	testosterone, urine
Disease description	Descriptions of the nature	Biology [of the tumor],
	and behaviour of diseases	chemoresponse, relapse,
Entitematetem	Towns and the	primary tumor
Epidemiology	Terms used in Epidemiology and clinical	Nadir, statistics, prevention, prognosis,
	research	follow-up, [clinical] trials
Drugs	Drug brand names, active	Aprepitant, Bimix,
2.490	ingredients, metabolites,	Gemcitabine,
	chemotherapy regimens	Cannabinoid, CHOP
	* * *	

Table 1. Domains chosen for the semantic analysis.

#### 3. Results

Figure 2 summarizes the results of each step of the analysis. All the words analysed, including both the co-text-guided and the semantic analyses, can be consulted in the Appendices.

#### E-PATIENTS IN ONCOLOGY: A CORPUS-BASED CHARACTERIZATION OF MEDICAL TERMINOLOGY IN AN ONLINE CANCER FORUM

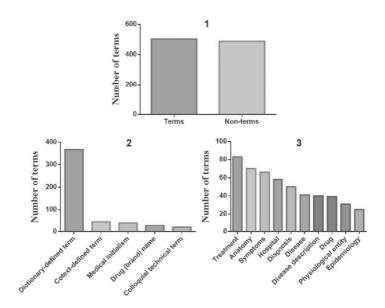


Figure 2. Global results. Distribution of (1) terms and non-terms from the keyword list; (2) categories in the cotext-guided analysis; (3) categories in the semantic analysis.

## 3.1. Co-text-guided analysis

The co-text-guided analysis resulted in a total of 503 medical terms (50.3%), most of which were dictionary-defined terms (367 terms). This group was followed far behind by the rest of categories, which presented a homogeneous distribution, including 46 co-text-defined terms, 43 medical initialisms, 29 drug (brand) names and 18 colloquial technical terms. The results are summarized in Figure 3.

#### ANTONIO JESÚS LÁINEZ RAMOS-BOSSINI & MARIBEL TERCEDOR SÁNCHEZ




Figure 3. Distribution of categories and examples from the co-text-guided analysis (rounded percentages).

#### 3.2. Semantic analysis

Cohen's Kappa test resulted in  $\kappa = 0.859$  (95% CI, 0.826 to 0.891), indicating almost perfect agreement between raters (Hallgren, 2012). As shown in figure 4, the results show that the categories with a higher number of terms in the semantic analysis are TREATMENT (82 terms), ANATOMY (70 terms), SYMPTOMS (66 terms) and HOSPITAL (57 terms), whilst the categories with a lower number of terms are PHYSIOLOGICAL ENTITY (31 terms) and EPIDEMIOLOGY (25 terms).

#### DIAGNOSIS **DRUGS** DISEASE DESCRIPTION HOSPITAL TAXOL NEGATIVE [N. BIOPSY] SECONDARY [S. CANCER] XTANDI REVEALED [MEDICAL EXAM R.] SPREAD [S. CANCER] ONCOLOGISTS CODEINE ULTRASENSITIVE [U. PSA TEST] DIFFERENTIATED [D. TUMOR] PRESCRIBE TARCEVA DIAGNOSED RESPONSIVE [R. TO TREATMENT] DOCTOR'S STEROIDS NEG [NEGATIVE] REACTIVE [R. LYMPH NODES] MEDICAL CAPECITABINE NEEDLE [N. BIOPSY] TERMINAL [T. CANCER] DOCS [DOCTORS] CT COMPUTARIZED ZYTIGA ACTIVITY [METABOLIC A.] ONCOLOGY TOMOGRAPHY] ALIMTA CURABLE PATHOLOGISTS ΝΕΧΔΥΔΕ SAMPLE MALIGNANT CARDIOLOGIST BEVACIZUMAB TEST [MEDICAL T.] CANCEROUS PHYSIOLOGICAL ANATOMY ENTITY ER [ESTROGEN URINE RECEPTOR1 IMMUNE HING LIRINATING NERVOUS [CENTRAL N. 14% URINATE ► SYSTEM1 HEMOGLOBIN BONE **APOPTOSIS** ENDOTHELIAL **PLATELETS** 8% 16% **ENDOMETRIUM** HEALTH BLOOD MOOD LUNGS SLEEP ARDOMINAL **EPIDEMIOLOGY** DISEASE **SYMPTOMS** TREATMENT **PROGNOSIS** PANCREATITIS ITCHY CHEMOTHERAPY PREVENTATIVE [P. MEASURE] NAUSEA MOHS [M. SURGERY] TUMORS BIOCHEMICAL [B.RECURRENCE] CANCER RELIEF PROTON [P. BEAM RADIATION] STUDIES [CLINICAL S.] INFECTION CONSTIPATION **NOMOGRAMS** MALIGNANCIES ITCH IMPI ANTED REMISSION CONDITION IRRITATED **IMMUNOTHERAPY** RESEARCHING TUMOUR BRUISING COMPLEMENTARY [C. MEDICINE] STATISTICS [PROGNOSTIC S.] ALLERGIES NODULE ORAL [O. CHEMOTHERAPY] RISK [R. FACTOR] **LEUKEMIA** PAINFUI PLAN [TREATMENT P.] TRIAL [CLINICAL T.] COLDS AGONY ALTERNATIVE [A. TREATMENT]

#### E-PATIENTS IN ONCOLOGY: A CORPUS-BASED CHARACTERIZATION OF MEDICAL TERMINOLOGY IN AN ONLINE CANCER FORUM

Figure 4. Distribution of categories and examples of the semantic analysis (most frequent multi-word term between brackets, rounded percentages).

#### 4. Discussion

In this article we have presented a corpus-based study aimed to analyse several terminological features of the most salient medical terms of an online cancer forum. To do so, a contrastive analysis of keywords has been carried out to select the most outstanding words from a cancer forum. By applying two subsequent qualitative analyses, we have explored the specialization and semantic features of several medical terms. Given the intrinsic difference between the analyses carried out, they will be discussed separately.

#### Keywords contrastive analysis

Keywords contrastive analysis allows us to easily spot words that are typical of a given milieu throughout millions of words, which is a useful way to characterize a genre (Scott, 2010b). In fact, our keyword list revealed very specific lexical units of the forum, as revealed by the illustrative case of some usernames – which obviously did not appear in the reference corpus. Despite the revealing results obtained, the validity of keywords analysis may be undermined without co-text analysis, which is particularly relevant in a cancer setting (Taylor et al., 2015). In this regard, the addition of a co-text-guided analysis lessens the restraints of examining words in isolation from their cotext, improving term detection. In sum, operationalizing term detection with keywords contrastive analysis is efficient to explore terminological patterns, but the sole consideration of word frequencies constitutes a limitation that needs to be complemented with qualitative analyses.

#### Co-text guided analysis

The co-text-guided analysis resulted in a large number of medical terms in the keyword list, which suggests that e-patients use medical jargon frequently in the cancer forum studied. In fact, the large amount of dictionary-defined terms detected may be seen as an evidence of high-health literacy as, according to Nation (2001) (cited in (Fage-Butler & Nisbeth Jensen, 2016)), as such terms are considered "the most technical kind of words". This interpretation seems unquestionable in the case of terms such as adenocarcinoma, dysplasia or neuropathy. However, it must be noted that (relative) frequency of use does not necessarily correlate with familiarity or with specialized knowledge (Alarcón-Navío et al., 2016). Besides, considering dictionary-defined medical terms as "the most technical kind of words" solely on the ground that they are defined in a medical dictionary seems controversial as many words included in a medical dictionary do not present specialized connotations when used in general communication. On the whole, although not all dictionary-defined medical terms found in our corpus are invariably used in a medical sense, our findings are consistent with the hypothesis that cancer forum e-patients are familiar with and repeatedly use medical terms, corroborating the findings of Fage-Butler and Nisbeth Jensen on a thyroid forum (Fage-Butler & Nisbeth Jensen, 2016).

Co-text-defined terms constitute the second most frequent category of the analysis, although far behind dictionary-defined terms. This result reveals that epatients give a specialized meaning to everyday words and emphasizes the importance of co-text analysis to improve term detection. However, the subjectivity involved in this category is patent as not all researchers would consider lexical units like complementary medicine, caregiver or dietary supplements as medical terms. The examination of concordances showed that the terms included in this category were consistently used within a medical context, implying field-specificity and, thus, at least some degree of specialized knowledge. The problem lies in the fact that, apparently, there is no obvious connection between co-text-defined terms and their degree of specialization. Nonetheless, a closer look at the definition of co-text-defined terms as "terms which overlap expert and general language" (Fage-Butler & Nisbeth Jensen, 2016) reveals a clear resemblance with the notion of subtechnical term stated by Baker: "items which are neither highly technical and specific to a certain field of knowledge nor obviously general" (Baker, 1988).

The similarity between the previous definitions is explained by the existence of two complementary approaches of term specialization. The former aims to directly measure the "degree of specialization" of terms, and it has been traditionally carried out through specific analyses that usually sort terms along a "quantitative" continuum of specialization (e.g. technical, semitechnical and non-technical (Chung & Nation, 2003)). The latter, pioneered by Fage-Butler and Nisbeth Jensen's model, privileges other qualitative parameters (e.g. grammar, semantics or lexicography), but it is based on the assumption that terms are actually (highly) specialized, which is not necessarily true for categories such as dictionary-defined or co-text-guided terms. Ideally, both approaches should be carried out together to minimize subjectivity, but even very quantitative perspectives of term specialization lack consensus among researchers (Marín Pérez, 2016). The fact that epatients use co-text-defined terms frequently adds evidence on their presumable acquaintance with terminological knowledge, but the degree of specialization entailed by these terms should be clarified in future studies.

The number of medical initialisms found in the keyword list has significant implications provided that initialisms constitute a form of metonymy, a "process in which a vehicle provides access to a target" (Kövecses & Radden, 1998), that serves as a shortcut to their referents (i.e. specialized medical concepts). As the tendency to shorten multi-word terms increases when the speakers use them often, the connection between frequency of use, familiarity and specialized knowledge becomes neat, explaining why medical experts make use of acronyms and abbreviations frequently

(Betancourt, Treto & Fernández, 2013). In our keyword list, we have found more than 40 acronyms that clearly have a specialized nature (e.g. BCC /Basal Cell Carcinoma], EBRT [External Beam Radiation Therapy]), which can be regarded as a proof of familiarity with medical jargon, especially considering that many of them correspond to chemotherapy regimens (e.g. CHOP, FOLFIRINOX). Nevertheless, it is important to highlight that acronyms are especially frequent in English (Plag, 2003), and therefore the high prevalence of this type of terms should not be assumed in forums in other languages.

Drug (brand) names have been considered as specific-in-nature in previous studies exploring medical terminology (Fage-Butler & Nisbeth Jensen, 2016; Koch-Weser, Rudd, & Dejong, 2010), which would justify an association between their frequency of use and terminological familiarity. In line with this premise, the amount of drug names found in the keyword list can be interpreted as a proof of familiarity with the field of oncology given that many of them correspond to chemotherapy agents, similarly to the case of initialisms. Besides, we found several pairings of drug brand name-active ingredient (e.g. Xeloda®-Capecitabine, Tarceva®-Erlotinib, Avastin®-Bevacizumab), which reinforces the notion of familiarity with cancer medical terms, as even medical experts may not be familiar with brand names that are very specific to the oncology domain. We suggest it would be useful to further explore the terminological role of such pairings as indicators of familiarity.

Colloquial technical terms constitute the least frequent category of the co-textguided analysis. According to Fage-Butler & Nisbeth Jensen (Fage-Butler & Nisbeth Jensen, 2016), these terms represent "not only familiarity with colloquial medical language but also the assumption of shared knowledge". Interestingly, many terms included in this group refer to medical staff (e.g. doc, onc, endo). This may be explained by close links and familiarity with health care professionals on the ground that they are humans rather than abstract entities. As with the previous categories, colloquial technical terms show significant specialization cues that contribute to gain insight into cancer epatients' health literacy, in line with Fage-Butler and Nisbeth-Jensen's findings on a thyroid forum.

The co-text-guided analysis presents some limitations. The main practical drawback in terms of efficiency is the need for co-text consultation, which is compensated with a keywords contrastive analysis that facilitates the selection of medical terms. Another handicap concerns the inaccuracy when

measuring the degree of specialization of medical terms, which could be managed with complementary analyses in future studies. As concluding remarks, this analysis, which basically reproduces the approach pioneered by Fage-Butler and Jensen, proved its usefulness to depict essential information concerning the specialized nature of medical terms used in a cancer forum.

#### Semantic analysis

The category TREATMENT accounts for the highest number of terms within this analysis. A qualitative overview of forum posts showed that patients are likely to express their doubts about treatment issues. In most cases, they ask other patients, who feedback their posts providing information and emotional support. Consequently, e-patients acquire knowledge in a context of power balance between peers, as opposed to the context of power asymmetry between physicians and patients. This way, promoting patient-patient online communication may serve researchers as a potential resource to improve shared decision making (Joseph-Williams, Elwyn, & Edwards, 2014). Besides, several medical terms included in this group show a high degree of technicality (e.g. hysterectomy, immunotherapy, resection), which may be explained by patients' familiarity with this field. In fact, we have found many examples in the forum indicating that patients are acquainted with very specialized terms related to therapy (e.g. "Sounds like the next step is cyberknife", "I had 3 rounds of CHOP chemo"). On the whole, these outcomes have significant implications because few works have aimed to study cancer patients' worries regarding treatment (Martin, Fouad, Oster, Schrag, Urmie & Sanders, 2014).

The salient amount of terms related to the field of ANATOMY is another remarkable finding. Several studies have found conceptual and terminological knowledge deficits in different medical domains for a long time (Boyle, 1970). More recent studies reaffirmed such lack of knowledge, both in the general public (Chapman, Abraham, Jenkins, & Fallowfield, 2003; Pieterse, Jager, Smets, & Henselmans, 2012) and in patients (Weinman, Yusuf, Berks, Rayner, & Petrie, 2009). Conversely, our findings suggest that patients' knowledge of anatomical terms might be greater than expected, which is consistent with other studies (Seale et al., 2006; Tercedor Sánchez & Láinez Ramos-Bossini, 2017). However, it must be pointed out that several anatomical terms found in our analysis may be considered to have a low or medium degree of specialization (e.g. chest, heart, liver), with remarkable exceptions, such as endometrial, peritoneal or thoracic. The latter

usually appear in the context of sharing the results of imaging exams (e.g. CT scan reports), suggesting a close link between specialized anatomical terms and the domain of Diagnosis, and also that forum users learn directly from specialized medical reports. In conclusion, we propose to further explore the hypothesis that cancer forum users possess at least moderate anatomical knowledge.

Regarding the category SYMPTOMS, it is not surprising to find a high number of terms given the impact of cancer and its treatment on patients' lives. Beyond the physical signs (e.g. bleeding, cough, spasm), experiencing cancer as a life-threatening condition may cause permanent psychological distress. In fact, it has been associated with mental health problems such as anxiety and depression (Benioudakis et al., 2016). In this regard, it is not surprising to find medical terms related to emotions in this category, whether referring to psychological entities connected with emotion (e.g. anxiety, depressed, stress), or as symptoms that are typically affected by the emotional status (e.g. tired, appetite, discomfort). This finding is consistent with the richness of emotion expressions found in other studies on cancer patients (Lanceley & Clark, 2013), and in e-patients in online forums (Tercedor Sánchez & Láinez Ramos-Bossini, 2017).

Finally, HOSPITAL could be to some extent regarded as a miscellaneous category, as it includes two subcategories that could be considered independent: agents implied in doctor-patient relationships (e.g. GP, oncologist, patient), and places where doctors and patients interact (hospital, clinic, cancer centre). Interestingly, the former group accounts for many generic terms alluding to physicians (e.g. docs, doctors, MD), as well as terms referring to specialists (e.g. oncs, pulmonologist, urologist), reflecting the large amount of health professionals and specialists that are involved in the care of cancer patients (Brar, Hong, & Wright, 2014). As discussed previously, the presence of colloquialized terms referring to medical staff -revealing a high degree of familiarity- is consistent with the high frequency of these terms.

The semantic analysis presents a drawback in terms of consistency, which is caused by the dynamicity of conceptual activation, that is, the same term may elicit different semantic features of a concept depending on co-textual and cognitive factors (Rogers, 2004; Tercedor, 2011). This variability calls for subjective assessment, which may give rise to discrepancies between researchers. This problem was tackled by the examination of concordances to take co-textual factors into account, together with an inter-rater reliability

test (i.e. Cohen's kappa test) to secure a high degree of consistency. However, the high value obtained for this coefficient might be biased to a certain degree since both researchers were familiarised with the criteria used for term classification and this and similar corpora (Tercedor Sánchez & Láinez Ramos-Bossini, 2017, 2019 and 2020). In all, the semantic information provided by this approach is of undeniable help to gain insight into patients' use of medical terminology.

#### Other limitations of the study

Apart from the limitations of each approach, it should be noted that this study was carried out by non-native English speakers, which could bias the classification of some terms. Besides, despite the familiarity of the authors with the medical field, none of them were specialists in Oncology. Also, the hypothesis that most forum users were patients and caregivers was based on a qualitative overview of the forum, but absence of quantitative data supporting this supposition (e.g. use of user-type labels) limits the extent of the assumptions made regarding the terminological usage of patients. Finally, the experimentation on a single cancer forum could lead to a lack of representativeness, despite the effort made during the selection phase of the study. Similarly, the use of one single dictionary, despite being one of the largest sources of information in the medical field, constitutes a limitation. In sum, in future studies more lexicographic resources as well as other online settings and social media shall be explored to complement the results of the present study, including different medical specialties as well.

## 5. Conclusions

Important aspects of our research questions have been elucidated. The use of medical terms is representative of the communication that takes place in the cancer forum studied, as evidenced by the fact that more than half of the keyword lists obtained are medical terms. Most of them are defined in a medical dictionary, whilst co-text-defined terms, medical initialisms, drug brand names and colloquial technical medical terms show a similar distribution, revealing interesting specialization facts. The semantic analysis showed a higher number of medical terms within the domains ANATOMY, TREATMENT, SYMPTOMS and HOSPITAL, which may indicate that epatients are familiar with and concerned about topics related to these fields.

Our findings have significant implications to understanding and delimiting the model of e-patient in a cancer setting, although other social media and medical specialties shall be explored to complement the results of the present study.

The characterization of medical terms used in online forums provides relevant information about e-patients' health literacy. In line with previous studies, our results are consistent with the hypothesis that e-patients are familiar with medical terms in the domain of cancer, indicating potential high health literacy. Given its efficiency and comprehensiveness, the methodology followed might be applied in future research in this area as it allows to (1) easily spot medical terms typical of a target corpus; (2) describe their specialization features; and (3) classify them according to different medical domains adapted to particular settings.

Altogether, this study sheds light on specialization and conceptual features of the most representative medical terms used in online cancer forums, and optimizes a method that could be easily replicated in similar studies.

# Acknowledgements

We thank David Jiménez Sequero for his assistance to download and filter the messages analysed in the study.

> Article history: Received 29 August 2018 Received in revised form 18 January 2019 Accepted 21 April 2020

# References

Adolphs, S., B. Brown, R. Carter, P. Crawford & O. Sahota (2004). "Applying corpus linguistics in a health care context". Journal of Applied Linguistics 1(1): 9-28.

Alarcón-Navío, E., C.I. López-Rodríguez & M. Tercedor-Sánchez (2016). "Variation dénominative et familiarité en tant que source d'incertitude en traduction médicale". Meta: Journal Des Traducteurs 61(1): 117-144.

Andersen, G. (2010). "How to use Corpus Linguistics in Sociolinguistics" in A. O'Keeffe & M.

McCarthy (eds.), The Routledge Handbook of Corpus Linguistics, 547-562. London/New York: Routledge.

Baker, M. (1988). "Sub-technical vocabulary and the ESP teacher: An analysis of some rhetorical items in medical journal articles". Reading in a Foreign Language 4(2): 91-105.

Benioudakis, E.S., S. Kountzaki, K. Batzou, K. Markogiannaki, T. Seliniotaki, E. Darakis, M. Saridaki, A. Vergoti & J. N. Nestoros (2016). "Can neurofeedback decrease anxiety and fear in

- cancer patients? A case study". Postępy Psychiatrii I Neurologii 25(1): 59-65.
- Betancourt, B., L. Treto & A.V. Fernández (2013). "Translation of acronyms and initialisms in medical texts on cardiology". CorSalud 5(1): 93-100.
- Boyle, C. (1970). "Differences between patients' and doctors' interpretation of some common medical terms". BMJ 1: 286-289.
- Brar, S.S., N.L. Hong. & F. C. Wright (2014). "Multidisciplinary cancer care: Does it improve outcomes?" Journal of Surgical Oncology 110(5): 494-499.
- Chapman, K., C. Abraham., V. Jenkins, V. & L. Fallowfield (2003). "Lay understanding of terms used in cancer consultations". Psycho-Oncology 12(6): 557-566.
- Chung, T. M. & P. Nation (2003). "Technical vocabulary in specialised texts". Reading in a Foreign Language 15(2): 103-116.
- Davis, T.C., M.A. Crouch, S.W. Long, R.H. Jackson, P. Bates, R.B. George & L.E. Bairnsfather (1991). "Rapid assessment of literacy levels of adult primary care patients". Family Medicine 23(6): 433-435.
- Denecke, K., P. Bamidis, C. Bond, E. Gabarron, M. Househ, A.Y.S. Lau & M.A. Mayer (2015). "Ethical issues of social media usage in healthcare". IMIA Yearbook of Medical Informatics 10(1): 137-147.
- Faber, P. (2002). "Oncoterm: sistema bilingüe de información y recursos oncológicos" in M. A. Alcina Caudet & S. Gamero Pérez (eds.), La traducción científico-técnica y la terminología en la sociedad de la información, 177-188. Castellón: Universitat Jaume I.
- Fage-Butler, A. M. & M. Nisbeth Jensen (2016). "Medical terminology in online patient-patient communication: Evidence of high health literacy?" Health Expectations 19(3): 643-653.
- Ferguson, T. (2007). "E-patients: How they can help us heal healthcare". URL: https:/ /participatorymedicine.org/e-Patient White Paper \_with\_Afterword.pdf [15/05/2020]
- Forman, D., F. Bray, D.H. Brewster, C. Gombe Mbalawa, B. Kohler, M. Piñeros, E. Steliarova-Foucher, R. Swaminathan & J. Ferlay (2014). Cancer Incidence in Five Continents, vol. X. IARC Scientific Publication. Lyon: International Agency for Research on Cancer.
- Hallgren, K.A. (2012). "Computing inter-rater reliability for observational data: An overview and tutorial". Tutor Quant Methods Psychol 8(1): 23-34.

- Harvey, K. J., B. Brown, P. Crawford, A. Macfarlane, & A. McPherson (2007). ""Am I normal?" Teenagers, sexual health and the internet". Social Science and Medicine 65(4): 771-781.
- Joseph-Williams, N., G. Elwyn, & A. Edwards (2014). "Knowledge is not power for patients: A systematic review and thematic synthesis of patient-reported barriers and facilitators to shared decision making". Patient Education and Counseling 94(3): 291-309.
- Kim, H. & B. Xie (2017). "Health literacy in the eHealth era: A systematic review of the literature". Patient Education and Counseling 100(6): 1073-1082.
- Koch-Weser, S., R.E. Rudd & W. Dejong. (2010). "Quantifying word use to study health literacy in doctor-patient communication". J Health Commun 15(6): 590-602.
- Kostick, K.M. (2012). "SNOMED CT integral part of quality EHR documentation". Journal of AHIMA 83(10): 72-75.
- Kövecses, Z. & G. Radden. (1998). "Metonymy: Developing a cognitive linguistic view. Cognitive Linguistics 9(1): 37-77.
- Lancelev, A. & J. M. L. Clark (2013), "Cancer in other words? The role of metaphor in emotion disclosure in cancer patients". British Journal of Psychotherapy 29(2): 182-201.
- LeBlanc, T.W., A. Hesson, A. Williams, C. Feudtner, M. Holmes-Rovner, L.D. Williamson & P.A. Ubel (2014). "Patient understanding of medical jargon: A survey study of U.S. medical students". Patient Education and Counseling 95(2): 238-242.
- Marín Pérez, M. J. (2016), "Measuring the degree of specialisation of sub-technical legal terms corpus comparison. A domainthrough independent method". Terminology 22(1): 80-102.
- Martin, M.Y., M.N. Fouad, R.A. Oster, D. Schrag, J. Urmie & S. Sanders (2014). "What do cancer patients worry about when making decisions about treatment? Variation across racial / ethnic groups". Supportive Care in Cancer 22: 233-244.
- Mccray, A.T., R.F. Loane, A.C. Browne & A.K. Bangalore (1999). "Terminology issues in user access to web-based medical information". Proceedings of the AMIA Symposium, 107-111.
- Miller, K.D., R.L. Siegel, C.C: Lin, A.B. Mariotto, J.L. Kramer, J.H. Rowland, K.D. Stein, R. Alteri & A. Jemal (2016). "Cancer treatment and survivorship statistics, 2016". CA: A Cancer Journal for Clinicians 66(4): 271-289.

Naslund, J.A., K.A. Aschbrenner, L.A. Marsch & S.J. Bartels (2016). "The future of mental health care: Peer-to-peer support and social media". Epidemiology and Psychiatric Sciences 25(2): 113-122.

Pieterse, A.H., N.A. Jager, E.M.A. Smets & I. Henselmans (2012). "Lay understanding of common medical terminology in oncology". Pyscho-Oncology 22(5): 1186-1191.

Plag. I. (2003). Word-formation in English. Cambridge: Cambridge University Press.

Rogers, M. (2004). "Multidimensionality in concept systems: A bilingual textual perspective". Terminology 10(2): 215-240.

Scott, M. (2010). "How key words are calculated".

http://www.lexicallv.net/downloads/version5/HTML /?keywords\_calculate\_info.htm [15/05/2020]

Scott, M. (2010), "What is KevWords and what's it for?" URL: http://www.lexicallv.net/downloads/ version5/HTML/?keyness definition.htm [15/05/ 2020]

Scott, M. (2012). Lexical Analysis Software WordSmith Tools version 6.

Seale, C., S. Boden, S. Williams, P. Lowe & D. Steinberg (2007). "Media constructions of sleep and sleep disorders: A study of UK national newspapers". Social Science & Medicine 65(3): 418-430.

Seale, C., J. Charteris-Black, A. MacFarlane & A. McPherson (2010). "Interviews and internet forums: A comparison of two sources of qualitative data". Qualitative Health Research 20(5): 595-606.

Seale, C., S. Ziebland & J. Charteris-Black (2006). "Gender, cancer experience and internet use: A comparative keyword analysis of interviews and online cancer support groups". Social Science & Medicine 62: 2577-2590.

Smith, C.A., P.Z. Stavri and W.W. Chapman (2002). "In their own words? A terminological analysis of e-mail to a cancer information service" in Proceedings of the AMIA Symposium, 697-701. San Antonio, TX, USA,

Taylor, K., S. Thorne & J.L. Oliffe (2015). "It's a sentence, not a word". Qualitative Health Research 25(1): 110-121.

Tercedor Sánchez, M. (2011). "The cognitive dynamics of terminological variation". Terminology 17(2): 181-197.

Tercedor Sánchez, M., C.I. Rodríguez López & J.A. Prieto Velasco (2014). "También los pacientes hacen terminología: Retos del proyecto VariMed". Panace@ 15(39): 95-102.

Tercedor Sánchez, M. & A.J. Láinez Ramos-Bossini (2017). "La comunicación en línea en el ámbito de la psiquiatría: caracterización terminológica de los foros de pacientes". Panace@ 18(45): 30-41.

Tercedor Sánchez, M. and A.J. Láinez Ramos-Bossini. (2019). "El español, lengua de comunicación médica: léxico especializado en los textos de pacientes" in M.L. Perassi & M. Tapia Kwiecien (eds.), Palabras como puentes: estudios lexicológicos, lexicográficos y terminológicos desde el Cono Sur, 127-148. Córdoba, Argentina: Buena Vista.

Tercedor Sánchez, M. and A.J. Láinez Ramos-Bossini. (2020). "Resemblance metaphors and embodiment as iconic markers in medical understanding and communication by nonexperts" in P. Perniss, O. Fischer & C. Ljungberg (eds.), Operationalizing Iconocity, 266-289. Amsterdam: John Benjamins.

Tour, S.K., K.S. Thomas, D.M. Walker, P. Leighton, A.S.W. Yong & J.M. Batchelor (2014). "Survey and online discussion groups to develop a patientrated outcome measure on acceptability of treatment response in vitiligo". BMC Dermatology 14: 10.

Tse, T. and D. Soergel. (2003). "Exploring medical expressions used by consumers and the media: An emerging view of consumer health vocabularies". AMIA Annual Symposium Proceedings: 674-678.

Weinman, J., G. Yusuf, R. Berks, S. Rayner & K. J. Petrie (2009). "How accurate is patients' anatomical knowledge: A cross-sectional, questionnaire study of six patient groups and a general public sample". BMC Family Practice 10(1): 43.

WHO (2018). Cancer fact sheet. URL: http://www.who.int/mediacentre/factsheets/fs297/e n/ [15/05/2020]

Antonio Jesús Láinez Ramos-Bossini holds a degree in Translation and Interpreting (English) and a degree in Medicine from the University of Granada (UGR). He is a radiologist trainee at the Hospital Universitario Virgen de las Nieves (Granada, Spain), and collaborates with the Faculty of Translation and Interpreting of the UGR.

Maribel Tercedor Sánchez is full professor in Translation at the Faculty of Translation and Interpreting of the University of Granada, where she teaches multimedia and scientific and technical translation. Her main research interests are in the fields of lexical and cognitive aspects of scientific translation, terminology and accessibility in translation with the Faculty of Translation and Interpreting of the UGR.

#### **NOTES**

# **Appendices**

Appendix A: List of the 1000 lexical units analysed.

ABDOMEN	DOCS	MALIGNANT	SCC
ABDOMINAL	DOCTOR	MANY	SCHEDULED
ABLE	DOCTORS	MARCH	SECOND
ABNORMAL	DOCTOR'S	MARGINS	SECONDARY
ACHING	DOESNT	MARIA	SEDATED
ACS	DONE	MARK	SEIZURE
ACTIVITY	DOSE	MARROW	SENDING
ADENOCARCINOMA	DOUG	MASS	SENSITIVE
ADJUVANT	DOWNS	MAY	SENT
ADMITTED	DR	MAYO	SEPTEMBER
ADRENAL	DRAINING	MD	SESSIONS
ADRIAMYCIN	DRE	MDS	SEVERAL
ADVICE	DRENCHING	ME	SEVERE
ADVISE	DRS	MEASURING	SHARING
ADVISED	DRUG	MEDICAL	SHAWW
AFTER	DRUGS	MEDICATION	SHE
AFTERWARD	DUE	MEDICINE	SHOCK
AGAIN	DULCIMER	MEDS	SHORTLY
AGE	DULCIMERGAL	MELANOMA	SHOTS
AGGRESSIVE	DULL	MELANOMAS	SHOWED
AGGRESSIVENESS	DURING	MEMORY	SIBLINGS
AGO	DWELL	MERRY	SICK
AGONY	DX	METABOLIC	SICKNESS
ALIMTA	DYSPLASIA	METASTASIS	SIDE

<sup>1</sup> Keywords are calculated by a parameter that measures how outstanding a word is in the keyword list, called "keyness value". This parameter was calculated on the basis of a log-likelihood test applied for each word in the source and reference wordlists compared (Scott, 2010).

<sup>&</sup>lt;sup>2</sup> The term "corpus" is used here to refer to the whole content analysed in the study, but it must be noted that each online forum was treated independently throughout all analytical procedures. For consistency purposes, we refer to the whole content from each forum as "cancer/generic forum subcorpus", but they could be considered as independent corpus as well.

ALL ALLERGIES	EACH EARLY	METASTASIZE METASTASIZED	SIG SIGNATURE
ALOE	EASE	METASTATIC	SIGNS
ALOT	EBRT	METS	SINCE
ALSO	EFFECTS	MG	SISTER
ALTERNATIVE	EGFR	MICROSCOPE	SISTER'S
ALTHO	EKG	MIKE	SITUATION
ALTHOUGH	ELES	MINE	SKIING
AM	ELEVATED	MINOR	SKING
AMANDA	ENCOURAGING	MISDIAGNOSED	SLEEP
AND	ENDO	MM	SLEEPING
ANDERSON	ENDOMETRIAL	MOHS	SLOWLY
ANEMIA	ENDOMETRIUM	MOLE	SO
ANESTHETIC	ENDOTHELIAL	MOM	SOFTENER
ANGER	ENEMA	MOM'S	SOFTENERS
ANGIOGENESIS	ENLARGED	MONDAY	SOMETIMES
ANJ	ENLARGEMENT	MONITORING	SON
ANNE	ENT	MONTH	SONS
ANNIVERSARY	ER	MONTHS	SOON
ANOTHER	ERECTILE	MOOD	SORE
ANSWERS	ERLOTINIB	MORNING	SORRY
ANTIBIOTIC	EVALUATED	MORPHINE	SPASMS
ANTIBIOTICS	EVALUATION	MOTHER	SPECIALIST
ANXIETY	EXCRUCIATING	MOVABLE	SPHINCTER
ANY	EXERCISES	MRI	SPLEEN
ANYHOW	EXPECTANCY	MUCOUS	SPOTS
ANYONE	EXPERIENCE	MUCUS	SPREAD
APEX	EXPERIENCED	MUM	SRT
APOPTOSIS	EXPERIENCES	MUTATED	STAGE
APPENDIX	EXPERIENCES	MY	STAGES
APPETITE	EXPERT	NADIR	STAGES
APPOINTMENT	EXPERTS	NAGOURNEY	STANFORD
APPOINTMENTS	EXTEND	NANCY	STAPLES
APPRECIATE	EXTENSIVE	NAPS	STARTED
APPRECIATED	EXTERNAL	NASAL	STARTING
APPROX	FACING	NAUSEA	STATISTICS
APPT	FACTOR	NAVELBINE	STAY
APRICOT	FAMILY	NECK	STAYING
APRIL	FATHER	NEEDED	STEROIDS
AREA	FATIGUE	NEEDLE	STICKY
ARM	FEB	NEG	STOMACH
ARMPIT	FEEDBACK	NEGATIVE	STOOL
ARMPITS	FEEL	NERVE	STRENGTH
ARRIVED	FEELING	NERVES	STRESS
ARTHRITIS	FEELINGS	NERVOUS	STRESSING
AS	FEELS	NEURO	STRONG
ASK	FELT	NEUROENDOCRINE	STUDIES
ASKED	FEMUR	NEUROLOGIST	SUGGESTED
ASPIRIN	FEVER	NEUROPATHY	SUGGESTION
ASSAYS	FIBROID	NEWLY	SUMMER
ATYPICAL	FIGHTING	NEWS	SUPPLEMENTS
AUGUST	FINAL	NEXAVAR	SURGEON
AVAILABLE	FIND	NEXT	SURGEONS
AVASTIN	FINE	NHS	SURGEON'S
AWAITING	FINGERS	NIGHT	SURGERIES
AWAKE	FIRST	NODE	SURGERY
AWHILE	FLUID	NODES	SURGICAL
BACK	FMLA	NODULE	SURVIVAL
BAG	FNA	NODULES	SURVIVING
BALD	FOLFIRINOX	NOMOGRAM	SWEATS
BASAL	FOLLOW	NOMOGRAMS	SWELLING

BATTLED BATTLING	FOLLOWUP FOODS	NORMAL NOTES	SWOLLEN SYMPTOMS
BCC	FOR	NOVEMBER	TABLETS
BEAM	FORTUNATE	NOW	TAKE
BED	FORUM	NSCLC	TAKING
BEEN	FORUMS	NURSE	TALK
BEFORE	FORWARD	NURSES	TARCEVA
BEGAN	FOUND	NUTRITION	TAXOL
BELOW	FRAIL	OBSTRUCTION	TAXOTERE
BENIGN	FREQUENT	OCCULT	TEAM
BEST	FRIDAY	OCTOBER	TEARS
BEVACIZUMAB	FRIEND	ONC	TELL
BILATERAL	FRIGHTENED	ONCOLOGIST	TEMODAR
BIOCHEMICAL	FUNERAL	ONCOLOGISTS	TEMPODAR
BIOPSIES BIOPSY	GAMMA GASTROENTEROLOGIST	ONCOLOGIST'S ONCOLOGY	TEMPORARY TENDER
BLADDER	GAVE	ONCS	TERMINAL
BLEED	GBM	ONSET	TERRIBLY
BLEEDING	GIVE	OPINION	TERRIFIC
BLESS	GIVEN	OPTIONS	TEST
BLESSING	GIVER	ORAL	TESTING
BLOOD	GLAD	OTHERS	TESTOSTERONE
BM'S	GLAND	OUTCOME	TESTS
BODY	GLEASON	OUTCOMES	TEWARI
BONE	GLORIA	OUTPATIENT	THANK
BOOKED	GLUCOSE	OVARIAN	THANKFUL
BOTH	GO	OXALIPLATIN	THANKS
BOUT	GOD	PA	THERAPIES
BOWEL	GONE	PACLITAXEL	THERAPY
BRAF	GOOD	PAD	THERE
BRAIN	GP	PAIN	THICKENED
BREAST	GRADE	PAINFUL	THORACIC
BREATHE	GRADUALLY	PAINS	THOUGHTS
BREATHING	GREATLY	PALLIATIVE	THREE
BROTHER	GRIEF	PALPABLE	THROAT
BROTHERS	GRIEVE	PANCAN	THROUGH
BRUCE	GROWING	PANCREAS	THROUGHOUT
BRUISING	GROWN	PANCREATIC PANCREATITIS	THRU THURSDAY
BUFFBOY BUT	GROWTH GROWTHS	PAP	TIME
CALCIFIED	GUIDANCE	PASSED	TIRED
CAME	HAD	PAST	TISSUE
CAN	HANG	PATEL	TO
CANCER	HAPPY	PATHOLOGISTS	TODAY
CANCEROUS	HARD	PATHOLOGY	TOLD
CANCERS	HAS	PATHWAY	TOLERABLE
CANNOT	HAVE	PATIENT	TOLERATING
CAPECITABINE	HAVING	PATIENTS	TOM
CAPSULES	HCC	PCA	TOMORROW
CARCINOMA	HE	PCNSL	TONIGHT
CARDIOLOGIST	HEADACHES	PCV	TOOK
CARE	HEALED	PEA	TOUCH
CAREGIVER	HEALING	PEACE	TOUGH
CAREGIVERS	HEALTH	PEE	TRANSFUSIONS
CAREGIVING	HEAR	PEGGY	TRANSPLANT
CATHETER	HEART	PELVIC	TRANSPLANTS
CALISED	HELLO	PELVIS	TREATABLE
CAUSED CELEBRATE	HELP HELPED	PERCOCET PERFORMED	TREATED TREATMENT
CELL	HELPFUL	PERIPHERAL	TREATMENTS
CELLS	HELPS	PERITONEAL	TREMENDOUSLY

CELLULAR	HEMOGLOBIN	PERMANENT	TRIAL
CENTER	HEMORRHOIDS	PET	TRIALS
CERVICAL	HER	PHARMACIST	TRIMIX
CERVIX	HERBS	PHLEGM	TRIP
CHANCE	HERE	PILLS	TROUBLE
CHECKED	HESITATE	PLAN	TRUS
CHECKUP	HI	PLATELETS	TUBE
CHEMO	HIDEE	PLEASE	TUBES
CHEMOTHERAPY	HIFU	POLYPS	TUESDAY
CHEST	HIM	PORT	TUMOR
CHOP	HIS	POSITIVE	TUMORS
CHRISTMAS	HODGKINS	POSSIBILITY	TUMOUR
CINDY	HODGKIN'S	POSSIBLE	TUMOURS
CINDY	HOLIDAYS	POSSIBLE	TWO
CLINIC	HOLISTIC		TX
		POSTERIOR	
CLINICAL	HOME	PRAY	TYPE
CLUB	HOPE	PRAYED	UCLA
CM	HOPEFULLY	PRAYERS	ULCERATION
CNS	HOPES	PRAYING	ULTRA
COASTER	HOPING	PREDNISONE	ULTRASENSITIVE
CODEINE	HORMONE	PRESCRIBE	ULTRASOUND
COLDS	HOSPICE	PRESCRIBED	UNCERTAIN
COLON	HOSPITAL	PREVENTATIVE	UNCOMMON
COLONOSCOPIES	HOSPITALS	PREVENTION	UNDERGO
COLONOSCOPY	HOURS	PRIMARY	UNDERGOING
COLPOSCOPY	HOWEVER	PRIOR	UNDERSTANDING
COMA	HUBBY	PROBLEMS	UNDETECTABLE
COMBINATION	HUGS	PROCEDURE	UNKNOWN
COMFORT	HURTS	PROGNOSIS	UNPREDICTABLE
COMFORTABLE	HUSBAND	PROGRESSION	UNSURE
COMFORTING	HUSBAND'S	PROLONGED	UNTIL
COMPASSIONATE	HYSTERECTOMY	PROMISING	UPCOMING
COMPAZINE	1	PROSTATE	UPDATE
COMPLEMENTARY	II	PROSTATECTOMY	UPDATED
COMPLICATIONS	IM	PROTON	UPSET
CONCENTRATE	IMAGING	PROVENGE	URINATE
CONCERNED	IMMEDIATE	PSA	URINATING
CONCERNING	IMMUNE	PSA'S	URINE
CONCERNS	IMMUNOTHERAPY	PUBMED	UROLOGIST
CONDITION	IMPLANTED	PULMONARY	UROLOGISTS
CONJUNCTION	IMPROVEMENT	PULMONOLOGIST	US
CONSECUTIVE	IMRT	QOL	UTI
CONSTIPATION	INCISIONS	QUESTIONS	VACATION
CONSULT	INCONCLUSIVE	QUICKLY	VALIUM
CONTAINED	INCONTINENCE	RA	VANDERBILT
CONTINUES	INDICATE	RADIATION	VARIOUS
CONVENTIONAL	INDICATION	RADIOLOGIST	VEINS
COPD	INFECTION	RADIOTHERAPY	VENT
COPE	INFLAMMATION	RAY	VERY
CORES	INFO	REACTIVE	VICKIE
COUGH	INFORMATION	REACTS	VISION
COUNTS	INFUSION	READING	VISIT
COUPLE	INJECTION	READINGS	VISITED
CRAMPS	INPUT	REASSURED	VIVO
CT	INSTITUTE	RECEIVE	VOMITING
CURABLE	INSURANCE	RECEIVED	WAITING
CURE	INTRAVENOUS	RECOMMENDATION	WALK
CURED	IRRITATED	RECOMMENDED	WALSH'S
CUTANEOUS	ITCH	RECOVERY	WARM
CYBERKNIFE	ITCHY	RECTAL	WAS
CYCLES	IV	RECTUM	WE

CYST	J	RECURRENCE	WEAKER
CYSTIC	JAN	REDUCE	WEAKNESS
CYSTS	JANUARY	REDUCED	WEDNESDAY
DAD	JEAN	REFERRAL	WEEK
DAD'S	JEN	REGAIN	WEEKS
DAUGHTER	JOURNEY	REGARDS	WELCOME
DAY	JOY	REGIMEN	WELL
DAYS	JULY	RELIEF	WENT
DEALING	JUNE	REMISSION	WHEW
DEAR	KEEP	REMOVAL	WHILST
DECEMBER	KETTERING	REMOVE	WHIPPLE
DECIDED	KIDNEY	REMOVED	WIFE
DECISION	KNOW	RENEE	WILL
DECLINED	KNOWLEDGEABLE	REOCCURANCE	WISH
DECREASED	LAB	REOCCURENCE	WISHES
DEFINATE	LAST	REPLY	WISHING
DEPENDING	LATER	REPORT	WITH
DEPRESSED	LAURI	REPORTS	WONDERFUL
DERM	LAXATIVE	RESEARCH	WONDERING
DETECTED	LBOY	RESEARCHING	WONT
DEX	LESION	RESECTION	WORRIED
DIAGNOSE	LESIONS	RESPONSES	WORRISOME
DIAGNOSED	LEUKEMIA	RESPONSIVE	WORRY
DIAGNOSIS	LEVELS	RESULTS	WORRYING
DIARRHOEA	LIFE	REVEALED	WORSENED
DID	LINDA	RFA	WORSENED
DIDEE	LIQUIDS	RIO	X
DIDNT	LIVER	RISK	XANAX
DIFFERENT	LOBE	RIT	XELODA
DIFFERENTIATED	LOSS	RITUXIN	XMAS
DIFFERENTLY	LOVED	RIZZA	XO
DIFFICULT	LOVELY	RO RO	XTANDI
DIFFICULTIES	LOW	ROBOTIC	YEAR
DIFFICULTY	LUCINDA	ROUND	YEARS
DIFFUSE	LUCK	ROUNDS	YESTERDAY
DIGESTIVE	LUMP	RT	YOU
DISCOMFORT	LUNG	SAID	YOUNGEST
DISCUSS	LUNGS	SALVAGE	YOUR
DISEASE	LUPRON	SAMPLE	YOURS
DISSECTION	LYMPH	SCAN	YRS
DISTANT	LYMPHEDEMA	SCANS	ZAP
DOC	LYMPHOMA	SCAR	ZYTIGA
DOCETAXEL	MALIGNANCIES	SCARED	#
ABDOMEN	DOCS	MALIGNANT	SCC
ABDOMINAL	DOCTOR	MANY	SCHEDULED
ABLE	DOCTORS	MARCH	SECOND
ABNORMAL	DOCTOR'S	MARGINS	SECONDARY
ACHING	DOESNT	MARIA	SEDATED
ACS	DONE	MARK	SEIZURE
ACTIVITY	DOSE	MARROW	SENDING
ADENOCARCINOMA	DOUG	MASS	SENSITIVE
ADJUVANT	DOWNS	MAY	SENT
ADMITTED	DR	MAYO	SEPTEMBER
ADRENAL	DRAINING	MD	SESSIONS
ADRIAMYCIN	DRE	MDS	SEVERAL
ADVICE	DRENCHING	ME	SEVERAL
ADVICE	DRS	MEASURING	SHARING
ADVISED	DRUG	MEDICAL	SHAWW
AFTER	DRUGS	MEDICATION	SHE
AFTERWARD	DUE	MEDICINE	SHOCK
AGAIN	DULCIMER	MEDIS	SHORTLY
AOAIN	DOLONILIN	IVILLOG	OHORILI

AGE	DULCIMERGAL	MELANOMA	SHOTS
AGGRESSIVE	DULL	MELANOMAS	SHOWED
AGGRESSIVENESS	DURING	MEMORY	SIBLINGS
AGO	DWELL	MERRY	SICK
AGONY	DX	METABOLIC	SICKNESS
ALIMTA	DYSPLASIA	METASTASIS	SIDE
ALL	EACH	METASTASIZE	SIG
ALLERGIES	EARLY	METASTASIZED	SIGNATURE
ALOE	EASE	METASTATIC	SIGNS
ALOT	EBRT	METS	SINCE
ALSO	EFFECTS	MG	SISTER
ALTERNATIVE	EGFR	MICROSCOPE	SISTER'S
ALTHOUGH	EKG	MIKE	SITUATION
ALTHOUGH AM	ELES ELEVATED	MINE MINOR	SKIING SKIN
AMANDA	ENCOURAGING	MISDIAGNOSED	SLEEP
AND	ENDO	MM	SLEEPING
ANDERSON	ENDOMETRIAL	MOHS	SLOWLY
ANEMIA	ENDOMETRIUM	MOLE	SO
ANESTHETIC	ENDOTHELIAL		SOFTENER
ANGER	ENEMA	MOM MOM'S	SOFTENERS
ANGIOGENESIS	ENLARGED	MONDAY	SOMETIMES
ANJ	ENLARGEMENT	MONITORING	SON
ANNE	ENT	MONTH	SONS
ANNIVERSARY	ER	MONTHS	SOON
ANOTHER	ERECTILE	MOOD	SORE
ANSWERS	ERLOTINIB	MORNING	SORRY
ANTIBIOTIC	EVALUATED	MORPHINE	SPASMS
ANTIBIOTICS	EVALUATION	MOTHER	SPECIALIST
ANXIETY	EXCRUCIATING	MOVABLE	SPHINCTER
ANY	EXERCISES	MRI	SPLEEN
ANYHOW	EXPECTANCY	MUCOUS	SPOTS
ANYONE APEX	EXPERIENCE	MUCUS MUM	SPREAD SRT
APOPTOSIS	EXPERIENCED EXPERIENCES	MUTATED	STAGE
APPENDIX	EXPERIENCING	MY	STAGES
APPETITE	EXPERT	NADIR	STAGING
APPOINTMENT	EXPERTS	NAGOURNEY	STANFORD
APPOINTMENTS	EXTEND	NANCY	STAPLES
APPRECIATE	EXTENSIVE	NAPS	STARTED
APPRECIATED	EXTERNAL	NASAL	STARTING
APPROX	FACING	NAUSEA	STATISTICS
APPT	FACTOR	NAVELBINE	STAY
APRICOT	FAMILY	NECK	STAYING
APRIL	FATHER	NEEDED	STEROIDS
AREA	FATIGUE	NEEDLE	STICKY
ARM	FEB	NEG	STOMACH
ARMPIT	FEEDBACK	NEGATIVE	STOOL
ARMPITS	FEEL	NERVE	STRENGTH
ARRIVED	FEELING	NERVES	STRESS
ARTHRITIS AS	FEELINGS FEELS	NERVOUS NEURO	STRESSING STRONG
ASK	FELT	NEUROENDOCRINE	STUDIES
ASKED	FEMUR	NEUROLOGIST	SUGGESTED
ASPIRIN	FEVER	NEUROPATHY	SUGGESTION
ASSAYS	FIBROID	NEWLY	SUMMER
ATYPICAL	FIGHTING	NEWS	SUPPLEMENTS
AUGUST	FINAL	NEXAVAR	SURGEON
AVAILABLE	FIND	NEXT	SURGEONS
AVASTIN	FINE	NHS	SURGEON'S
AWAITING	FINGERS	NIGHT	SURGERIES

AWAKE	FIRST	NODE	SURGERY
AWHILE	FLUID	NODES	SURGICAL
	FMLA		SURVIVAL
BACK		NODULE	
BAG	FNA	NODULES	SURVIVING
BALD	FOLFIRINOX	NOMOGRAM	SWEATS
BASAL	FOLLOW	NOMOGRAMS	SWELLING
BATTLED	FOLLOWUP	NORMAL	SWOLLEN
BATTLING	FOODS	NOTES	SYMPTOMS
BCC	FOR	NOVEMBER	TABLETS
BEAM	FORTUNATE	NOW	TAKE
BED	FORUM		TAKING
		NSCLC	
BEEN	FORUMS	NURSE	TALK
BEFORE	FORWARD	NURSES	TARCEVA
BEGAN	FOUND	NUTRITION	TAXOL
BELOW	FRAIL	OBSTRUCTION	TAXOTERE
BENIGN	FREQUENT	OCCULT	TEAM
BEST	FRIDAY	OCTOBER	TEARS
BEVACIZUMAB	FRIEND	ONC	TELL
BILATERAL	FRIGHTENED	ONCOLOGIST	TEMODAL
BIOCHEMICAL	FUNERAL	ONCOLOGISTS	TEMODAR
	GAMMA		TEMPORARY
BIOPSIES		ONCOLOGIST'S	
BIOPSY	GASTROENTEROLOGIST	ONCOLOGY	TENDER
BLADDER	GAVE	ONCS	TERMINAL
BLEED	GBM	ONSET	TERRIBLY
BLEEDING	GIVE	OPINION	TERRIFIC
BLESS	GIVEN	OPTIONS	TEST
BLESSING	GIVER	ORAL	TESTING
BLOOD	GLAD	OTHERS	TESTOSTERONE
BM'S	GLAND	OUTCOME	TESTS
BODY	GLEASON	OUTCOMES	TEWARI
		OUTPATIENT	THANK
BONE	GLORIA		
BOOKED	GLUCOSE	OVARIAN	THANKFUL
BOTH	GO	OXALIPLATIN	THANKS
BOUT	GOD	PA	THERAPIES
BOWEL	GONE	PACLITAXEL	THERAPY
BRAF	GOOD	PAD	THERE
BRAIN	GP	PAIN	THICKENED
BREAST	GRADE	PAINFUL	THORACIC
BREATHE	GRADUALLY	PAINS	THOUGHTS
BREATHING	GREATLY	PALLIATIVE	THREE
BROTHER	GRIEF	PALPABLE	THROAT
BROTHERS	GRIEVE	PANCAN	THROUGH
BRUCE	GROWING	PANCREAS	THROUGHOUT
BRUISING	GROWN	PANCREATIC	THRU
BUFFBOY	GROWTH	PANCREATITIS	THURSDAY
BUT	GROWTHS	PAP	TIME
CALCIFIED	GUIDANCE	PASSED	TIRED
CAME	HAD	PAST	TISSUE
CAN	HANG	PATEL	TO
CANCER	HAPPY	PATHOLOGISTS	TODAY
CANCEROUS	HARD	PATHOLOGY	TOLD
CANCERS	HAS	PATHWAY	TOLERABLE
CANNOT	HAVE	PATIENT	TOLERATING
CAPECITABINE	HAVING	PATIENTS	TOMORROW
CAPSULES	HCC	PCA	TOMORROW
CARCINOMA	HE	PCNSL	TONIGHT
CARDIOLOGIST	HEADACHES	PCV	TOOK
CARE	HEALED	PEA	TOUCH
CAREGIVER	HEALING	PEACE	TOUGH
CAREGIVERS	HEALTH	PEE	TRANSFUSIONS
CAREGIVING	HEAR	PEGGY	TRANSPLANT
-			

CARING CATHETER CAUSED CELEBRATE	HEART HELLO HELP HELPED	PELVIC PELVIS PERCOCET PERFORMED	TRANSPLANTS TREATABLE TREATED TREATMENT
CELL	HELPFUL	PERIPHERAL	TREATMENTS
CELLS	HELPS	PERITONEAL	TREMENDOUSLY
CELLULAR	HEMOGLOBIN	PERMANENT	TRIAL
CENTER	HEMORRHOIDS	PET	TRIALS
CERVICAL	HER	PHARMACIST	TRIMIX
CERVIX	HERBS	PHLEGM	TRIP
CHANCE	HERE	PILLS	TROUBLE
CHECKED	HESITATE	PLAN	TRUS
CHECKUP	HI	PLATELETS	TUBE
CHEMO	HIDEE	PLEASE	TUBES
CHEMOTHERAPY	HIFU	POLYPS	TUESDAY
CHEST	HIM	PORT	TUMOR
CHOP	HIS	POSITIVE	TUMORS
CHRISTMAS	HODGKINS	POSSIBILITY	TUMOUR
CINDY	HODGKIN'S	POSSIBLE	TUMOURS
CLEAR	HOLIDAYS	POST	TWO
CLINIC	HOLISTIC	POSTERIOR	TX
CLINICAL	HOME	PRAY	TYPE
CLUB	HOPE	PRAYED	UCLA
CM	HOPEFULLY	PRAYERS	ULCERATION
CNS	HOPES	PRAYING	ULTRA
COASTER	HOPING	PREDNISONE	ULTRASENSITIVE
CODEINE	HORMONE	PRESCRIBE	ULTRASOUND
COLDS	HOSPICE	PRESCRIBED	UNCERTAIN
COLON	HOSPITAL	PREVENTATIVE	UNCOMMON
COLONOSCOPIES	HOSPITALS	PREVENTION	UNDERGO
COLONOSCOPY	HOURS	PRIMARY	UNDERGOING
COLPOSCOPY	HOWEVER	PRIOR	UNDERSTANDING
COMA	HUBBY	PROBLEMS	UNDETECTABLE
COMBINATION	HUGS	PROCEDURE	UNKNOWN
COMFORT	HURTS	PROGNOSIS	UNPREDICTABLE
COMFORTABLE	HUSBAND	PROGRESSION	UNSURE
COMFORTING	HUSBAND'S	PROLONGED	UNTIL
COMPASSIONATE	HYSTERECTOMY	PROMISING	UPCOMING
COMPAZINE	1	PROSTATE	UPDATE
COMPLEMENTARY		PROSTATECTOMY	UPDATED
COMPLICATIONS	IM	PROTON	UPSET
CONCERNED	IMAGING	PROVENGE PSA	URINATE
CONCERNED	IMMEDIATE	PSA'S	URINATING
CONCERNING CONCERNS	IMMUNE IMMUNOTHERAPY	PUBMED	URINE UROLOGIST
CONDITION	IMPLANTED	PULMONARY	UROLOGISTS
CONJUNCTION	IMPROVEMENT	PULMONOLOGIST	US
CONSECUTIVE	IMRT	QOL	UTI
CONSTIPATION	INCISIONS	QUESTIONS	VACATION
CONSULT	INCONCLUSIVE	QUICKLY	VALIUM
CONTAINED	INCONTINENCE	RA	VANDERBILT
CONTINUES	INDICATE	RADIATION	VARIOUS
CONVENTIONAL	INDICATION	RADIOLOGIST	VEINS
COPD	INFECTION	RADIOTHERAPY	VENT
COPE	INFLAMMATION	RAY	VERY
CORES	INFO	REACTIVE	VICKIE
COUGH	INFORMATION	REACTS	VISION
COUNTS	INFUSION	READING	VISIT
COUPLE	INJECTION	READINGS	VISITED
CRAMPS	INPUT	REASSURED	VIVO
CT	INSTITUTE	RECEIVE	VOMITING

CURABLE	INSURANCE	RECEIVED	WAITING
CURE	INTRAVENOUS	RECOMMENDATION	WALK
CURED	IRRITATED	RECOMMENDED	WALSH'S
CUTANEOUS	ITCH	RECOVERY	WARM
CYBERKNIFE	ITCHY	RECTAL	WAS
CYCLES	IV	RECTUM	WE
CYST	J	RECURRENCE	WEAKER
CYSTIC	JAN	REDUCE	WEAKNESS
CYSTS	JANUARY	REDUCED	WEDNESDAY
DAD	JEAN	REFERRAL	WEEK
DAD'S	JEN	REGAIN	WEEKS
DAUGHTER	JOURNEY	REGARDS	WELCOME
DAY	JOY	REGIMEN	WELL
DAYS	JULY	RELIEF	WENT
DEALING	JUNE	REMISSION	WHEW
DEAR	KEEP	REMOVAL	WHILST
DECEMBER	KETTERING	REMOVE	WHIPPLE
DECIDED	KIDNEY	REMOVED	WIFE
DECISION	KNOW	RENEE	WILL
DECLINED	KNOWLEDGEABLE	REOCCURANCE	WISH
DECREASED	LAB	REOCCURENCE	WISHES
DEFINATE	LAST	REPLY	WISHING
DEPENDING	LATER	REPORT	WITH
DEPRESSED	LAURI	REPORTS	WONDERFUL
DERM	LAXATIVE	RESEARCH	WONDERING
DETECTED	LBOY	RESEARCHING	WONT
DEX	LESION	RESECTION	WORRIED
DIAGNOSE	LESIONS	RESPONSES	WORRISOME
DIAGNOSED	LEUKEMIA	RESPONSIVE	WORRY
DIAGNOSIS	LEVELS	RESULTS	WORRYING
DIARRHOEA	LIFE	REVEALED	WORSENED
DID	LINDA	RFA	WOUND
			X
DIDEE	LIQUIDS	RIO	
DIDNT	LIVER	RISK	XANAX
DIFFERENT	LOBE	RIT	XELODA
DIFFERENTIATED	LOSS	RITUXIN	XMAS
DIFFERENTLY	LOVED	RIZZA	XO
DIFFICULT	LOVELY	RO	XTANDI
DIFFICULTIES	LOW	ROBOTIC	YEAR
DIFFICULTY	LUCINDA	ROUND	YEARS
DIFFUSE	LUCK	ROUNDS	YESTERDAY
DIGESTIVE	LUMP	RT	YOU
DISCOMFORT	LUNG	SAID	YOUNGEST
DISCUSS	LUNGS	SALVAGE	YOUR
DISEASE	LUPRON	SAMPLE	YOURS
DISSECTION	LYMPH	SCAN	YRS
DISTANT	LYMPHEDEMA	SCANS	ZAP
DOC	LYMPHEDEINIA	SCAR	ZYTIGA
DOCETAXEL	MALIGNANCIES	SCARED	·#