The dust emission SED of X-ray emitting regions in Stephan's Quintet

G. Natale¹, R. J. Tuffs², C. K. Xu³, C. C. Popescu¹, J. Fischera⁴, U. Lisenfeld⁵, N. Lu³, P. Appleton⁶, M. Dopita⁷, P.-A. Duc⁸, Y. Gao⁹, W. Reach¹⁰, J. Sulentic¹¹, M. Yun¹²

¹University of Central Lancashire, Preston, PR1 2HE, UK, email: gnatale@uclan.ac.uk; ²Max Planck Institute für Kernphysik, Heidelberg, Germany; ³Infrared Processing and Analysis Center, Caltech, Pasadena, USA; ⁴Canadian Institute for Theoretical Astrophysics, University of Toronto, Toronto, Canada; ⁵Department de Física Teórica y del Cosmos, Universidad de Granada, Granada, Spain; ⁶NASA Herschel Science Center, IPAC, Caltech, Pasadena, USA; ⁷Research School of Astronomy & Astrophysics, The Australian National University, Weston Creek, Australia; ⁸Laboratoire AIM, CEA/DSM-CNRS-Université Paris Diderot, Dapnia/Service d'Astrophysique, CEA-Saclay, France; ⁹Purple Mountain Observatory, Chinese Academy of Sciences, Nanjing, China; ¹⁰Spitzer Science Center, IPAC, Caltech, Pasadena, USA; ¹¹Instituto de Astrofísica de Andalucía, Granada, Spain; ¹²Department of Astronomy, University of Massachusetts, Amherst, USA

Abstract. We analysed the Spitzer maps of Stephan's Quintet in order to investigate the nature of the dust emission associated with the X-ray emitting regions of the large scale intergalactic shock and of the group halo. This emission can in principle be powered by dust-gas particle collisions, thus providing efficient cooling of the hot gas. However the results of our analysis suggest that the dust emission from those regions is mostly powered by photons. Nonetheless dust collisional heating could be important in determining the cooling of the IGM gas and the large scale star formation morphology observed in SQ.

Keywords. galaxies: interactions, galaxies: intergalactic medium, infrared: galaxies: groups: individual(HCG92)

1. Introduction

Most of the MIR and FIR dust emission from galaxies is powered by dust absorption of UV/optical photons coming from different sources, predominantly young stars in star formation regions, more widely distributed older stellar populations and active galactic nuclei. However dust-gas particle collisions can also be important for the dust heating in some cases. In particular, for gas densities $\approx 10^{-3} - 10^2 \text{ cm}^{-2}$ and gas temperatures $\gtrsim 10^6 \text{ K}$, a range covering both the shocked interstellar medium (ISM) and the group/cluster intergalactic medium (IGM), collisionally heated dust temperatures are of order of $\approx 10 - 10^2 \text{ K}$. Therefore, emission from collisionally heated dust is predicted to peak in the MIR/FIR range, as in the case of dust heated by galaxy interstellar radiation fields (Popescu *et al.* 2000).

Dust-gas particle collisions are potentially very important for the cooling of hot ISM/IGM gas. In fact, for a dust-gas mass ratio higher than $\approx 10^{-4}$, the "dust cooling" of the hot gas predominates over standard bremmstrahlung cooling (see e.g. Montier & Giard 2004). However its efficiency is highly reduced by the rapid removal of dust through dust sputtering (Draine & Salpeter 1979).

The presence of dust in the hot IGM of groups and clusters has long been searched for, both in direct FIR emission (e.g. Stickel *et al.* (1998), Giard *et al.* (2008), Kitayama *et al.* 2009) and through the attenuation of optical light from background galaxies and QSOs

Natale et al.

(e.g. Chelouche *et al.* 2007). Although good evidence for grains in the IGM has been found through the extinction technique, it has proven challenging to detect IGM dust in the FIR. This is largely due to the need for extreme detector stability to measure faint extended structure in well resolved clusters, or, conversely, due to confusion with foreground cirrus emission and emission from late type member galaxies in more distant clusters with smaller angular extent. These problems are alleviated in the case of the two X-ray emitting regions in the Stephan's Quintet compact group of galaxies (SQ, distance=94 Mpc), the so-called "shock region" and the group halo, which are sufficiently resolved to differentiate between galaxies and IGM emission while at the same time being not overly extended from the point of view of detector stability.

The shock region is an X-ray emitting linear feature of length $\approx 40 kpc$ (Trinchieri et al. 2005), visible also as $H\alpha$ recombination line (Xu *et al.* 1999), radio continuum (Williams *et al.* (2002)), warm H2 infrared line emission (Cluver *et al.* 2010). Physically, the unusual multi-phase state of the emitting gas has been interpreted as the result of a high-speed collision between the ISM of the intruder galaxy NGC7318b and a gaseous tidal tail in SQ IGM (Sulentic *et al.* 2001). Since these two colliding regions of gas are, in this interpretation, both of galaxian origin, they were plausibly dusty before the collision heated them to high temperatures. Collisionally–heated dust is therefore expected in the post-shock gas, if dust sputtering has not already completely removed all the dust originally present in the pre-shock gas or if efficient dust injection sources are present.

As already mentioned, the compactness of SQ also allows an attempt to measure the dust emission associated with the group halo. Here the gas is expected to be largely pristine in nature, without having been processed in the ISM of a galaxy. However, dust may still be present if injected into the IGM, for example from halo stars which have been tidally removed from the galaxies, together with ISM material. On sufficiently large time scales these stars are expected to become decoupled from the tidally removed ISM through hydrodynamical interactions between ISM and IGM gas, leaving a population of intergalactic stars in direct contact with the hot IGM.

In this proceedings paper we present some of the results of the analysis performed by Natale *et al.* (2010) (NA10) on the Spitzer data of SQ. A more complete description of the details of this work can be found directly in that paper.

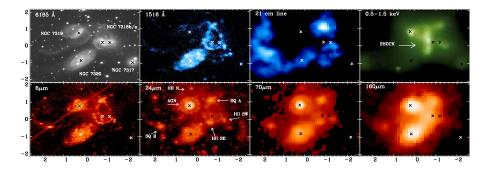


Figure 1. A multiwavelength view of Stephan's Quintet. Top-panels: SDSS r-band, GALEX FUV, VLA 21 cm line, XMM-NEWTON soft X-ray. Bottom-panels: Spitzer IRAC 8 μm and MIPS 24, 70 and 160 μm .

2. The dust emission from X-ray emitting regions in Stephan's Quintet

Fig. 1 shows a multiwavelength view of SQ. In the upper row, one can see the stellar distribution, as traced by the SDSS r-band and GALEX FUV maps (note that NGC7320 is a foreground galaxy), the cold HI distribution (VLA 21cm line) and the soft X-ray emission (XMM-Newton). These maps can be used to compare the stellar and cold HI/hot gas distribution with the PAH/dust emission morphology shown in the lower panels, presenting the Spitzer maps at $8\mu m$ (IRAC, stellar light subtracted), $24\mu m$, $70\mu m$ and $160\mu m$ (MIPS). An accurate description of the Spitzer maps can be found in NA10. Here we simply point out that, by looking at the FIR 70 and $160\mu m$ maps, the emission from the shock region becomes more predominant and there is a hint for the presence of an extended FIR emission spatially coincident with the X-ray halo.

To better understand the origin of the dust emission apparently associated with X-ray emitting regions, we developed a simultaneous multi-source fitting technique to remove the sources associated with star formation regions and galaxies in SQ. After the removal of those sources, we obtained FIR residuals maps at 70 and $160\mu m$, which are shown in Fig.2 as contours overlaid on the VLA HI map, the XMM-Newton soft X-ray map (point source subtracted) and the GALEX FUV map. The FIR residual emission is dominated by emission from the shock region, but it also presents an extended FIR emission distribution, apparently associated with the halo of the group. The multiwavelength comparison in Fig.2 shows that the residual FIR emission is not associated with HI, but is very well correlated with X-ray emission. However the comparison with the UV map shows that there are many UV sources at the same positions, which can potentially heat the dust as well. These rather contradictory evidences can be clarified by fitting the dust emission templates, as described in the next section.

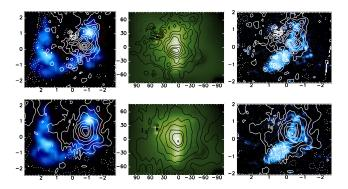
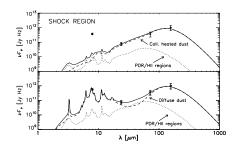


Figure 2. Contours of the FIR residual maps at 70 (upper row) and 160 μm (lower row) overlaid on the HI distribution (VLA, left), the point source subtracted soft X-ray map (XMM-Newton, center) and the FUV map (GALEX, right)

3. The dust emission SEDs in the shock and halo regions

As shown in NA10, we performed the fit of the dust emission SEDs from the shock and from the halo regions ("the extended FIR emission") in two ways. A first attempt



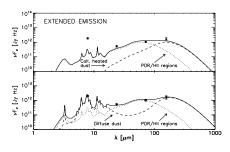


Figure 3. Dust emission SED of the shock region. The upper panel shows the fit using a collisionally heated dust emission template and a star formation region template. The lower panel shows the fit using a diffuse photon-heated dust emission template and a star formation region template.

Figure 4. SED of the extended dust emission. The panels show the fits performed with the same kind of templates used for the fitting of the shock region dust emission SED (see Fig. 3)

to fit the observed SEDs (see Fig. 3 and 4, upper panels) has been performed by using a combination of a template for collisionally heated dust emission (with plasma parameters fixed to those derived from the X-ray measurements), used to fit mostly the FIR, and a template for warm dust emission for star formation regions, used to fit mostly the MIR emission. We obtained a good fit for the MIR/FIR continuum ($\lambda \ge 24\mu$ m), but failed to account for the observed $8\mu m$ emission. The emission in this band is known to be dominated by PAH line emission. These molecules are extremely fragile when embedded in an environment at temperatures of order of $10^6 K$ (Micelotta *et al.* 2010). Therefore the relatively high level of observed 8μ m emission suggests that a large fraction of the emitting dust is actually embedded in a cold gas reservoir. In the second attempt, shown in the lower panels of Fig.3 and 4, we replaced the template of collisionally heated dust emission with a template for a purely photon heated emission component, calculated as a function of combinations of the ambient optical and UV radiation fields. We found that, using those templates, one is able to fit very well the entire dust emission SEDs. These findings, combined with simple estimations of dust injection rates in the hot gas of the shock and of the halo, support the interpretation that photon heating of dust has a major role in powering the observed MIR and FIR emission. However the few percent of total FIR luminosity that can be powered by collisional heating can still be a dominant cooling path for the hot IGM gas (see NA10 for details).

4. Conclusions and final remarks

Our analysis of the Spitzer data of SQ has shown that most of the dust emission associated with the X-ray emitting shock and halo regions is heated by photons rather than by gas-dust particle collisions, with a major component of the emitting dust being embedded in a cold gas phase (traced by the 8μ m PAH dust emission). This implies a multi phase medium in which cold infrared emitting clouds are embedded in the hot Xray emitting plasma. In the case of the shock region, one possibility is that the emitting dust (whose mass is $M_d \approx 4 \times 10^7 M_{\odot}$) is mainly in the massive amount of molecular gas recently detected by Guillard *et al.* (2012): $M_{H2} \approx 4 \times 10^9 M_{\odot}$. If these cold molecular clouds, presenting low level of star formation, are optically thin then the dust emission can be powered by the external radiation field produced by the surrounding stellar populations and the shocked gas. However, in an opposite scenario of optically thick clouds, a component of in-situ star formation would be necessary to account for the complete shock region SED.

In the case of the halo, the presence of widespread compact MIR sources far away from the galaxy mainbodies suggests that a substantial part of the FIR extended emission we detected is powered by an extended star formation pattern in SQ. The large scale correspondence between FIR and X-ray emissions might be explained if there is distributed star formation fuelled directly by the cooling of the X-ray halo. This alternative scenario is potentially very important to understand the fuelling of star formation in groups and cluster, and will be further investigated in the context of SQ and other groups.

References

Chelouche, D., Koester, B. P., Bowen, D. V. 2007, ApJ, 671, 97

Cluver, M. E., Appleton, P. N., Boulanger, F., et al. 2010, ApJ, 710, 248

Draine, B. T.& Salpeter, E. E. 1979, ApJ, 231, 438

Giard, M., Montier, L., Pointecouteau, E., Simmat, E. 2008, A&A, 490, 547

Guillard, P. et al. 2012, ApJ, accepted

Kitayama, Tetsu, Ito, Yuichi, Okada, Yoko, et al. 2009, ApJ, 695, 1191

Micelotta, E. R., Jones, A. P., Tielens, A. G. G. M. 2010, A&A, 510, 37

Montier, L. A.& Giard, M. 2004, A&A, 417, 401

Natale, G., Tuffs, R. J., Xu, C. K., Popescu, C. C., et al. 2010, ApJ, 725, 955

Popescu, C. C., Tuffs, R. J., Fischera, J., Völk, H. 2000, A&A, 354, 480

Stickel, M., Lemke, D., Mattila, K., Haikala, L. K., Haas, M. 1998, A&A, 329, 55

Sulentic, J. W., Rosado, M., Dultzin-Hacyan, D., et al. 2001, AJ, 122, 2993

Trinchieri, G., Sulentic, J., Pietsch, W., Breitschwerdt, D. 2005, A&A, 444, 697

Williams, B. A., Yun, Min S., Verdes-Montenegro, L. 2002, AJ, 123, 2417

Xu, C., Sulentic, J. W., Tuffs, R. 1999, ApJ, 512, 178