REVIEW ARTICLE



WILEY

Shared decision making in breast cancer treatment guidelines: Development of a quality assessment tool and a systematic review

Marta Maes-Carballo^{1,2} | Isabel Muñoz-Núñez³ | Manuel Martín-Díaz³ | Luciano Mignini⁴ | Aurora Bueno-Cavanillas^{2,5,6} | Khalid Saeed Khan^{2,5}

Correspondence

Marta Maes-Carballo, Department of General Surgery, Calle Ramon Puga Noguerol, 54, 32005 Ourense, Spain. Email: marta.maes.md@gmail.com

Abstract

Background: It is not clear whether clinical practice guidelines (CPGs) and consensus statements (CSs) are adequately promoting shared decision making (SDM).

Objective: To evaluate the recommendations about SDM in CPGs and CSs concerning breast cancer (BC) treatment.

Search strategy: Following protocol registration (Prospero no.: CRD42018106643), CPGs and CSs on BC treatment were identified, without language restrictions, through systematic search of bibliographic databases (MEDLINE, EMBASE, Web of Science, Scopus, CDSR) and online sources (12 guideline databases and 51 professional society websites) from January 2010 to December 2019.

Inclusion criteria: CPGs and CSs on BC treatment were selected whether published in a journal or in an online document.

Data extraction and synthesis: A 31-item SDM quality assessment tool was developed and used to extract data in duplicate.

Main results: There were 167 relevant CPGs (139) and CSs (28); SDM was reported in only 40% of the studies. SDM was reported more often in recent publications after 2015 (42/101 (41.6 %) vs 46/66 (69.7 %), P = .0003) but less often in medical journal publications (44/101 (43.5 %) vs 17/66 (25.7 %), P = .009). In CPGs and CSs with SDM, only 8/66 (12%) met one-fifth (6 of 31) of the quality items; only 14/66 (8%) provided clear and precise SDM recommendations.

Discussion and conclusions: SDM descriptions and recommendations in CPGs and CSs concerning BC treatment need improvement. SDM was more frequently reported in CPGs and CSs in recent years, but surprisingly it was less often covered in medical journals, a feature that needs attention.

KEYWORDS

breast cancer, breast cancer treatment, clinical practice guidelines, consensus, shared decision making

This is an open access article under the terms of the Creative Commons Attribution License, which permits use, distribution and reproduction in any medium, provided the original work is properly cited.

¹Department of General Surgery, Complexo Hospitalario de Ourense, Ourense, Spain

²Department of Preventive Medicine and Public Health, University of Granada, Granada, Spain

³Department of General Surgery, Hospital de Motril, Granada, Spain

⁴Unidad de Mastología de Grupo Oroño, Rosario, Argentina

⁵CIBER of Epidemiology and Public Health (CIBERESP), Madrid, Spain

⁶Instituto de Investigación Biosanitaria IBS, Granada, Spain

^{© 2020} The Authors Health Expectations published by John Wiley & Sons Ltd

1 | INTRODUCTION

Breast cancer (BC) is the most common cancer in women, with 2.1 million new cases each year (25% of all female cancers), and it also causes the greatest number (about 670000 in 2018, 15%) of cancer-related deaths among women^{1,2}. Mortality and morbidity from BC have decreased in recent years thanks to early diagnosis and the combination of new treatments in a growing array of different strategies^{3,4}. The best BC treatment must be personalized^{4,5}, and choosing the ideal approach requires a high degree of specialization, scientific-technical updating, multidisciplinary coordination and patient participation⁶⁻⁹.

This participation in shared decision making (SDM) is considered a keystone in the achievement of sustainable high-quality cancer care, and it becomes especially important when separate treatment options with overall similar potential can yield very different results depending on patients' preferences^{9,10}. In developed countries, SDM is a legal obligation¹¹⁻¹³, and it has been shown to increase the satisfaction of the patient⁹, improve cost-effectiveness⁹ and reduce malpractice lawsuit¹⁴. It is claimed to be a keystone to guarantee good quality cancer care⁹, and it is highly recommended by medical associations¹⁵⁻¹⁷.

The implementation of SDM has persistent barriers¹⁸⁻²², and it is still poor^{23,24}. Many authors have proposed strategies for promotion and practical application of SDM^{10,21,25-28}. A threestep model introducing choice, describing options and exploring preferences has been suggested¹⁰. Another proposal involves encouraging patients to make their own care goals that clinicians translate into treatment plans^{21,25}. Option Grids and other decision aids are thought to make the SDM process easier^{26,27}. Measuring SDM as a quality indicator and reimbursing professionals that actually use SDM have been floated as another idea involving incentivization²⁸.

This important subject should be adequately covered in clinical practice guidelines (CPGs) and consensus statements (CSs), especially in those that are published in a medical journal. The aim of this systematic review was to evaluate the characteristics of CPGs and CSs with SDM compared to those without, to develop an SDM quality assessment tool and to collate the specific information and recommendations about SDM concerning BC treatment in women.

2 | METHODS

This systematic review was carried out following protocol registration (Prospero No: CRD42018106643) and using a prospective protocol developed based on recommended methods for literature searches and assessment of guidelines. During the course of the work, no SDM assessment tool was identified in the literature, so we developed such a tool for data extraction in our work. It was reported according to the preferred reporting items for systematic reviews and meta-analyses (PRISMA)^{29,30} (see Appendix 1).

2.1 | Data sources and searches

A systematic search combining MeSH terms "shared decision making", "clinical practice guidelines", "guidelines", "consensus", "breast cancer", "breast cancer treatment" and including word variants was conducted using MEDLINE covering the period January 2010 to December 2019, without language restrictions. We further searched online databases (EMBASE, Web of Science, Scopus, CDSR, etc.), 12 guideline-specific databases and 51 websites of relevant professional societies (see Appendix). For completeness, we searched on the World Wide Web and the bibliographies of known relevant publications to identify additional studies of relevance to the review.

2.2 | Study selection and data extraction

We included CPGs and CSs about BC management, produced by governmental agencies or national and international professional organizations and societies. We excluded CPGs and CSs about screening and diagnosis, obsolete guidelines replaced by updates from the same organization, and CPG and CSs for education and information purpose only.

Two reviewers (MMC and IMMN) independently considered the potential eligibility of each of the titles and abstracts from the citations and requested full-text versions. Working independently, reviewers assessed the full text to confirm eligibility. Disagreements were resolved by consensus or arbitration by a third reviewer (MMD). Duplicate articles were identified and removed. Where multiple versions of a CPG or CS were retrieved, the most recent version was reviewed. Data were extracted from selected CPGs and CSs in duplicate, independently. The intraclass correlation coefficient (ICC) was used to assess consistency between reviewers in data extraction, and the reliability level was excellent >0.90³¹. Authoritative guidance³² on systematic review methods recommends inter-reviewer reliability assessment that is designed to compare measurements obtained by two or more reviewers extracting data from the same papers.

2.3 | Guideline quality assessment and data extraction

We conducted a search to identify a quality assessment tool for SDM. No relevant tools were identified, so we constructed one using consensus to create a checklist from a long list of items identified in the literature searches. The quality of CPGs and CSs for SDM to manage patients with BC was independently evaluated by two different reviewers (MMC and IMMN) using a piloted data extraction form. Disagreements between the two authors (MMC and IMMN) over the risk of bias for particular studies were solved by group discussion involving an arbitrator (MMD) who took the final decision.

2.4 | Data synthesis

Two authors (MMC and IMMN) synthesized the data extracted to summarize key information within using a piloted data extraction form concerning characteristics of CPGs and CSs with the SDM information and recommendations contained within them. Rate data were compared using chi-square test to examine whether CPGs and CSs with SDM were different to those without SDM.

3 | RESULTS

3.1 | Study selection

Of the 4116 potential citations identified, a total of 167 documents (139 CPGs³³⁻¹⁷¹ and 28 CSs¹⁷²⁻¹⁹⁹) were identified for final evaluation (Figure 1). ICC for reviewer agreement was 0.97.

3.2 | Development of a quality assessment tool

Individual quality items were scattered across a number of tools for guidelines assessment 200,201 . A long list of items was compiled and presented to a group of four BC and SDM specialists in a consensus meeting. This process including several revisions and iterations which led to a 31-item checklist grouped into thirteen domains (see Appendix). Of these, 68% (n = 21) were identified from the AGREE 201 and 48% (n = 15) from the RIGHT 200 tools. Only 13% (n = 4) of these items did not appear in any of these two tools. However, the expert consensus advised their inclusion after examining other literature in the bibliography of interest about

SDM^{9,21,24,25,27}. The consensus meeting following approval of the 31-item checklist recommended that each item be examined for compliance. The greater the percentage of items complied with, the greater the quality for SDM in the CPG or CS assessed. The consensus meeting did not recommend the construction of a formal score or a cut point for defining quality.

3.3 | Study characteristics

The distribution by countries of CPGs and CSs that speak about SDM was irregular (Figure 1). Europe stood out with a total of 25 CPGs and CSs (38%). North America developed 29 (44%) CPGs and CSs (USA: 19 and Canada: 10). South America released six (9%) CPGs and CSs (Colombia, Venezuela, Mexico, Peru and two from Costa Rica). Asia also carried out three (5%) CPGs and CSs (Japan, India and Malaysia). Oceania has developed also three (5%)CPGs and CSs: two from Australia and one from New Zealand. The basic characteristics of the CPGs and CSs including organization, country and year of release are summarized in Table 1. The duration since last update of each CPGs or CSs varied. Some $AGO^{46,48,49,59}$, all the $NCCN^{149-153}$ and one of the ${\rm AHS}^{89}$ CPGs, and ESMO 178 and the Mexican CS 173 were the most recently updated (highlighted in Table 2). Overall, the last update of the CPGs and CSs with SDM was more recent than that of those without SDM (mean 45 months (range: 3-115) vs 52 months (range: 3-116), P < .001). In this comparison, 9% (n = 15/167) did not specify the month of updated but only the year. SDM was reported more often in recent CPGs and CSs published after 2015 (42/101 (42.0%) vs 46/66 (69.7%), P =.0003) but less often in CPGs and CSs published in medical journal (44/101 (43.5%) vs 17/66 (25.7%), P = .009) (Table 3).

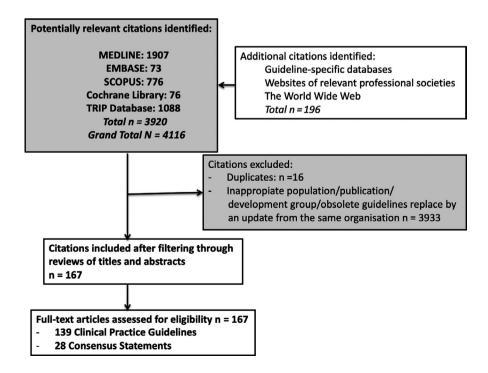


FIGURE 1 Flow diagram for study selection of CPGs and CSs



TABLE 1 Description of the CPGs and CSs (n = 167) selected for the systematic review on the quality of reporting concerning SDM in BC treatment

Сации					
		Abbreviated name	Entity	Country	Year
	Name of the CPG				
1	Guidelines on the diagnosis and treatment of breast cancer (2011 edition) ³²	Chinese BC CPG ³²	СМН	China	2012
2	Chinese guidelines for diagnosis and treatment of breast cancer 2018^{33}	Chinese BC diagnosis treatment ³³	NHCPRC	China	2018
3	The Japanese Breast Cancer Society Clinical Practice Guideline for radiation treatment of breast cancer, 2015 edition ³⁴	Japanese RT BC CPG ³⁴	JBCS	Japan	2015
4	The Japanese Breast Cancer Society Clinical Practice Guideline for systemic treatment of breast cancer, 2015 edition ³⁵	Japanese systemic BC CPG ³⁵	JBCS	Japan	2015
5	2013 clinical practice guidelines (The Japanese Breast Cancer Society): history, policy and mission ³⁶	Japanese treatment BC CPG ³⁶	JBCS	Japan	2014
6	Singapore Cancer Network (SCAN) Guidelines for Adjuvant Trastuzumab Use in Early Stage HER2 Positive Breast Cancer ³⁷	SCAN early BC ³⁷	SCAN	Singapore	2015
7	Singapore Cancer Network (SCAN) Guidelines for Bisphosphonate Use in the Adjuvant Breast Cancer Setting ³⁸	SCAN adjuvant BC treatment ³⁸	SCAN	Singapore	2015
8	Breast cancer in women: diagnosis, treatment and follow-up ³⁹	KCE BC CPG ³⁹	KCE	Belgium	2015
9	Early breast cancer: ESMO Clinical Practice Guidelines for diagnosis, treatment and follow-up ⁴⁰	ESMO BC 2019 ⁴⁰	ESMO	Europe	2019
10	International guidelines for management of metastatic breast cancer (MBC) from the European School of Oncology (ESO) 41	ESO MBC ⁴¹	ESO	Europe	2013
11	The European Society of Breast Cancer Specialists recommendations for the management of young women with breast cancer ⁴²	EUSOMA 2012 ⁴²	EUSOMA	Europe	2012
12	AGO Recommendations for the Diagnosis and Treatment of Patients with Early Breast Cancer: Update 2019 ⁴³	AGO early BC ⁴³	AGO	Germany	2019
13	Lesions of Uncertain Malignant Potential (B3) (ADH, LIN, FEA, Papilloma, Radial Scar) ⁴⁴	AGO uncertain lesions ⁴⁴	AGO	Germany	2019
14	Ductal Carcinoma in Situ (DCIS) ⁴⁵	AGO DCIS ⁴⁵	AGO	Germany	2019
15	Breast Cancer Surgery Oncological Aspects ⁴⁶	AGO oncological ⁴⁶	AGO	Germany	2019
16	Oncoplastic and Reconstructive Surgery ⁴⁷	AGO oncoplastic ⁴⁷	AGO	Germany	2019
17	Adjuvant Endocrine Therapy in Pre- and Postmenopausal Patients ⁴⁸	AGO adjuvant endocrine ⁴⁸	AGO	Germany	2019
18	Adjuvant Cytotoxic and Targeted Therapy ⁴⁹	AGO cytotoxic ⁴⁹	AGO	Germany	2019
19	Neoadjuvant (Primary) Systemic Therapy ⁵⁰	AGO neoadjuvant ⁵⁰	AGO	Germany	2019
20	Adjuvant Radiotherapy ⁵¹	AGO RT ⁵¹	AGO	Germany	2019
21	Therapy Side Effects ⁵²	AGO side effects ⁵²	AGO	Germany	2019
22	Supportive Care ⁵³	AGO supportive care ⁵³	AGO	Germany	2019
23	Breast Cancer: Specific Situations ⁵⁴	AGO-specific situations ⁵⁴	AGO	Germany	2019
24	Breast Cancer Follow-Up ⁵⁵	AGO follow-up ⁵⁵	AGO	Germany	2019
25	Loco-Regional Recurrence ⁵⁶	AGO recurrence ⁵⁶	AGO	Germany	2019
26	Endocrine and "Targeted" Therapy in Metastatic Breast Cancer ⁵⁷	AGO endocrine MBC ⁵⁷	AGO	Germany	2019
27	Chemotherapy With or Without Targeted Drugs* in Metastatic Breast Cancer ⁵⁸	AGO CT MBC ⁵⁸	AGO	Germany	2019
28	Osteooncology and Bone Health ⁵⁹	AGO osteooncology ⁵⁹	AGO	Germany	2019
29	Specific Sites of Metastases ⁶⁰	AGO-specific MBC ⁶⁰	AGO	Germany	2019
30	CNS Metastases in Breast Cancer ⁶¹	AGO CNS MBC ⁶¹	AGO	Germany	2019

IADL	L 1 (Continueu)				
		Abbreviated name	Entity	Country	Year
31	Complementary Therapy Survivorship ⁶²	AGO survivorship ⁶²	AGO	Germany	2019
32	Diagnosis and Treatment of Patients with Primary and Metastatic Breast Cancer ⁶³	AGO primary MBC ⁶³	AGO	Germany	2018
33	AGO Recommendations for the Diagnosis and Treatment of Patients with Advanced and Metastatic Breast Cancer: Update 2018 ⁶⁴	AGO advanced MBC ⁶⁴	AGO	Germany	2018
34	DEGRO practical guidelines for radiotherapy of breast cancer VI: therapy of locoregional breast cancer recurrences ⁶⁵	DEGRO BC recurrences ⁶⁵			2014
35	DEGRO practical guidelines: radiotherapy of breast cancer I. Radiotherapy following breast conserving therapy for invasive breast cancer. ⁶⁶	DEGRO RT conserving BC ⁶⁶	DEGRO	Germany	2013
36	DEGRO practical guidelines for radiotherapy of breast cancer IV. Radiotherapy following mastectomy for invasive breast cancer ⁶⁷	DEGRO RT mastectomy BC ⁶⁷	DEGRO	Germany	2014
37	DEGRO practical guidelines: radiotherapy of breast cancer III—radiotherapy of the lymphatic pathways ⁶⁸	DEGRO RT lymphatic ⁶⁸	DEGRO	Germany	2014
38	Diagnosis, staging and treatment of patients with breast cancer. National Clinical Guideline No. 7 ⁶⁹	NCCP ⁶⁹	NCCP	Ireland	2015
39	Breast cancer ⁷⁰	Richtlijnendatabase BC ⁷⁰	Richtlijnen	Netherlands	2018
40	Dutch breast reconstruction guideline ⁷¹	Dutch BCR ⁷¹	DPRS	Netherlands	2017
41	Breast Cancer ⁷²	IKNL BC ⁷²	IKNL	Netherlands	2012
42	Cáncer de mama/ Breast Cancer ⁷³	Fisterra BC ⁷³	Fisterra	Spain	2017
43	SEOM clinical guidelines in early-stage breast cancer ⁷⁴	SEOM early stage ⁷⁴	SEOM	Spain	2018
44	SEOM clinical guidelines in advanced and recurrent breast cancer ⁷⁵	SEOM advanced BC ⁷⁵	SEOM	Spain	2018
45	SEOM clinical guidelines in metastatic breast cancer ⁷⁶	SEOM MBC ⁷⁶	SEOM	Spain	2015
46	SEOM clinical guidelines in Hereditary Breast and ovarian cancer ⁷⁷	SEOM hereditary BC ⁷⁷	SEOM	Spain	2015
47	Abemaciclib with fulvestrant for treating hormone receptor- positive, HER2-negative advanced breast cancer after endocrine the therapy ⁷⁸	NICE abemaciclib ⁷⁸	NICE	UK	2019
48	Ribociclib with fulvestrant for treating hormone receptor- positive, HER2-negative advanced breast cancer ⁷⁹	NICE ribociclib ⁷⁹	NICE	UK	2019
49	Early and locally advanced breast cancer: diagnosis and management ⁸⁰	NICE early and advanced BC ⁸⁰	NICE	UK	2018
50	Breast cancer ⁸¹	NICE BC ⁸¹	NICE	UK	2011
51	Familial breast cancer: classification, care and managing breast cancer and related risks in people with a family history of breast cancer ⁸²	NICE familial BC ⁸²	NICE	UK	2013
52	Breast reconstruction using lipomodelling after breast cancer treatment $^{\mbox{\footnotesize 83}}$	NICE lipomodelling ⁸³	NICE	UK	2012
53	Gene expression profiling and expanded immunohistochemistry tests for guiding adjuvant chemotherapy decisions in early breast cancer management: MammaPrint, Oncotype DDX,X, IHC4 and Mammostrat ⁸⁴	NICE gene expression ⁸⁴	NICE	UK	2013
54	Pertuzumab for the neoadjuvant treatment of HER2-positive breast cancer ⁸⁵	NICE pertuzumab BC ⁸⁵	NICE	UK	2016
55	Intraoperative tests (RD-100i OSNA system and Metasin test) for detecting sentinel lymph node metastases in breast cancer ⁸⁶	NICE sentinel lymph ⁸⁶	NICE	UK	2013
56	Breast reconstruction following prophylactic or the rapeutic mastectomy for breast cancer $^{\rm 87}$	AHS reconstruction BC ⁸⁷	AHS	Canada	2017



.,,==	(
		Abbreviated name	Entity	Country	Year
57	Adjuvant systemic therapy for early stage (lymph node negative and lymph node positive) breast cancer ⁸⁸	AHS early BC ⁸⁸	AHS	Canada	2018
58	Optimal use of taxanes in metastatic breast cancer (MBC) 89	AHS MBC ⁸⁹	AHS	Canada	2013
59	Adjuvant radiation therapy for invasive breast cancer ⁹⁰	AHS RT invasive ⁹⁰	AHS	Canada	2015
60	Adjuvant radiation therapy for ductal carcinoma in situ ⁹¹	AHS RT DCI ⁹¹	AHS	Canada	2015
61	Neo-adjuvant (pre-operative) therapy for breast cancer - general considerations ⁹²	AHS neo-adjuvant ⁹²	AHS	Canada	2014
62	The Role of Trastuzumab in Adjuvant and Neoadjuvant Therapy in Women with HER2/neu-overexpressing Breast Cancer ⁹³	CCO trastuzumab Her2 + BC ⁹³	CCO	Canada	2011
63	Surgical management of early-stage invasive breast cancer ⁹⁴	CCO surgical management BC ⁹⁴	CCO	Canada	2015
64	Breast irradiation in women with early stage invasive breast cancer following breast conserving surgery ⁹⁵	CCO RT ⁹⁵	CCO	Canada	2016
65	The role of the taxanes in the management of metastatic breast cancer 96	CCO taxane MBC ⁹⁶	CCO	Canada	2011
66	Vinorelbine in stage IV breast cancer ⁹⁷	CCO vinorelbine ⁹⁷	CCO	Canada	2012
67	The role of aromatase inhibitors in the treatment of postmenopausal women with metastatic breast cancer ⁹⁸	CCO aromatase inhibitor MBC ⁹⁸	CCO	Canada	2012
68	Epirubicin, as a single agent or in combination, for metastatic breast cancer 99	CCO epirubicin MBC ⁹⁹	CCO	Canada	2011
69	Adjuvant taxane therapy for women with early-stage, invasive breast cancer ¹⁰⁰	CCO taxane adjuvant therapy BC ¹⁰⁰	CCO	Canada	2011
70	Adjuvant systemic therapy for node-negative breast cancer ¹⁰¹	CCO sQT for node-negative BC ¹⁰¹	CCO	Canada	2011
71	Adjuvant ovarian ablation in the treatment of premenopausal women with early stage invasive breast cancer ¹⁰²	CCO ovarian ablation early stage ¹⁰²	CCO	Canada	2010
72	The role of gemcitabine in the management of metastatic breast cancer 103	CCO gemcitabine ¹⁰³	CCO	Canada	2011
73	The role of trastuzumab (herceptin) in the treatment of women with Her2/neu-overexpressing metastatic breast cancer 104	CCO trastuzumab MBC ¹⁰⁴	CCO	Canada	2010
74	Capecitabine in stage IV breast cancer ¹⁰⁵	CCO capecitabine ¹⁰⁵	CCO	Canada	2011
75	The role of her2/neu in systemic and radiation therapy for women with breast cancer ¹⁰⁶	CCO her2/neu and RT treatment ¹⁰⁶	CCO	Canada	2012
76	Locoregional therapy of locally advanced breast cancer $(LABC)^{107}$	CCO LABC ¹⁰⁷	CCO	Canada	2014
77	The role of taxanes in neoadjuvant chemotherapy for women with non-metastatic breast cancer ¹⁰⁸	CCO taxane neoadjuvant therapy ¹⁰⁸	CCO	Canada	2011
78	Optimal systemic therapy for early female breast cancer 109	CCO early BC ¹⁰⁹	ссо	Canada	2014
79	Use of adjuvant bisphosphonates and other bone-modifying agents in breast cancer ¹¹⁰	CCO bone-modifying agent BC ¹¹⁰	CCO	Canada	2016
80	The Role of Aromatase Inhibitors in Adjuvant Therapy for Postmenopausal Women with Hormone Receptor-positive Breast Cancer ¹¹¹	CCO aromatase inhibitors HR + ¹¹¹	CCO	Canada	2012
81	Margin width in breast conservation Surgery ¹¹²	ABS margin width BC ¹¹²	ABS	UK	2015
82	Antibiotic prophylaxis in breast surgery ¹¹³	ABS AB prophylaxis ¹¹³	ABS	UK	2015
83	Management of The malignant axilla In early breast cancer 114	ABS axila BC ¹¹⁴	ABS	UK	2015
84	Breast operation note Documentation ¹¹⁵	ABS BC ¹¹⁵	ABS	UK	2015
85	Update on optimal duration of adjuvant antihormonal therapy ¹¹⁶	ABS antihormonal therapy ¹¹⁶	ABS	UK	2015

		Abbreviated name	Entity	Country	Year
86	Oncoplastic breast reconstruction ¹¹⁷	ABS/BAPRAS oncoplastic ¹¹⁷	ABS, BAPRAS	UK	2012
87	Acellular dermal matrix (ADM) assisted breast reconstruction procedures 118	ABS/BAPRAS ADM ¹¹⁸	ABS, BAPRAS	UK	2012
88	Breast Cancer Clinical Quality Performance Indicators 119	SCT quality indicators ¹¹⁹	SCT	UK	2016
89	Treatment of primary breast cancer ¹²⁰	SIGN ¹²⁰	SIGN	UK	2013
90	Lipomodelling Guidelines for Breast Surgery ¹²¹	JGBSA lipomodelling ¹²¹	JGBSA	UK	2012
91	Performance and Practice Guidelines for the Use of Neoadjuvant Systemic Therapy in the Management of Breast Cancer ¹²²	ASBS NaQT BC ¹²²	ASBS	USA	2017
92	Performance and Practice Guidelines for Mastectomy 123	ASBS mastectomy ¹²³	ASBS	USA	2014
93	Performance and Practice Guidelines for Breast-Conserving Surgery/Partial Mastectomy ¹²⁴	ASBS breast conserving ¹²⁴	ASBS	USA	2014
94	Performance and Practice Guidelines for Axillary Lymph Node Dissection in Breast Cancer Patients ¹²⁵	ASBS ALD ¹²⁵	ASBS	USA	2014
95	Performance and Practice Guidelines for Sentinel Lymph Node Biopsy in Breast Cancer Patients ¹²⁶	ASBS SLND ¹²⁶	ASBS	USA	2014
96	Evidence-Based Clinical Practice Guideline: Autologous Breast Reconstruction with DIEP or Pedicled TRAM Abdominal Flaps ¹²⁷	ASPS DIEP and TRAM ¹²⁷	ASPS	USA	2017
97	Use of Endocrine Therapy for Breast Cancer Risk Reduction: ASCO Clinical Practice Guideline Update ¹²⁸	ASCO endocrine therapy risk BC^{128}	ASCO	USA	2019
98	Postmastectomy Radiotherapy: An American Society of Clinical Oncology, American Society for Radiation Oncology, and Society of Surgical Oncology Focused Guideline Update ¹²⁹	ASCO postmastectomy RT ¹²⁹	ASCO	USA	2017
99	Breast Cancer Surveillance Guidelines ¹³⁰	ASCO surveillance ¹³⁰	ASCO	USA	2013
100	Selection of Optimal Adjuvant Chemotherapy and Targeted Therapy for Early Breast Cancer: ASCO Clinical Practice Guideline Focused Update ¹³¹	ASCO treatment for early BC ¹³¹	ASCO	USA	2018
101	Systemic Therapy for Patients With Advanced Human Epidermal Growth Factor Receptor 2–Positive Breast Cancer: ASCO Clinical Practice Guideline Update ¹³²	ASCO systemic therapy EGR2 BC ¹³²	ASCO	USA	2018
102	Recommendations on Disease Management for Patients With Advanced Human Epidermal Growth Factor Receptor 2– Positive Breast Cancer and Brain Metastases: ASCO Clinical Practice Guideline Update ¹³³	ASCO EGRF2 MBC ¹³³	ASCO	USA	2018
103	Integrative Therapies During and After Breast Cancer Treatment: ASCO Endorsement of the SIO Clinical Practice Guideline ¹³⁴	ASCO BC treatment ¹³⁴	ASCO	USA	2018
104	Chemotherapy and Targeted Therapy for Women With Human Epidermal Growth Factor Receptor 2–Negative (or unknown) Advanced Breast Cancer: American Society of Clinical Oncology Clinical Practice Guideline ¹³⁵	ASCO EGFR2 advanced BC ¹³⁵	ASCO	USA	2014
105	Role of Bone-Modifying Agents in Metastatic Breast Cancer: An American Society of Clinical Oncology–Cancer Care Ontario Focused Guideline Update ¹³⁶	ASCO bone-modifying agent MBC ¹³⁶	ASCO	USA	2017
106	Recommendations for Human Epidermal Growth Factor Receptor 2 Testing in Breast Cancer: American Society of Clinical Oncology/College of American Pathologists Clinical Practice Guideline Update ¹³⁷	ASCO EGFR2 recommendations ¹³⁷	ASCO	USA	2013



	,				
		Abbreviated name	Entity	Country	Year
107	Breast Cancer Follow-Up and Management After Primary Treatment: American Society of Clinical Oncology Clinical Practice Guideline Update ¹³⁸	ASCO follow-up/ management BC ¹³⁸	ASCO	USA	2013
108	Adjuvant Endocrine Therapy for Women With Hormone Receptor-Positive Breast Cancer: American Society of Clinical Oncology Clinical Practice Guideline Update on Ovarian Suppression ¹³⁹	ASCO ovarian suppression BC ¹³⁹	ASCO	USA	2016
109	Role of Patient and Disease Factors in Adjuvant Systemic Therapy Decision Making for Early-Stage, Operable Breast Cancer: American Society of Clinical Oncology Endorsement of Cancer Care Ontario Guideline Recommendations ¹⁴⁰	ASCO factors in early BC ¹⁴⁰	ASCO	USA	2016
110	Use of Adjuvant Bisphosphonates and Other Bone-Modifying Agents in Breast Cancer: A Cancer Care Ontario and American Society of Clinical Oncology Clinical Practice Guideline ¹⁴¹	ASCO use bone-modifying agents BC ¹⁴¹	ASCO	USA	2017
111	Use of Biomarkers to Guide Decisions on Adjuvant Systemic Therapy for Women With Early-Stage Invasive Breast Cancer: American Society of Clinical Oncology Clinical Practice Guideline Focused Update ¹⁴²	ASCO biomarkers in early BC ¹⁴²	ASCO	USA	2017
112	Use of Biomarkers to Guide Decisions on Systemic Therapy for Women With Metastatic Breast Cancer: American Society of Clinical Oncology Clinical Practice Guideline ¹⁴³	ASCO biomarkers in MBC ¹⁴³	ASCO	USA	2019
113	American Society of Clinical Oncology Endorsement of the Cancer Care Ontario Practice Guideline on Adjuvant Ovarian Ablation in the Treatment of Premenopausal Women With Early-Stage Invasive Breast Cancer ¹⁴⁴	ASCO ovarian ablation BC ¹⁴⁴	ASCO	USA	2011
114	American Society of Clinical Oncology/College of American Pathologists Guideline Recommendations for Immunohistochemical Testing of Estrogen and Progesterone Receptors in Breast Cancer ¹⁴⁵	ASCO hormonal BC ¹⁴⁵	ASCO	USA	2010
115	Use of Pharmacologic Interventions for Breast Cancer Risk Reduction: American Society of Clinical Oncology Clinical Practice Guideline ¹⁴⁶	ASCO risk reduction BC ¹⁴⁶	ASCO	USA	2013
116	Endocrine Therapy for Hormone Receptor–Positive Metastatic Breast Cancer: American Society of Clinical Oncology Guideline ¹⁴⁷	ASCO endocrine BC ¹⁴⁷	ASCO	USA	2016
117	Invasive Breast Cancer. Basic resources. Version 1.2019 ¹⁴⁸	NCCN invasive BC basic ¹⁴⁸	NCCN	USA	2019
118	Invasive Breast Cancer. Core resources. Version 1.2019 ¹⁴⁹	NCCN invasive BC core ¹⁴⁹	NCCN	USA	2019
119	Invasive Breast Cancer. Enhanced resources. Version 1.2019 ¹⁵⁰	NCCN invasive BC enhanced ¹⁵⁰	NCCN	USA	2019
120	Breast Cancer. NCCN Evidence Blocks. Version 1.2019 ¹⁵¹	NCCN evidence block BC ¹⁵¹	NCCN	USA	2019
121	Breast Cancer. Version 3.2019 ¹⁵²	NCCN BC ¹⁵²	NCCN	USA	2019
122	Management of Breast Cancer (2nd Edition) ¹⁵³	MHM BC ¹⁵³	MHM	Malaysia	2010
123	Influencing best practice in breast cancer ¹⁵⁴	Australia BC ¹⁵⁴	AG	Australia	2016
124	Recommendations for staging and managing the axilla ¹⁵⁵	CA axilla ¹⁵⁵	CA	Australia	2011
125	Recommendations for use of hypofractionated radiotherapy for early operable breast cancer ¹⁵⁶	CA RT ¹⁵⁶	CA	Australia	2011
126	Recommendations for use of Bisphosphonates ¹⁵⁷	CA bisphosphonates ¹⁵⁷	CA	Australia	2011
127	Recommendations for the management of early breast cancer in women with an identified BRCA1 or BRCA2 gene mutation or at high risk of a gene mutation ¹⁵⁸	CA management BC ¹⁵⁸	CA	Australia	2014
128	Guía de Práctica Clínica AUGE Cáncer de Mama ¹⁵⁹	GPC Chile ¹⁵⁹	MSC	Chile	2015

	(00111111111111111111111111111111111				
		Abbreviated name	Entity	Country	Year
129	Guía de práctica clínica (GPC) para la detección temprana, tratamiento integral, seguimiento y rehabilitación del cáncer de mama ¹⁶⁰	GPC Colombia ¹⁶⁰	INC	Colombia	2017
130	Guía de Práctica Clínica del Tratamiento para el Cáncer de Mama ¹⁶¹	GPC Costa Rica ¹⁶¹	IHCAI	Costa Rica	2011
131	Guía de Práctica Clínica para el Tratamiento del Cáncer de Mama ¹⁶²	GPC Perú ¹⁶²	DDSS	Perú	2017
132	Guía para el Cáncer de Mama en Venezuela ¹⁶³	GPC Venezuela ¹⁶³	SAV	Venezuela	2015
133	Management of Early Breast Cancer ¹⁶⁴	New Zealand BC ¹⁶⁴	MHNZ	New Zealand	2014
134	The Screening, Diagnosis, Treatment, and Follow-Up of Breast Cancer ¹⁶⁵	Würzburg BC ¹⁶⁵	UHW	Germany	2018
135	Breast cancer brain metastases: a review of the literature and a current multidisciplinary management guideline 166	FESEO brain MBC ¹⁶⁶	FESEO	Spain	2013
136	Cirugía de la Mama ¹⁶⁷	AEC BC ¹⁶⁷	AEC	Spain	2017
137	NCA Breast Cancer Clinical Guidelines ¹⁶⁸	NCA BC ¹⁶⁸	NCA	UK	2019
138	Breast Cancer: Management and Follow-Up ¹⁶⁹	BCMA management and follow-up ¹⁶⁹	ВСМА	Canada	2013
139	Clinical Guidelines for the Management of Breast Cancer ¹⁷⁰	WMCA BC ¹⁷⁰	WMCA	UK	2016
	Name of the CS				
140	Consenso costarricense sobre prevención, diagnóstico y tratamiento del cáncer mamario ¹⁷¹	CS Costa Rica ¹⁷¹	CMCCR	Costa Rica	2016
141	Consenso Mexicano sobre diagnóstico y tratamiento del cáncer mamario ¹⁷²	GPC México ¹⁷²	SSM	México	2019
142	National consensus in China on diagnosis and treatment of patients with advanced breast cancer ¹⁷³	Chinese BC CS ¹⁷³	CECM	China	2015
143	Practical consensus recommendations for hormone receptor- positive Her2-negative advanced or metastatic breast cancer ¹⁷⁴	Indian ICON CS ¹⁷⁴	ICON	India	2013
144	Indian Solutions for Indian Problems—Association of Breast Surgeons of India (ABSI) Practical Consensus Statement, Recommendations, and Guidelines for the Treatment of Breast Cancer in India ¹⁷⁵	Indian ABSI CS ¹⁷⁵	ABSI	India	2017
145	Consensus document for management of breast cancer 176	Indian ICMR CS ¹⁷⁶	ICMR	India	2016
146	4th ESO-ESMO International Consensus Guidelines for Advanced Breast Cancer (ABC 4) ¹⁷⁷	ABC4 ¹⁷⁷	ESMO	Europe	2018
147	St. Gallen/Vienna 2019: A Brief Summary of the Consensus Discussion about Escalation and De-Escalation of Primary Breast Cancer Treatment ¹⁷⁸	St. Gallen 2019 ¹⁷⁸	St. Gallen	Europe	2019
148	ESTRO consensus guideline on target volume delineation for elective radiation therapy of early stage breast cancer ¹⁷⁹	ESTRO RT BC ¹⁷⁹	ESTRO	Europe	2014
149	Second international consensus guidelines for breast cancer in young women (BCY2) 180	BCY2 ¹⁸⁰	ESO	Europe	2016
150	Guidelines for diagnostics and treatment of aromatase inhibitor-induced bone loss in women with breast cancer A consensus of Lithuanian medical oncologists, radiation oncologists, endocrinologists, and family medicine physicians ¹⁸¹	LOEGP ¹⁸¹	LOEGP	Lithuania	2014
151	Biomarkers in breast cancer: A consensus statement by the Spanish Society of Medical Oncology and the Spanish Society of Pathology ¹⁸²	SEOM and SEAP ¹⁸²	SEOM	Spain	2017
152	Provincial consensus recommendations for adjuvant systemic therapy for breast cancer ¹⁸³	CCM 2017 ¹⁸³	CCM	Canada	2017

		Abbreviated name	Entity	Country	Year
153	Postoperative radiotherapy for breast cancer: UK consensus statements ¹⁸⁴	RCR postoperative RT ¹⁸⁴	RCR	UK	2016
154	Consensus Guideline on Accelerated Partial Breast Irradiation ¹⁸⁵	ASBS RT ¹⁸⁵	ASBS	USA	2018
155	Consensus Guideline on the Use of Transcutaneous and Percutaneous Ablation for the Treatment of Benign and Malignant Tumors of the Breast ¹⁸⁶	ASBS ablation ¹⁸⁶	ASBS	USA	2018
156	Consensus Guideline on the Management of the Axilla in Patients With Invasive/In-Situ Breast Cancer ¹⁸⁷	ASBS axilla ¹⁸⁷	ASBS	USA	2019
157	Consensus Guideline on Breast Cancer Lumpectomy Margins ¹⁸⁸	ASBS margins ¹⁸⁸	ASBS	USA	2017
158	Consensus Guideline on Concordance Assessment of Image- Guided Breast Biopsies and Management of Borderline or High-Risk Lesions ¹⁸⁹	ASBS borderline lesions ¹⁸⁸	ASBS	USA	2016
159	Contralateral Prophylactic Mastectomy (CPM) Consensus Statement from the American Society of Breast Surgeons: Data on CPM Outcomes and Risks ¹⁹⁰	ASBS CPM ¹⁹⁰	ASBS	USA	2016
160	Consensus Guideline on Venous Thromboembolism (VTE) Prophylaxis for Patients Undergoing Breast Operations ¹⁹¹	ASBS VTE prophylaxis BC ¹⁹¹	ASBS	USA	2011
161	The American Brachytherapy Society consensus statement on intraoperative radiation therapy 192	AB intraoperative RT ¹⁹²	AB	USA	2017
162	The American Brachytherapy Society consensus report for accelerated partial breast irradiation using interstitial multicatheter brachytherapy ¹⁹³	AB partial RT BC ¹⁹³	AB	USA	2017
163	Society of Surgical Oncology Breast Disease Working Group Statement on Prophylactic (Risk-Reducing) Mastectomy ¹⁹⁴	SSO prophylactic mastectomy ¹⁹⁴	SSO	USA	2016
164	SSO-ASTRO Consensus Guideline on Margins for Breast- Conserving Surgery with Whole-Breast Irradiation in Ductal Carcinoma In Situ ¹⁹⁵	SSO margins ¹⁹⁵	SSO	USA	2016
165	SSO-ASTRO Consensus Guideline on Margins for Breast- Conserving Surgery with Whole Breast Irradiation in Stage I and II Invasive Breast Cancer ¹⁹⁶	SSO-ASTRO invasive BC ¹⁹⁶	SSO - ASTRO	USA	2014
166	Margins for Breast-Conserving Surgery With Whole-Breast Irradiation in Stage I and II Invasive Breast Cancer: American Society of Clinical Oncology Endorsement of the Society of Surgical Oncology/American Society for Radiation Oncology Consensus Guideline ¹⁹⁷	ASCO margin BC CSs ¹⁹⁷	ASCO	USA	2014
167	International expert panel on inflammatory breast cancer: consensus statement for standardized diagnosis and treatment ¹⁹⁸	International expert panel BC ¹⁹⁸	IEP	International	2010

Characteristics	CPGs or CSs without SDM (n = 101)	CPGs or CSs with SDM (n = 66)	P value
Published after 2015	42 (42.0 %)	46 (69.7 %)	.0003
CPG	83 (82.1 %)	54 (81.8 %)	.95
European guidelines	45 (44.5 %)	25 (37.0 %)	.21
North American guidelines	43 (42.5 %)	28 (42.4 %)	.98
South American guidelines	2 (1.9 %)	5 (7.5 %)	.1
Asia guidelines	9 (8.9 %)	3 (4.5 %)	.15
Oceania guidelines	3 (2.9 %)	3 (4.5 %)	.3
Published in a journal	44 (43.5 %)	17 (25.7 %)	.009

TABLE 2 Characteristics of the CPGs and CSs regarding SDM

TABLE 3 Update frequency of each CPGs/CSs where SDM appears

		Entity	First year of publication	2010	2011	2012	2013	2014	2015	2016	2017	2018	2019
	CPGs												
ო	Japanese RT BC CPG ³⁴	JBCS	2015						*				
6	ESMO BC 2019 ⁴⁰	ESMO	2010	*					*				*
11	EUSOMA 2012 ⁴²	EUSOMA	2012			*							
12	AGO early BC ⁴³	AGO	2012			*	*	*	*				*
14	AGO DCIS 45	AGO	2002	*		*	*	*	*	*	*	*	*
16	AGO oncoplastic 47	AGO	2012				*	*	*	*	*	*	*
17	AGO adjuvant endocrine 48	AGO	2012			*	*	*	*	*	*	*	*
27	AGO CT MBC 58	AGO	2012			*	*	*	*	*	*	*	*
41	IKNL BC ⁷²	IKNL	2008			*							
42	Fisterra BC ⁷³	Fisterra	2011		*						*		*
47	NICE abemaciclib ⁷⁸	NICE	2019										*
48	NICE ribociclib ⁷⁹	NICE	2019										*
49	NICE early and advanced BC ⁸⁰	NICE	2018									*	
20	NICE BC81	NICE	2011		*								
51	NICE familial BC ⁸²	NICE	2013				*						
52	NICE lipomodelling ⁸³	NICE	2012			*							
53	NICE gene expression ⁸⁴	NICE	2013				*						
54	NICE pertuzumab BC ⁸⁵	NICE	2016							*			
56	AHS reconstruction BC ⁸⁷	AHS	2013				*				*		
57	AHS early BC 88	AHS	2014					*	*	*		*	
63	CCO surgical management BC ⁹⁴	000	1996		*				*				
70	CCO sQT for node-negative BC ¹⁰¹	000	1998	*									
71	CCO ovarian ablation early stage ¹⁰²	000	2010	*									
73	CCO trastuzumab MBC ¹⁰⁴	000	1999		*								
76	CCO LABC ¹⁰⁷	000	2014					*					
79	CCO bone-modifying agents BC ¹¹⁰	000	2016							*			
98	ABS/BAPRAS oncoplastic ¹¹⁷	ABS, BAPRAS	2012			*							
												Ç	:

(Continues)

က
m
_
$\overline{}$
₹
₹
₹
₹

TABLE 3	(Continued)												
		Entity	First year of publication 2	2010	2011	2012	2013	2014	2015	2016	2017	2018	2019
88	SCT quality indicators ¹¹⁹	SCT	2016							*			
86	ASCO postmastectomy RT ¹²⁹	ASCO	2001					*			*		
100	ASCO treatment for early BC ¹³¹	ASCO	2016							*		*	
104	ASCO EGFR2 advanced BC ¹³⁵	ASCO	2014					*					
105	ASCO bone-modifying agent MBC ¹³⁶	ASCO	2000		*						*		
108	ASCO ovarian suppression BC ¹³⁹	ASCO	2016							*			
109	ASCO factors in early BC ¹⁴⁰	ASCO	2019										
110	ASCO use bone-modifying agent BC ¹⁴¹	ASCO	2017								*		
116	ASCO endocrine BC ¹⁴⁷	ASCO	2016							*			
117	NCCN invasive BC basic 148	NCCN	2015							*		*	*
118	NCCN invasive BC core 149	NCCN	2015							*		*	*
119	NCCN invasive BC enhanced	NCCN	2015							*		*	*
120	NCCN evidence block BC 151	NCCN	2015						*	*		*	*
121	NCCN BC 152	NCCN	2015							*		*	*
122	MHM BC ¹⁵³	МНМ	* * 2002										
123	Australia BC ¹⁵⁴	AG	2016							*			
124	CA axilla ¹⁵⁵	CA	2011		*								
129	GPC Colombia ¹⁶⁰	INC	2013				*				*		
130	IHCAI GPC Costa Rica ¹⁶¹	IHCAI	2011		*								
131	GPC Perú ¹⁶²	IETSI	2017								*		
132	GPC Venezuela ¹⁶³	SAV	2015						*				
133	New Zealand BC ¹⁶⁴	MHNZ	2009					*					
134	Würzburg BC ¹⁶⁵	NHM	2018									*	
136	AEC BC ¹⁶⁷	AEC	2007								*		
137	NCA BC ¹⁶⁸	NCA	2019										*
138	BCMA management and follow-up 169	ВСМА	2013				*						
139	WMCA BC ¹⁷⁰	WMCA BC	2016										

(Continued)

TABLE 3

		Entity	First year of publication	2010 20	2011 2012	12 2013	3 2014	2015	2016	2017	2018	2019
	CSs											
140	CS Costa Rica ¹⁷¹	CMCCR	2016									
141	GPC México 172	SSM	1994	*		*		*		*		*
145	Indian ICMR CS ¹⁷⁶	ICMR	2016						*			
146	ABC4 177	ESMO	2012		*		*		*		*	
147	St. Gallen 2019 ¹⁷⁸	St. Gallen	2015					*		*		*
152	CCM 2017 ¹⁸³	CCM	2017							*		
154	ASBS RT ¹⁸⁵	ASBS	2018								*	
156	ASBS axilla ¹⁸⁷	ASBS	2019									*
158	ASBS borderline lesions ¹⁸⁹	ASBS	2016						*			
159	ASBS CPM ¹⁹⁰	ASBS	2016						*			
163	SSO prophylactic mastectomy ¹⁹⁴	SSO	2007						*			
164	SSO margins ¹⁹⁵	SSO	2014				*					

3.4 | SDM in CPGs and CSs concerning BC

The analysis of the compliance of the items valued is presented in Figure 2 and Appendix 4. SDM appeared in any section of 66 CPGs and CSs (12/28 (43%) CSs vs 54/139 (39%) CPGs, P = .69). SDM appeared in glossary or indexes in only two documents, and only in one, its basis was explained. In general, CSs had higher overall quality than CPGs (CSs' mean 2.833 vs CPGs' mean 1.12 items, P < .001) (Appendix).

Overall, 39 (23%) stated the value of SDM as an option in the decision-making process, 14 (8%) provided clear and precise SDM recommendations, 4 (3%) considered benefits versus harms of using SDM, and 4 (2%) identified evidence supporting the use of SDM. Only 9 (5%) of these CPGs and CSs gave advice for the SDM application in practice. The strength of recommendations on SDM was indicated in three (2%). Support for the implementation of SDM was well-detailed in two documents (1%). The information gathered about SDM affected recommendations and was detailed in one (<1%). Limitations of the CPG or CS about SDM recommendations were described in just one of them (<1%).

Only 4 (2%) of these guides emphasized their interest in SDM appearing in the executive summary. Only in three (2%) of the CPGs and CSs, the table of content talked about SDM. Primary affected population with BC was well-defined in 22 (13%) articles, and patients' subgroups with special consideration were discussed in 7 (4%) documents. Appropriateness and relevance of outcomes were considered in only 2 (1%) CPGs. Only one document detailed the consistency of results across studies. Recommendations about SDM for subgroups were separated in only two articles (1%). Facilitators and barriers to SDM application were described in only two articles too (1%).

Ten items (32%) measured in the data extraction instrument were not included in any CPGs and CSs (n = 10/31). The PICO question related to SDM was not specified, search strategy was not reported, the study design and limitations were not pondered, barriers were not described, the cost of SDM implementation was not specified, adherence to recommendations and the impact were not assessed, description of the cost information and suggestions for further research were not provided and finally, professional, financial or intellectual interest about SDM was not described (Figure 2 and Appendix). Finally, there were 101 (61%) CPGs or CSs did not talk about SDM.

All three reviewers categorized that the 'Alberta Health Services'88, 'Australian Government'155, 'Ministry of Health from New Zealand' 165 and Costa Rica 'IHCAI' 162 CPGs and 'CMCCR' 172 CS had the highest overall quality in analysing the decision-making process in BC treatment (Appendix). In the United States of America, we highlighted two of the 'American Society of Clinical Oncology (ASCO)¹⁴⁰⁻¹⁴⁸ guidelines and the last version of NCCN¹⁵³, but with a lower mark if you compare with the ones we named before. In Europe, we found the 'European Society for Medical Oncology (ESMO)⁴¹, the 'Asociación Española de Cirujanos (AEC)⁸⁰ and the 'ABS-BAPRAS'118 CPGs with a score of 6 as the best paradigm of a guide that talks about SDM.

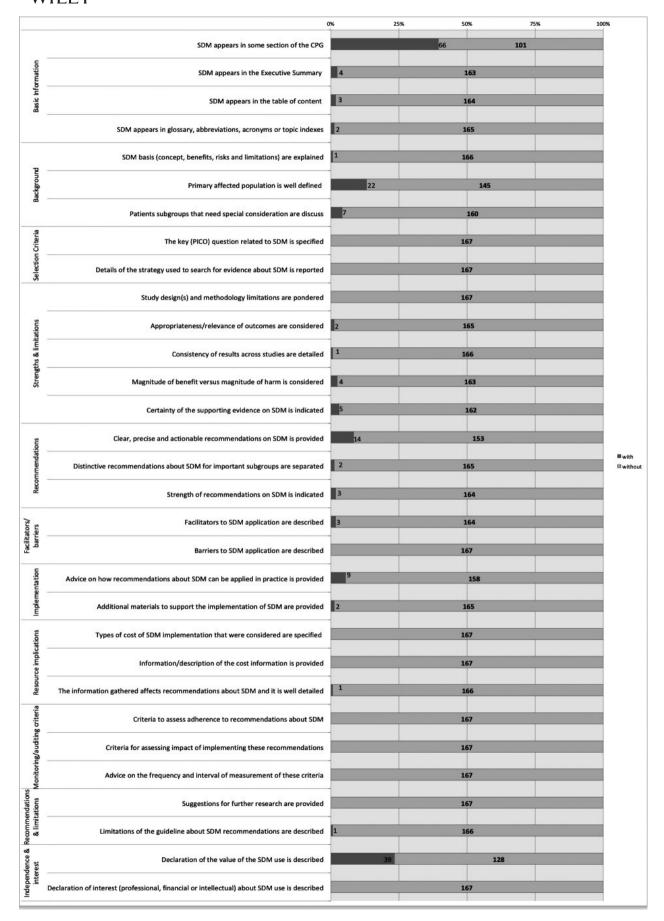


FIGURE 2 The analysis of the compliance of the data extraction items

4 | DISCUSSION

4.1 | Main findings

We developed a standardized quality assessment tool for assessing the coverage of SDM in recommendation documents. Our review and analysis showed that SDM description, clarification and recommendations CPGs and CSs concerning BC treatment were poor, leaving a large scope for improvement in this area. SDM more frequently reported in CPGs and CSs in recent years but surprising SDM was less often covered in medical journals (Figure 3).

4.2 | Strengths and weaknesses

The validity of findings depends on the strength and limitations of methods, which should be understood first before assessing their implications²⁰². A key strength of this study was a global perspective with a big number of CPGs and CSs included, without language restrictions or data sources limitations. We developed and deployed a prospective protocol with a specific SDM quality assessment tool incorporating the AGREE II instrument 201, RIGHT statement²⁰⁰ and other related papers ^{9,21,24,25,27}. Unfortunately, as there were no other similar studies, we could not compare our results with other findings. There have been evaluations of risk of bias in other papers, but our focus was on examining the reporting of guidance about SDM. One perceived limitation of this study could be related to the subjective nature of the data extraction; however, as we used duplicate data extraction with arbitration, we minimized this methodological issue. Quality assessment tool performance may be a further issue, and we addressed this by following a standard methodology for tool development. Not all quality items can have the same relevance and weight, and future research should focus on scoring them creating a threshold for rating quality. Because the items mainly came from two wide-used indexes^{200,201}, demonstrably our tool should be considered to have face validity. Therefore, we are confident that our finding of poverty of SDM information in practice recommendations is trustworthy and merits further consideration.

Inter-examiner reliability should be calculated in systematic reviews as the data extracted should be the same by different reviewers²⁰³. Intra-examiner reliability is a pre-condition for inter-observer reliability, and so was not calculated or reported³¹. In our paper, the inter-examiner reliability score was found to be excellent (ICC = 0.97).

4.3 | Implications

To our knowledge, information and recommendations about SDM in BC CPGs and CSs have not been systematically analysed previously. Neither did we find a tool to evaluate SDM reporting quality. This is surprising because SDM is a legal obligation¹¹⁻¹³ and a key component for high-quality patient-centred cancer care⁶⁻¹⁰.

Breast cancer is the paradigm of the situation where a two-way exchange not only of information but also of treatment preferences is needed to find the best option for a particular patient, as different strategies may show a priori similar advantages and disadvantages but possible outcomes are deeply related to the patient's values and personal situation^{10,203}.

Formal recommendations should promote SDM application in clinical routine practice, but this has proved difficult and slow^{18-21,23,24}. It would require changing attitudes, acquiring new skills, developing specific tools and ensuring an environment where communication and sharing perspectives are valued^{10,21,25-27}. Effective implementation strategies could be underpinned by SDM detailed in CPGs and CSs as these documents should be expected to provide this specific content¹¹⁻¹³. Our work has identified a gap that offers an important contribution in directing further research and debate, including assessment of risk of bias in guidelines. It highlights the need for more objective-specific tools for SDM assessment, evaluation of their psychometric properties and promotion in CPGs and

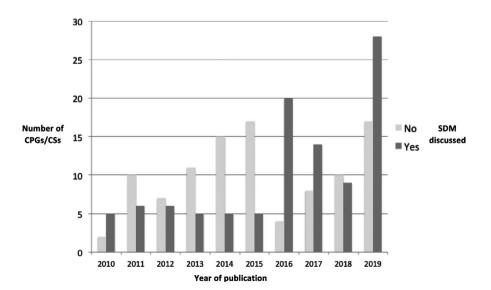


FIGURE 3 Comparison between the year of publication of the guide according to whether or not SDM appearance

CSs for diverse malignancies. Future studies should be required in that direction.

5 | CONCLUSIONS

This systematic review found that BC treatment CPGs and CSs insufficiently addressed SDM. Implementation of this practice is important for high-quality patient-centred cancer care, but lack of knowledge is a known barrier. SDM descriptions and recommendations in CPGs and CSs concerning BC treatment need improvement. SDM was more frequently reported in CPGs and CSs in recent years, but surprisingly it was less often covered in medical journals, a feature that needs attention. In the future, SDM should be suitably explained and encouraged and specific tools should be applied to assess its dealing and promotion in specific cancer treatment CPGs and CSs. Medical journals should play a strong role in promoting SDM in CPGs and CSs they publish in the future.

ACKNOWLEDGEMENTS

We gratefully thank the 'Programa Beatriz Galindo. Modalidad Senior. Ministerio de Ciencia, Innovación y Universidades' for making possible to link the distinguish researcher Khalid S. Khan to the University of Granada.

CONFLICTS OF INTEREST

The study was conducted in Granada, Spain. There are no conflicts of interest.

AUTHOR CONTRIBUTIONS

Each author certifies that he/she has made a direct and substantial contribution to the conception and design of the study, development of the search strategy, the establishment of the inclusion and exclusion criteria, data extraction, analysis and interpretation. MMC was involved in the design of the study, literature search, data collection and analysis, quality appraisal and writing. IMMN was involved in the literature search and data collection. MMD was involved in the design of this study, analysis of data and writing. LM was involved in writing. KSK was involved in the design of this study, conducted the quality appraisal, in the writing, and provided critical revision of the paper. ABC was involved in the design of this study and provided critical revision of the paper. All authors read and provided the final approval of the version to be published.

DATA AVAILABILITY STATEMENT

The authors confirm that the data supporting the findings of this study are available within the article and its supplementary materials.

ORCID

Marta Maes-Carballo https://orcid.org/0000-0002-4852-5100

Aurora Bueno-Cavanillas https://orcid.org/0000-0002-0649-3016

Khalid Saeed Khan https://orcid.org/0000-0001-5084-7312

REFERENCES

- Bray F, Ferlay J, Soerjomataram I, et al. Global cancer statistics 2018: GLOBOCAN estimates of incidence and mortality worldwide for 36 cancers in 185 countries. CA Cancer J Clin. 2018;68(6):394-424.
- World Health Organization. Global Health Observatory. Geneva: World Health Organization; 2019. who.int/gho/database/en/. Accessed December 3, 2019.
- Acebal Blanco M, Alba Conejo E, Alvarez Benito M, et al. Cáncer de mama: proceso asistencial integrado, 3rda edn. Sevilla: Consejería de Salud: 2011.
- Chan CWH, Law BMH, So WKW, et al. Novel strategies on personalized medicine for breast cancer treatment: an update. *Int J Mol Sci.* 2017;18(11):2423.
- Waks AG, Winer EP. Breast cancer treatment: a review. JAMA. 2019;321(3):288-300.
- 6. Soukup T, Lamb BW, Arora S, et al. Successful strategies in implementing a multidisciplinary team working in the care of patients with cancer: an overview and synthesis of the available literature. *J Multidiscip Healthc.* 2018;11:49-61.
- 7. Waljee JF, Hawley S, Alderman AK, et al. Patient satisfaction with treatment of breast cancer: does surgeon specialization matter? *J Clin Oncol*. 2007;25(24):3694-3698.
- Unidades asistenciales del área del cáncer. Estándares y recomendaciones de calidad y seguridad. Madrid, Spain: Ministerio de Sanidad, Servicios Sociales e Igualdad; 2013.
- Levit LBE, Nass S, Ganz P. Delivering High-Quality Cancer Care: Charting a New Course for a System in Crisis. The National Academies Press; 2013.
- Elwyn G, Frosch D, Thomson R, et al. Shared decision making: a model for clinical practice. J Gen Intern Med. 2012;27(10):1361-1367.
- Estado BOd. Ley 41/2002 básica reguladora de la autonomía del paciente y de derechos y obligaciones en materia de información y documentación clínica. BOE. 2002.
- 12. Senate and House of Representatives. *Patient Protection and Affordable Care Act. HR* 3590. Washington, D.C.: Senate and House of Representatives; 2010.
- 13. Department of Health. Equity and Excellence: Liberating the NHS. London, UK: Department of Health; 2010.
- 14. Schoenfeld EM, Mader S, Houghton C, et al. The effect of shared decisionmaking on patients' likelihood of filing a complaint or lawsuit: a simulation study. *Ann Emerg Med.* 2019;74(1):126-136.
- 15. International Shared Decision Making Society. 2018.
- 16. AECC. Estudio de investigación "Necesidades no clínicas de los pacientes con cáncer y sus acompañantes en España: una visión multidisciplinar". La mitad de los pacientes oncológicos no participa en la toma de decisiones sobre su tratamiento. 2018.
- 17. The Patients Association. UK; 2018.
- Legare F, Thompson-Leduc P. Twelve myths about shared decision making. Patient Education and Counseling. 2014;96(3):281-286.
- Savelberg W, Boersma LJ, Smidt M, et al. Does lack of deeper understanding of shared decision making explains the suboptimal performance on crucial parts of it? An example from breast cancer care. Eur J Oncol Nurs. 2019;38:92-97.
- Stacey D, Hill S, McCaffery K, et al. Shared decision making interventions: theoretical and empirical evidence with implications for health literacy. Stud Health Technol Inform. 2017;240:263-283.
- 21. Gillick MR. Re-engineering shared decision-making. *J Med Ethics*. 2015;41(9):785-788.
- 22. Volk RJ, Llewellyn-Thomas H, Stacey D, et al. Ten years of the international patient decision aid standards collaboration: evolution of the core dimensions for assessing the quality of patient decision aids. *BMC Med Inform Decis Mak*. 2013;13(Suppl 2):S1.
- 23. Staveley I, Sullivan P. We need more guidance on shared decision making. *Br J Gen Pract*. 2015;65(641):663-664.

- Légaré FAR, Stacey D, Turcotte S, Kryworuchkolan J, Lyddiatt GA, Politi MC, Thomson R, Elwyn G, Donner-Banzhoff N. Interventions for increasing the use of shared decision making by healthcare professionals. Cochrane Database of Syst Rev. 2018.
- Elwyn G, Frosch DL, Kobrin S. Implementing shared decision-making: consider all the consequences. *Implement Sci.* 2016;11:114.
- Agoritsas T, Heen AF, Brandt L, et al. Decision aids that really promote shared decision making: the pace quickens. BMJ. 2015;350:g7624.
- Elwyn G, Lloyd A, Joseph-Williams N, et al. Option Grids: shared decision making made easier. *Patient Educ Couns*. 2013;90(2):207-212.
- Holmes-Rovner M, Valade D, Orlowski C, et al. Implementing shared decision-making in routine practice: barriers and opportunities. *Health Expect*. 2000;3(3):182-191.
- Moher D, Liberati A, Tetzlaff J, et al. Preferred reporting items for systematic reviews and meta-analyses: the PRISMA Statement. Open Med. 2009;3(3):e123-e130.
- Liberati A, Altman DG, Tetzlaff J, et al. The PRISMA statement for reporting systematic reviews and meta-analyses of studies that evaluate health care interventions: explanation and elaboration. *Ann Intern Med.* 2009;151(4):W65-W94.
- Koo TK, Li MY. A guideline of selecting and reporting intraclass correlation coefficients for reliability research. J Chiropr Med. 2016;15(2):155-163.
- 32. Higgins JTJ. Cochrane Handbook for Systematic Reviews of Interventions (version 6); 2019.
- Zhang BN, Cao XC, Chen JY, et al. Guidelines on the diagnosis and treatment of breast cancer (2011 edition). Gland Surg 2012;1(1):39-61.
- National Health Commission Of The People's Republic Of C. Chinese guidelines for diagnosis and treatment of breast cancer 2018 (English version). Chin J Cancer Res. 2019;31(2):259-277.
- Yamauchi C, Sekiguchi K, Nishioka A, et al. The Japanese Breast Cancer Society Clinical Practice Guideline for radiation treatment of breast cancer, 2015 edition. *Breast Cancer* 2016;23(3):378-390.
- Mukai H, Aihara T, Yamamoto Y, et al. The Japanese Breast Cancer Society Clinical Practice Guideline for systemic treatment of breast cancer. Breast Cancer. 2015;22(1):5-15.
- Mukai H, Noguchi S, Akiyama F, et al. 2013 Clinical practice guidelines (The Japanese Breast Cancer Society): history, policy and mission. *Breast Cancer*. 2015;22(1):1-4.
- Singapore Cancer Network Breast Cancer W. Singapore Cancer Network (SCAN) Guidelines for Adjuvant Trastuzumab Use in Early Stage HER2 Positive Breast Cancer. Ann Acad Med Singapore 2015;44(10):360-7.
- Singapore Cancer Network Breast Cancer W. Singapore Cancer Network (SCAN) Guidelines for Bisphosphonate Use in the Adjuvant Breast Cancer Setting. Ann Acad Med Singapore 2015;44(10):368-378.
- 40. (KCE) Bhkc. Breast Cancer in Women: Diagnosis, Treatment and Follow-up. 2015.
- Cardoso F, Kyriakides S, Ohno S, et al. Early breast cancer: ESMO Clinical Practice Guidelines for diagnosis, treatment and follow-up. Ann Oncol. 2019;30(10):1674.
- Lin NU, Thomssen C, Cardoso F, et al. International guidelines for management of metastatic breast cancer (MBC) from the European School of Oncology (ESO)-MBC Task Force: Surveillance, staging, and evaluation of patients with early-stage and metastatic breast cancer. *Breast*. 2013;22(3):203-210.
- 43. Cardoso F, Loibl S, Pagani O, et al. The European Society of Breast Cancer Specialists recommendations for the management of young women with breast cancer. *Eur J Cancer*. 2012;48(18):3355-3377.
- (AGO) AGO. Diagnosis and treatment of patients with primary and metastatic. Breast Cancer. 2019.

- (AGO) AGO. Lesions of Uncertain Malignant Potential (B3) (ADH, LIN, FEA, Papilloma, Radial Scar). 2019.
- 46. (AGO) AGO. Ductal Carcinoma in Situ. (DCIS). 2019.
- 47. (AGO) AGO. Breast Cancer Surgery Oncological Aspects. 2019.
- 48. (AGO) AGO. Oncoplastic and Reconstructive Surgery. 2019.
- (AGO) AGO. Adjuvant Endocrine Therapy in Pre- and Postmenopausal Patients. 2019.
- 50. (AGO) AGO. Adjuvant Cytotoxic and Targeted Therapy. 2019.
- 51. (AGO) AGO. Neoadjuvant (Primary) Systemic Therapy. 2019.
- 52. (AGO) AGO. Adjuvant Radiotherapy. 2019.
- 53. (AGO) AGO. Therapy Side Effects. 2019.
- 54. (AGO) AGO. Supportive Care. 2019.
- 55. (AGO) AGO. Breast Cancer: Specific Situations. 2019.
- 56. (AGO) AGO. Breast Cancer Follow-Up. 2019.
- 57. (AGO) AGO. Loco-Regional Recurrence. 2019.
- 58. (AGO) AGO. Endocrine and "Targeted" Therapy in Metastatic Breast Cancer. 2019.
- (AGO) AGO. Chemotherapy With or Without Targeted Drugs* in Metastatic Breast Cancer. 2019.
- 60. (AGO) AGO. Osteooncology and Bone. Health. 2019.
- 61. (AGO) AGO. Specific Sites of Metastases. 2019.
- 62. (AGO) AGO.CNS Metastases in Breast Cancer. 2019.
- 63. (AGO) AGO. Complementary Therapy Survivorship. 2019.
- 64. (AGO) AGO. AGO Recommendations for the Diagnosis and Treatment of Patients with Advanced and Metastatic Breast Cancer: Update 2019. 2019.
- 65. (AGO) AGO. Recommendations for the Diagnosis and Treatment of Patients with Early Breast Cancer: Update 2019. 2019.
- Harms W, Budach W, Dunst J, et al. DEGRO practical guidelines for radiotherapy of breast cancer VI: therapy of locoregional breast cancer recurrences. Strahlenther Onkol. 2016;192(4):199-208.
- 67. Sedlmayer F, Sautter-Bihl ML, Budach W, et al. DEGRO practical guidelines: radiotherapy of breast cancer I: radiotherapy following breast conserving therapy for invasive breast cancer. Strahlenther Onkol. 2013;189(10):825-833.
- Wenz F, Sperk E, Budach W, et al. DEGRO practical guidelines for radiotherapy of breast cancer IV: radiotherapy following mastectomy for invasive breast cancer. Strahlenther Onkol. 2014;190(8):705-714.
- Sautter-Bihl ML, Sedlmayer F, Budach W, et al. DEGRO practical guidelines: radiotherapy of breast cancer III-radiotherapy of the lymphatic pathways. Strahlenther Onkol. 2014;190(4):342-351.
- (NCCP) NCCP. Diagnosis, staging and treatment of patients with breast cancer. National Clinical Guideline No. 7. 2015.
- 71. Richtlijnendatabase. Breast Cancer. 2018.
- Mureau MAM. Breast Reconstruction Guideline Working G. Dutch breast reconstruction guideline. J Plast Reconstr Aesthet Surg. 2018;71(3):290-304.
- 73. Nederland IK. Breast Cancer. 2012.
- 74. Fisterra. Cáncer de mama/Breast Cancer. 2019.
- Ayala de la Pena F, Andres R, Garcia-Saenz JA, et al. SEOM clinical guidelines in early stage breast cancer (2018). Clin Transl Oncol 2019;21(1):18-30.
- Chacon Lopez-Muniz JI, de la Cruz Merino L, Gavila Gregori J, et al. SEOM clinical guidelines in advanced and recurrent breast cancer (2018). Clin Transl Oncol. 2019;21(1):31-45.
- Gavila J, Lopez-Tarruella S, Saura C, et al. SEOM clinical guidelines in metastatic breast cancer 2015. Clin Transl Oncol. 2015;17(12):946-955.
- Gonzalez-Santiago S, Ramon YCT, Aguirre E, et al. SEOM clinical guidelines in hereditary breast and ovarian cancer (2019). Clin Transl Oncol. 2020;22(2):193-200.
- NICE. Abemaciclib with fulvestrant for treating hormone receptor-positive, HER2-negative advanced breast cancer after endocrine the therapy. 2019.

- 80. NICE. Ribociclib with fulvestrant for treating hormone receptor-positive, HER2-negative, advanced breast cancer. 2019.
- NICE. Early and locally advanced breast cancer: diagnosis and management. 2018.
- 82. NICE. Breast cancer. 2011.
- 83. NICE. Familial breast cancer: classification, care and managing breast cancer and related risks in people with a family history of breast cancer. 2013.
- 84. NICE. Breast reconstruction using lipomodelling after breast cancer treatment. 2012.
- NICE. Gene expression profiling and expanded immunohistochemistry tests for guiding adjuvant chemotherapy decisions in early breast cancer management: MammaPrint, Oncotype DDX, X. IHC4 and Mammostrat. 2013.
- NICE. Pertuzumab for the neoadjuvant treatment of HER2positive breast cancer. 2016.
- 87. NICE. Intraoperative tests (RD-100i OSNA system and Metasin test) for detecting sentinel lymph node metastases in breast cancer. 2013.
- 88. Services AH. Breast reconstruction following prophylactic or therapeutic mastectomy for breast cancer. 2017.
- 89. Services AH. Adjuvant systemic therapy for early stage (lymph node negative and lymph node positive) breast cancer. 2018.
- Services AH. Optimal use of taxanes in metastatic breast cancer (MBC). 2013.
- Services AH. Adjuvant radiation therapy for invasive breast cancer. 2015.
- 92. Services AH. Adjuvant radiation therapy for ductal carcinoma in situ. 2015
- 93. Services AH. Neo-adjuvant (pre-operative) therapy for breast cancer general considerations. 2014.
- Health COMo. The Role of Trastuzumab in Adjuvant and Neoadjuvant Therapy in Women with HER2/neu-overexpressing Breast Cancer. 2011.
- Health COMo. Surgical management of early-stage invasive breast cancer. 2015.
- Health COMo. Breast irradiation in women with early stage invasive breast cancer following breast conserving surgery. 2016.
- 97. Health COMo. The role of the taxanes in the management of metastatic breast cancer. 2011.
- 98. Health COMo. Vinorelbine in stage iv breast cancer. 2012.
- 99. Health COMo. The role of aromatase inhibitors in the treatment of postmenopausal women with metastatic breast cancer. 2012.
- Health COMo. Epirubicin, as a single agent or in combination, for metastatic breast cancer. 2011.
- Health COMo. Adjuvant taxane therapy for women with early-stage, invasive breast cancer. 2011.
- Health COMo. Adjuvant systemic therapy for node-negative breast cancer. 2011.
- Health COMo. Adjuvant ovarian ablation in the treatment of premenopausal women with early stage invasive breast cancer. 2010.
- 104. Health COMo. The role of gemcitabine in the management of metastatic breast cancer. 2011.
- Health COMo. The role of trastuzumab (herceptin) in the treatment of women with Her2/neu-overexpressing metastatic breast cancer. 2010.
- 106. Health COMo. Capecitabine in stage IV breast cancer. 2011.
- Health COMo. The role of her2/neu in systemic and radiation therapy for women with breast cancer. 2012.
- Health COMo. Locoregional therapy of locally advanced breast cancer (LABC). 2014.
- Health COMo. The role of taxanes in neoadjuvant chemotherapy for women with non-metastatic breast cancer. 2011.
- 110. Health COMo. Optimal systemic therapy for early female breast cancer. 2014.

- 111. Health COMo. Use of adjuvant bisphosphonates and other bone-modifying agents in breast cancer. 2016.
- 112. Health COMo. The Role of Aromatase Inhibitors in Adjuvant Therapy for Postmenopausal Women with Hormone Receptorpositive Breast Cancer. 2012.
- 113. (ABS) AoBs. Margin width in breast conservation Surgery. 2015.
- 114. (ABS) AoBs. Antibiotic prophylaxis In breast surgery. 2015.
- (ABS) AoBs. Management of the malignant axilla in early breast cancer. 2015.
- 116. (ABS) AoBs. Breast operation note Documentation. 2015.
- 117. (ABS) AoBs. Update on optimal duration of adjuvant antihormonal therapy. 2015.
- Association of Breast surgery (ABS) BAOP, Reconstructive and Aesthetic Surgeons (BAPRAS). Oncoplastic breast reconstruction. 2012
- Association of Breast surgery (ABS) BAOP, Reconstructive and Aesthetic Surgeons (BAPRAS). Acellular dermal matrix (ADM) assisted breast reconstruction procedures. 2012.
- Taskforce SC. Breast Cancer Clinical Quality Performance Indicators, 2016.
- 121. (SING) SIGN. Treatment of primary breast cancer. 2013.
- 122. Associations JGfBS. Lipomodelling Guidelines for Breast Surgery.
- 123. (ASBS) ASoBS. Performance and Practice Guidelines for the Use of Neoadjuvant Systemic Therapy in the Management of Breast Cancer. 2017.
- (ASBS) ASOBS. Performance and Practice Guidelines for Mastectomy. 2014.
- (ASBS) ASoBS. Performance and Practice Guidelines for Breast-Conserving Surgery/Partial Mastectomy. 2014.
- (ASBS) ASoBS. Performance and Practice Guidelines for Axillary Lymph Node Dissection in Breast Cancer Patients. 2014.
- (ASBS) ASoBS. Performance and Practice Guidelines for Sentinel Lymph Node Biopsy in Breast Cancer Patients. 2014.
- 128. Lee BT, Agarwal JP, Ascherman JA, et al. Evidence-Based clinical practice guideline: autologous breast reconstruction with DIEP or Pedicled TRAM Abdominal Flaps. *Plast Reconstr Surg.* 2017;140(5):651e-664e.
- Visvanathan K, Fabian CJ, Bantug E, et al. Use of endocrine therapy for breast cancer risk reduction: ASCO Clinical Practice Guideline Update. J Clin Oncol. 2019;37(33):3152-3165.
- 130. Recht A, Comen EA, Fine RE, et al. Postmastectomy Radiotherapy: An American Society of Clinical Oncology, American Society for Radiation Oncology, and Society of Surgical Oncology Focused Guideline Update. Pract Radiat Oncol. 2017;6(6):e219-e234.
- 131. Smith TJ. Breast cancer surveillance guidelines. *J Oncol Pract*. 2013;9(1):65-67.
- 132. Denduluri N, Somerfield MR, Giordano SH. Selection of Optimal Adjuvant Chemotherapy and Targeted Therapy for Early Breast Cancer: ASCO Clinical Practice Guideline Focused Update Summary. J Oncol Pract. 2018;14(8):508-510.
- 133. Giordano SH, Temin S, Davidson NE. Systemic therapy for patients with advanced human epidermal growth factor receptor 2-positive breast cancer: ASCO Clinical Practice Guideline Update Summary. J Oncol Pract. 2018;14(8):501-504.
- Ramakrishna N, Temin S, Lin NU. Recommendations on disease management for patients with advanced human epidermal growth factor receptor 2-positive breast cancer and brain metastases: ASCO Clinical Practice Guideline Update Summary. J Oncol Pract. 2018;14(8):505-507.
- Lyman GH, Bohlke K, Cohen L. Integrative Therapies During and After Breast Cancer Treatment: ASCO Endorsement of the SIO Clinical Practice Guideline Summary. J Oncol Pract. 2018;14(8):495-499.

- 136. Partridge AH, Rumble RB, Carey LA, et al. Chemotherapy and targeted therapy for women with human epidermal growth factor receptor 2-negative (or unknown) advanced breast cancer: American Society of Clinical Oncology Clinical Practice Guideline. J Clin Oncol. 2014;32(29):3307-3329.
- 137. Van Poznak C, Somerfield MR, Barlow WE, et al. Role of bone-modifying agents in metastatic breast cancer: an American society of clinical oncology-cancer care Ontario focused guideline update. J Clin Oncol. 2017;35(35):3978-3976.
- 138. Wolff AC, Hammond ME, Hicks DG, et al. Recommendations for human epidermal growth factor receptor 2 testing in breast cancer: American Society of Clinical Oncology/College of American Pathologists clinical practice guideline update. *J Clin Oncol*. 2013;31(31):3997-4013.
- Khatcheressian JL, Hurley P, Bantug E, et al. Breast cancer follow-up and management after primary treatment: American Society of Clinical Oncology clinical practice guideline update. *J Clin Oncol.* 2013;31(7):961-965.
- Burstein HJ, Lacchetti C, Griggs JJ. Adjuvant endocrine therapy for women with hormone receptor-positive breast cancer: ASCO Clinical Practice Guideline Focused Update. J Oncol Pract. 2019:15(2):106-107.
- 141. Henry NL, Somerfield MR, Abramson VG, et al. Role of patient and disease factors in adjuvant systemic therapy decision making for early-stage, operable breast cancer: American society of clinical oncology endorsement of cancer care Ontario guideline recommendations. J Clin Oncol. 2016;34(19):2303-2311.
- 142. (ASCO) ASoCO. Use of Adjuvant Bisphosphonates and Other Bone-Modifying Agents in Breast Cancer: A Cancer Care Ontario and American Society of Clinical Oncology Clinical Practice Guideline. 2017.
- 143. Krop I, Ismaila N, Stearns V. Use of biomarkers to guide decisions on adjuvant systemic therapy for women with early-stage invasive breast cancer: American Society of Clinical Oncology Clinical Practice Focused Update Guideline Summary. J Oncol Pract. 2017;13(11):763-766.
- 144. Van Poznak C, Harris LN, Somerfield MR. Use of biomarkers to guide decisions on systemic therapy for women with metastatic breast cancer: American Society of Clinical Oncology Clinical Practice Guideline. J Oncol Pract. 2017;11(6):514-516.
- 145. Griggs JJ, Somerfield MR, Anderson H, et al. American Society of Clinical Oncology endorsement of the cancer care Ontario practice guideline on adjuvant ovarian ablation in the treatment of premenopausal women with early-stage invasive breast cancer. J Clin Oncol. 2011;29(29):3939-3942.
- 146. Hammond ME, Hayes DF, Wolff AC, et al. American society of clinical oncology/college of american pathologists guideline recommendations for immunohistochemical testing of estrogen and progesterone receptors in breast cancer. J Oncol Pract. 2010;6(4):195-197.
- Visvanathan K, Hurley P, Bantug E, et al. Use of pharmacologic interventions for breast cancer risk reduction: American Society of Clinical Oncology clinical practice guideline. *J Clin Oncol*. 2013;31(23):2942-2962.
- 148. Rugo HS, Rumble RB, Macrae E, et al. Endocrine therapy for hormone receptor-positive metastatic breast cancer: American Society of Clinical Oncology Guideline. J Clin Oncol. 2016;34(25):3069–3103.
- NCCN. Invasive Breast Cancer. Basic resources. Version 1.2019.
 2019.
- 150. NCCN. Invasive Breast Cancer. Core resources. Version 1.2019. 2019.
- NCCN. NCCN. Invasive Breast Cancer. Enhanced resources. Version 1.2019. 2019.

- 152. NCCN. NCCN Evidence Blocks. Version 1.2019. 2019.
- 153. NCCN. Breast Cancer. Version 3.2018. 2019.
- 154. Malaysia MoH. Management of Breast Cancer (2nd Edition). 2010.
- 155. Government A. Influencing best practice in breast cancer. 2016.
- Australia C. Recommendations for staging and managing the axilla.
 2011.
- 157. Australia C. Recommendations for use of hypofractionated radiotherapy for early operable breast cancer. 2011.
- 158. Australia C. Recommendations for use of Biphosphonates. 2011.
- 159. Australia C. Recommendations for the management of early breast cancer in women with an identified BRCA1 or BRCA2 gene mutation or at high risk of a gene mutation. 2014.
- Chile MdSd. Guía de Práctica Clínica AUGE Cáncer de Mama.
 2015
- Colombia INd. Guía de práctica clínica (GPC) para la detección temprana, tratamiento integral, seguimiento y rehabilitación del cáncer de mama. 2017.
- Institution IHCA. Guía de Práctica Clínica del Tratamiento para el Cáncer de Mama. 2011.
- 163. IETSI. Guía de Práctica Clínica para el Tratamiento del Cáncer de Mama. 2017.
- 164. Venezuela SAd. Guía para el Cáncer de Mama en Venezuela. 2015.
- 165. Zealand MoHfN. Management of Early Breast Cancer. 2014.
- Wockel A, Albert US, Janni W, et al. The screening, diagnosis, treatment, and follow-up of breast cancer. Dtsch Arztebl Int. 2018;115(18):316-323.
- Gil-Gil MJ, Martinez-Garcia M, Sierra A, et al. Breast cancer brain metastases: a review of the literature and a current multidisciplinary management guideline. Clin Transl Oncol. 2014;16(5):436-446.
- 168. Cirugía AEd. Cirugía de la Mama. 2017.
- 169. Alliance BEAGNC. NCA Breast Cancer Clinical Guidelines. 2019.
- 170. (BCMA) BCMA. Breast Cancer: Management and Follow-Up. 2013.
- (WMCA) WMEAGfBC. Clinical Guidelines for the Management of Breast Cancer. 2016.
- 172. Rica CdMyCdC. Consenso costarricense sobre prevención, diagnóstico y tratamiento del cáncer mamario. 2016.
- México SdSd. Consenso Mexicano sobre diagnóstico y tratamiento del cáncer mamario. 2019.
- 174. Xu B, Hu X, Jiang Z, et al. National consensus in China on diagnosis and treatment of patients with advanced breast cancer. Ann Transl Med. 2015;3(17):242.
- 175. Parikh PM, Gupta S, Dawood S, et al. ICON 2013: practical consensus recommendations for hormone receptor-positive Her2-negative advanced or metastatic breast cancer. *Indian J Cancer*. 2014;51(1):73-79.
- 176. Somashekhar SP, Agarwal G, Deo SVS et al Indian solutions for indian problems-association of breast surgeons of India (ABSI) practical consensus statement, recommendations, and guidelines for the treatment of breast cancer in India. *Indian J Surg.* 2017;79(4):275-285.
- 177. (ICMR) ICoMR. Consensus document for management of breast cancer. 2016.
- Cardoso F, Senkus E, Costa A, et al. 4th ESO-ESMO International Consensus Guidelines for Advanced Breast Cancer (ABC 4)dagger. Ann Oncol. 2018;29(8):1634-1657.
- 179. Gnant M, Harbeck N, Thomssen C. St. Gallen/Vienna 2017: A Brief summary of the consensus discussion about escalation and de-escalation of primary breast cancer treatment. *Breast Care (Basel)*. 2017;12(2):102-107.
- 180. Offersen BV, Boersma LJ, Kirkove C, et al. ESTRO consensus guideline on target volume delineation for elective radiation therapy of early stage breast cancer, version 1.1. Radiother Oncol. 2016;118(1):205-208.

- Paluch-Shimon S, Pagani O, Partridge AH, et al. ESO-ESMO 3rd international consensus guidelines for breast cancer in young women (BCY3). Breast. 2017;35:203-217.
- 182. Juozaityte E, Aleknavicius E, Janciauskiene R, et al. Guidelines for diagnostics and treatment of aromatase inhibitor-induced bone loss in women with breast cancer: a consensus of Lithuanian medical oncologists, radiation oncologists, endocrinologists, and family medicine physicians. *Medicina (Kaunas)*. 2014;50(4):197-203.
- 183. Colomer R, Aranda-Lopez I, Albanell J, et al. Biomarkers in breast cancer: A consensus statement by the Spanish Society of Medical Oncology and the Spanish Society of Pathology. Clin Transl Oncol. 2018;20(7):815-826.
- Manitoba C. Provincial consensus recommendations for adjuvant systemic therapy for breast cancer. Cancer Guidelines Database. 2017
- 185. Radiologist TRCo. Postoperative radiotherapy for breast cancer: UK consensus statements. *RCR Consensus*. 2016.
- (ASBS) ASoBS. Consensus Guideline on Accelerated Partial Breast Irradiation. 2018.
- 187. (ASBS) ASoBS. Consensus Guideline on the Use of Transcutaneous and Percutaneous Ablation for the Treatment of Benign and Malignant Tumors of the Breast. 2018.
- 188. (ASBS) ASoBS. Consensus Guideline on the Management of the Axilla in Patients With Invasive/In-Situ Breast Cancer. 2019.
- (ASBS) ASoBS. Consensus Guideline on Breast Cancer Lumpectomy Margins. 2017.
- (ASBS) ASoBS. Consensus Guideline on Concordance Assessment of Image-Guided Breast Biopsies and Management of Borderline or High-Risk Lesions. 2016.
- 191. Boughey JC, Attai DJ, Chen SL, et al. Contralateral Prophylactic Mastectomy (CPM) Consensus Statement from the American Society of Breast Surgeons: Data on CPM Outcomes and Risks. Ann Surg Oncol. 2016;23(10):3100-3105.
- (ASBS) ASoBS. Consensus Guideline on Venous Thromboembolism
 (VTE) Prophylaxis for Patients Undergoing Breast Operations.
 ASBS Consensus. 2011.
- 193. Tom MC, Joshi N, Vicini F, et al. The American Brachytherapy Society consensus statement on intraoperative radiation therapy. *Brachytherapy*. 2019;18(3):242-257.
- 194. Hepel JT, Arthur D, Shaitelman S, et al. American Brachytherapy Society consensus report for accelerated partial breast irradiation using interstitial multicatheter brachytherapy. *Brachytherapy*. 2017;16(5):919-928.
- Hunt KK, Euhus DM, Boughey JC, et al. Society of Surgical Oncology Breast Disease Working Group Statement on Prophylactic (Risk-Reducing) Mastectomy. Ann Surg Oncol. 2017;24(2):375-397.
- 196. Morrow M, Van Zee KJ, Solin LJ, et al. Society of Surgical Oncology-American Society for Radiation Oncology-American

- Society of Clinical Oncology Consensus Guideline on Margins for Breast-Conserving Surgery With Whole-Breast Irradiation in Ductal Carcinoma in Situ. *Pract Radiat Oncol.* 2016;6(5):287-295.
- 197. Moran MS, Schnitt SJ, Giuliano AE, et al. Society of Surgical Oncology-American Society for Radiation Oncology consensus guideline on margins for breast-conserving surgery with whole-breast irradiation in stages I and II invasive breast cancer. *Int J Radiat Oncol Biol Phys.* 2014;88(3):553-564.
- 198. Buchholz TA, Somerfield MR, Griggs JJ, et al. Margins for breast-conserving surgery with whole-breast irradiation in stage I and II invasive breast cancer: American Society of Clinical Oncology endorsement of the Society of Surgical Oncology/ American Society for Radiation Oncology consensus guideline. J Clin Oncol. 2014;32(14):1502-1506.
- Dawood S, Merajver SD, Viens P, et al. International expert panel on inflammatory breast cancer: consensus statement for standardized diagnosis and treatment. Ann Oncol. 2011;22(3):515-523.
- Chen Y, Yang K, Marusic A, et al. A Reporting Tool for Practice Guidelines in Health Care: The RIGHT Statement. Ann Intern Med. 2017;166(2):128-132.
- Brouwers MC, Kerkvliet K, Spithoff K, et al. The AGREE Reporting Checklist: a tool to improve reporting of clinical practice guidelines. BMJ. 2016;352:i1152.
- 202. M HG. How to write a paper (3er edition). BMJ Book. 2013.
- 203. Wieringa TH, Kunneman M, Rodriguez-Gutierrez R, et al. A systematic review of decision aids that facilitate elements of shared decision-making in chronic illnesses: a review protocol. Syst Rev. 2017;6(1):155.

SUPPORTING INFORMATION

Additional supporting information may be found online in the Supporting Information section.

How to cite this article: Maes-Carballo M, Muñoz-Núñez I, Martín-Díaz M, Mignini L, Bueno-Cavanillas A, Khan KS. Shared decision making in breast cancer treatment guidelines: Development of a quality assessment tool and a systematic review. *Health Expect*. 2020;00:1–20. https://doi.org/10.1111/hex.13112