THE ArDM EXPERIMENT*

M. Harańczyk^h, C. Amsler^b, A. Badertscher^a, V. Boccone^b
N. Bourgeois^k, A. Bueno^c, M.C. Carmona-Benitez^c
M. Chorowski^g, W. Creus^b, A. Curioni^a, E. Daw^f, U. Degunda^a
A. Dell'Antone^b, M. Dröge^a, L. Epprecht^a, C. Haller^a
S. Horikawa^a, L. Kaufmann^a, J. Kisielⁱ, L. Knecht^a
M. Laffranchi^a, J. Lagoda^e, C. Lazzaro^a, P. Lightfoot^f
J. Lozano^c, D. Lussi^a, G. Maire^k, S. Maniaⁱ, A. Marchionni^a
K. Mavrokoridis^j, A. Melgarejo^c, P. Mijakowski^e, G. Natterer^a
S. Navas-Concha^c, P. Otiougova^b, A. Piotrowska^g, J. Poliński^g
M. De Prado^d, P. Przewłocki^e, S. Ravat^k, C. Regenfus^b
F. Resnati^a, M. Robinson^f, J. Rochet^b, L. Romero^d, E. Rondio^e
A. Rubbia^a, L. Scotto-Lavina^b, N. Spooner^f, T. Viant^a
A. Trawiński^e, J. Ulbricht^a, A. Zalewska^h

^aETH Zurich, Switzerland ^bZurich University, Switzerland ^cUniversity of Granada, Spain ^dCIEMAT, Spain

^eA. Sołtan Institute for Nuclear Studies, Warszawa, Poland f University of Sheffield, United Kingdom g Wrocław University of Technology, Wrocław, Poland h H. Niewodniczański Institute of Nuclear Physics PAN, Kraków, Poland i University of Silesia, Katowice, Poland j University of Liverpool, United Kingdom k CERN, Switzerland

(Received May 14, 2010)

The aim of the ArDM project is the development and operation of a one ton double-phase liquid argon detector for direct Dark Matter searches. The detector measures both the scintillation light and the ionization charge from ionizing radiation using two independent readout systems. This paper briefly describes the detector concept and presents preliminary results from the ArDM R&D program, including a 3 l prototype developed to test the charge readout system.

PACS numbers: 95.35.+d

^{*} Presented at the Cracow Epiphany Conference on Physics in Underground Laboratories and Its Connection with LHC, Cracow, Poland, January 5–8, 2010.

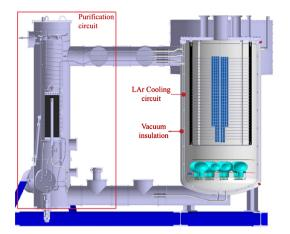
1. Introduction

Understanding the nature of Dark Matter is a key issue in contemporary particle physics and astrophysics. One of the prime candidates are the Weakly Interacting Massive Particles — WIMPs. Most of the Dark Matter models predict that WIMPs interact only gravitationally and weakly with matter, thus forming cold relic halos around massive astronomical objects. Though there is convincing evidence for Dark Matter from cosmology and astronomy, WIMP interactions on ordinary matter are exceedingly rare and therefore direct detection of Dark Matter particles is very difficult and to-date no uncontroversial signal has been discovered [1,2]. From the experimental point of view, noble liquids, such as argon and xenon, are among the best options for large WIMP direct detection experiments. They combine the possibility of reaching ton-scale target masses, low energy threshold (in the keV), and the necessary discrimination power against background. The Argon Dark Matter experiment (ArDM) was initiated in 2004 and is being developed at CERN. The goal of the project is to assemble and operate the 1 ton scale double phase (liquid-gas) argon detector with independent readout of the primary scintillation light and the ionization charge. The principle of design and operation of the ArDM detector is described in Section 2.

2. Design and first test of the ArDM detector

2.1. Detector description

The conceptual design of the ArDM experiment is illustrated in Fig. 1. A vacuum insulated, stainless steel dewar, 200 cm high and 100 cm in diameter, contains a sensitive mass of 850 kg of liquid argon. In order to create a strong uniform electric field along a vertical drift of the length of 120 cm, a Greinacher (Cockroft-Walton) chain keeps the cathode, placed at the bottom of the sensitive region, and the field shaping rings at the proper voltage. Fourteen 8" low background Photo Multiplier Tubes (PMT), suitable for cryogenic operation, are used for light readout. They are placed below the cathode grid. In liquid argon, the scintillation light is produced in a narrow bandwidth around 128 nm, in the VUV region, which is not directly detectable by the PMTs and needs to be wavelength-shifted. The PMTs are coated with TPB (tetraphenylbutadiene) that shifts the wavelength from the VUV to the visible part of the spectrum (420 nm). Most of the direct scintillation light hits the sides of the detector rather than the PMTs, therefore to enhance the light yield the sides of the detector are covered with TPB coated reflectors. The charge readout system is positioned above the liquid surface, in the argon vapor. This system extracts the ion-






Fig. 1. Design and working principle of the double-phase Argon Dark Matter detector.

ization charge from the liquid phase into the vapor phase, provides charge multiplication and finally detects the induced signals on a segmented anode. Charge multiplication is necessary in order to produce a detectable signal over noise for ionizing events with energies as low as few keVs. A multistage system of Large Electron Multipliers (LEM) can provide the necessary thousandfold charge multiplication. This LEM readout system is being developed on a smaller scale in dedicated setup (see Section 3). In order to drift free electrons in liquid argon over lengths of a meter, the concentration of electronegative impurities in liquid argon must be extremely small [3] better than a part per billion (ppb). This level of purity is obtained by recirculating the argon through a custom made copper filter. For the complete description and design details of the ArDM detector see [4,5].

2.2. First test of ArDM with liquid Ar

The ArDM detector was filled with liquid argon for the first time in May 2009. The run lasted for over a month. The light readout system was only partially completed and was deployed with 7 PMTs in place. The goals of this month long run were: test of the cryogenic system (cool down and stable operation), achieve good and stable liquid argon purity, commissioning and stable operation of the available light readout system, provide a preliminary measurement of the light yield, develop data reconstruction and provide data for benchmarking the Monte Carlo simulation. Measurements of the light collection efficiency were performed with two gamma sources, ¹³⁷Cs and ²²Na. Data were taken in a variety of trigger configurations. Figure 2 shows the energy spectrum in units of photoelectrons (p.e.) from the exposure

to ²²Na. The 511 keV gamma rays were externally tagged through detection of the coincident 1274 keV and 511 keV gammas, the latter emitted backto-back, with a NaI counter. From these measurements, a light yield of 0.5 p.e./keV was determined for this partially instrumented detector. Off-line it was determined that the rms noise is approximately 2 p.e. for the 7 PMTs, providing an energy threshold of few keVs. For a preliminary description of the measurements see also [6].

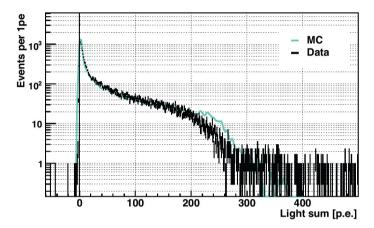


Fig. 2. Energy spectrum from exposure to 511 keV gamma rays (Monte Carlo superimposed).

3. Small setup for charge readout R&D

A 3 l setup dedicated to R&D work for the LEM readout has been built and has been in operation for the past two years [7,8]. It is a scaled down version of the full ArDM detector, with a PMT installed below the cathode, extraction grids at the liquid-vapor interface, LEM for charge multiplication in the Ar vapor and a segmented anode for readout. Charge multiplication happens in the LEM holes, where there is a high enough electric field to start Townsend multiplication [9, 10]. A picture and a sketch of the small LEM-TPC with one stage LEM device is shown in Fig. 3. A LEM is a thick macroscopic hole multiplier manufactured with standard PCB techniques. Several different LEMs have been tested in this setup, differing for their geometrical parameters, manufacturers, or both. Event shown here (Fig. 4) is for a one-stage LEM, 1 mm thick, double-sided copper-clad plate drilled with a regular pattern of 500 μ m diameter holes, with a distance of 800 μ m between the centers of the neighboring holes. The LEM itself is segmented (strips with 6 mm pitch), and after the LEM the charge is readout by a segmented anode, with strips (6 mm pitch) oriented orthogonally with respect to LEM's strips, thus providing X-Y readout.




Fig. 3. Photograph (left) and schematics (right) of the argon LEM-TPC 3 l setup.

This double phase argon LEM-TPC allows the reconstruction of the position of the ionizing event (the value of third coordinate is assigned based on drift time). As an example, Fig. 4 shows a typical cosmic muon track registered during double phase operation.

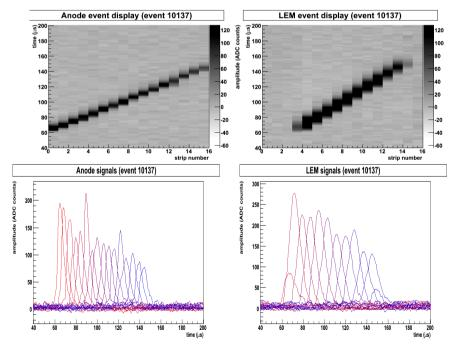


Fig. 4. Typical cosmic muon event.

4. Conclusions and outlook

The ArDM detector has had a first run in Spring 2009, which allowed to test and commission the cryogenic system and a partially completed light readout system. More tests are foreseen for the remaining of year 2010, with the fully completed light readout system in place. The detector will be operated as a full double phase LAr TPC, with a direct readout of the ionization charge. After completion of the R&D and commissioning phase, ArDM will be moved to an underground, low background location to start the Dark Matter science phase. Several underground laboratories are under consideration, among them the SUNLAB laboratory at the Sieroszowice–Polkowice mine in Poland.

REFERENCES

- [1] Y. Mambrini, Acta Phys. Pol. B 41, 1395 (2010), this issue.
- [2] A. Szelc, Acta Phys. Pol. B 41, 1417 (2010), this issue.
- [3] S. Amoruso et al., Nucl. Instrum. Methods **A516**, 68 (2004).
- [4] A. Rubbia, J. Phys. Conf. Ser. 39, 129 (2006) [arXiv:hep-ph/0510320].
- [5] L. Kaufmann, A. Rubbia, Nucl. Phys. Proc. Suppl. 173, 141 (2007).
- [6] Ch. Regenfus, J. Phys. Conf. Ser. 203, 012024 (2010) [arXiv:0912.2962v1].
- [7] A. Badertscher et al., arXiv:0811.3384v1 [physics.ins-det].
- [8] A. Badertscher *et al.*, arXiv:0907.2944v1 [physics.ins-det] [doi:10.1016/j.nima.2009.10.011].
- [9] J. Townsend, Electrons in Gases, Hutchinson, London 1947.
- [10] F. Sauli, Principles of Operation of Multiwire Proportional and Drift Chambers, lectures given in the Academic Training Programme of CERN 1975–1976, Geneve 1977.