

# Departamento de Medicina Preventiva y Salud Pública

# Facultad de Medicina

# Universidad de Granada



UNIVERSITETI I MJEKESISE, TIRANE

**Department of Professional Chemistries and Pharmacognosy** 

**Faculty of Pharmacy** 

University of Medicine, Tirana

# POTENTIALLY INAPPROPRIATE PRESCRIPTION OF DRUGS IN HOSPITALIZED OLDER PATIENTS

Programa de Doctorado en Medicina Clínica y Salud Pública (UGR)

Doctorate in Pharmaceutical Sciences (UMT)

# **DIRECTORES DE LA TESIS**

Aurora Bueno Cavanillas (UGR)

Besnik Jucja (UMT)

Klejda Harasani (Hudhra)

Granada, September 2015

Editor: Universidad de Granada.Tesis Doctorales Autora: Klejda Harasani (Hudhra) ISBN: 978-84-9125-344-0 URI: http://hdl.handle.net/10481/41153



La doctoranda, Klejda Harasani (Hudhra), y los directores de la tesis Aurora Bueno Cavanillas y Besnik Jucja, garantizamos, al firmar esta tesis doctoral, que el trabajo ha sido realizado por la doctoranda bajo la dirección de los directores de la tesis y hasta donde nuestro conocimiento alcanza, en la realización del trabajo, se han respetado los derechos de otros autores a ser citados, cuando se han utilizado sus resultados o publicaciones.

Granada, 4 de Septiembre de 2015

Director/es de la Tesis

Doctoranda

Fdo: Aurora Bueno Cavanillas

Fdo: Klejda Harasani (Hudhra)

Fdo: Besnik Jucja

# ACKNOWLEDGMENTS

I thank everyone who supported me and made possible the realization of this work, in particular:

My thesis supervisors, Professor Aurora Bueno Cavanillas and Professor Besnik Jucja. To Aurora Bueno Cavanillas for her unwavering dedication to this work, for her trust and guidance in my first steps in research, and for being a model of professional and personal perfection; working with her has been a privilege and honor. To Besnik Jucja, a fundamental pillar of the Faculty of Pharmacy, for being a great source of knowledge and wisdom and for all his encouragement and unconditional support.

To the professors of the Faculty of Pharmacy in the University of Medicine, Tirana for all the professional and personal moments lived together.

To the professors and staff of the Department of Preventive Medicine and Public Health in the University of Granada, José Juan Jiménez Moleón, Pablo Lardelli Claret, Eladio Jiménez-Mejías, Carmen Amezcua Prieto, Rocio Olmedo Requena, Virginia Martínez-Ruiz, Anne Mary Lewis Mikhael and Isabel Salazar for making me feel at home during my stay as a researcher in Spain.

To my dear friend Manme for sharing wonderful moments together travelling all around and for being such a fighter always with a smile.

A special thank to my parents and my sister Delina, for all the support and affection they have given me. To my husband Arben, for showing me love, understanding and closeness even in difficult times.

# ABBREVIATIONS

CKD Chronic Kidney Disease CNS Central Nervous System COPD Chronic Obstructive Pulmonary Disease **CVD** Cerebrovascular Disease DALY Disability-Adjusted Life Years DRG Diagnose Related Group **DRP Drug Related Problems ED** Emergency Department EHR Electronic Health Record HRQOL Health Related Quality of Life MBDS Minimum Basic Data Set MD Medical Doctor MEPS Medical Expenditure Panel Survey NSAIDs Non Steroid Anti Inflammatory Drugs PAD Peripheral Arterial Disease PIM Potentially Inappropriate Medication **PIP** Potentially Inappropriate Prescriptions **PPO Potential Prescribing Omissions RCT** Randomized Controlled Trials SSRIs Selective Serotonin Reuptake Inhibitors STOPP Screening Tool of Older Persons' Prescriptions START Screening Tool to Alert doctors to the Right Treatment WHO World Health Organization

INDEX

# Contents

INTRODUCTION	13
1. Ageing	15
1.1 Older people definition	15
1.2 Demographic trends	15
1.3 Health problems in the older population	18
1.4 Pharmacokinetic and pharmacodynamic changes	20
1.5 Health and Social Needs	23
2. Polypharmacy	24
2.1 Definition	24
2.2 Health and economic impact	25
2.3 Factors associated with polypharmacy - including ageing	31
3. Potentially Inappropriate Prescriptions (PIP)	31
3.1 Concept	31
3.2 Alternatives to measure PIP	33
3.3 Advantages and Disadvantages of the tools used to measure PIP	35
3.4 Economic impact of PIP	45
3.5 Epidemiology (Frequency and Characteristics of PIP)	45
3.6 Factors associated with PIP	49
3.7 Interventions to reduce PIP	50
4. Hospital discharge	51
4.1 PIP and hospital discharge	51
OBJECTIVES	55
MATERIAL AND METHOD	58
1. Study design	60
2. Reference population	60
3. Inclusion criteria	60
4. Exclusion criteria	60
5. Study population	60
6. Information Sources	61
7. Collection of information	62
8. Study variables	63

9. Data analysis	72
RESULTS	73
1. Description of the study population	75
2. Results according to specific objectives	79
DISCUSSION	94
1. Discussion of the study methodology	96
1.1 Study design	96
1.2 Representativity of the study population	96
1.3 Quality of the collected information	96
2. Discussion of the study results	96
2.1 Frequency of PIP	96
2.2 Factors associated with PIP	98
2.3 Polypharmacy and PIP	100
2.4 PIP and health outcomes	101
2.5 Strength and weaknesses	102
2.6 The challenge of PIP reduction and some recommendations	103
3. Future perspectives / Application to the Albanian context	105
CONCLUSIONS	107
REFERENCES	111
LIST OF FIGURES	140
LIST OF TABLES	143
ANNEXES	146
1. Beers 2012 criteria	148
2. STOPP-START criteria (2008)	167
3. Albanian version of STOPP-START criteria (2008)	173
4. List of publications	182

# **INTRODUCTION**

## 1. Ageing

#### **1.1 Older people definition**

People everywhere are living longer, according to the "World Health Statistics 2014" published by the World Health Organization (WHO).

So far, there is not a worldwide specific age threshold for the definition of "older people". Despite this, the majority of scientists and sociologists accept the retirement age as an appropriate dividing line between adults and the elderly [1]. According to Gorman, chronological time plays a key role in the developed world but in many developing countries old age is seen to begin at the point when active contribution is no longer possible [2].

The World Health Organization defines an older person as "a person who has reached a certain age that varies among countries but is often associated with the age of normal retirement" [3].

This definition has changed and it is constantly changing with the transforming demographic profile of the world's population towards old age. Two definitions are accepted recently regarding "the geriatric patient" compiled by the German Association of Geriatrics: 1) multiple pathologies typical for the elderly\* and age 70 years or more; 2) age  $\geq 80$  years and increased vulnerability assocated with age (eg. because of the occurrence of complications and sequelae, the risk of chronicity and the increased risk of loss of autonomy with deterioration of self-help status) [4,5].

\* when at least 2 of the following 14 characteristic complexes exist simultaneously in a patient: Immobility, tendency to fall and dizziness, cognitive deficits, incontinence, pressure ulcers, missing and deficient nutrition, disturbances in fluid and electrolyte balance, depression or anxiety disorders, chronic pain, sensibility disturbances, reduced capacity, strong visual or hearing impairment, medication problems, high risk for complications.

### **1.2 Demographic trends**

According to a report by the United Nations, the global share of older people (aged 60 years or over) increased from 9.2% in 1990 to 11.7% in 2013 and will continue to

grow, reaching 21.1% by 2050. These figures are much higher in the developed countries; the proportion of older people rose to 23% in 2013 and is expected to reach 32 per cent in 2050. Information available for 45 European countries in 2012 showed that the male retirement age was more than 65 years only in Iceland, Norway and Italy, it was exactly 65 years in 25 countries, and between 60 and 64 years in 17 countries. For women, the retirement age was most commonly, between 60 years and 64 years [6].

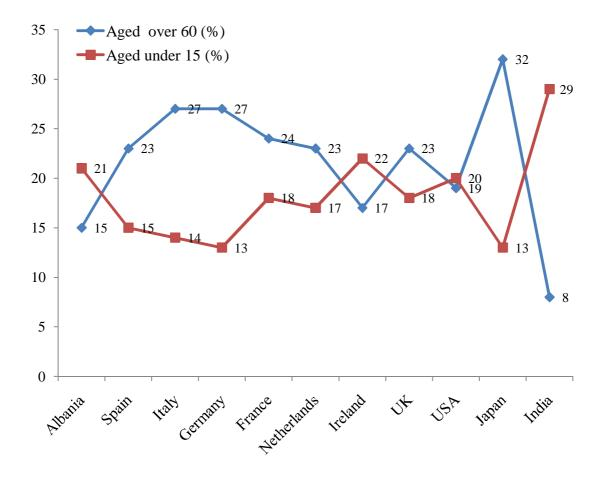
Globally, from 1990 to 2012, life expectancy at age 60 increased from 16.6 years to 18.5 years for men and from 19.7 years to 21.5 years for women. The increase in life expectancy was higher in high-income countries. Better management of risk factors for cardiovascular diseases and declining rates of smoking are the major contributors to increased life expectancy in developed countries [7]. The efforts on the management of noncommunicable diseases have resulted in higher life expectancy, mainly due to decreased mortality from heart diseases.

The reduced mortality in children under 5 years of age, improved maternal health, the decline of new HIV infections (33% between 2001 and 2012), the decrease of the incidence of malaria, tuberculosis and tropical diseases, and the larger access to essential medicines in developing countries are other factors leading to higher life expectancy, as reported by The United Nations Millennium Development Goals [8].

It is estimated that globally by 2050, there will be the same number of old as young in the world, with 2 billion people aged 60 or over and another 2 billion under age 15, each group accounting for 21% of the world's population [9].

Extracting data from the last WHO statistics, we built a graphic that compares the percentage of the population aged over 60 years and the one aged under 15 years old among various countries of the world (Figure 1). It can be clearly seen that in the majority of the represented countries, the proportion of the population aged over 60 years old outweighs the proportion of the population aged under 15 years old. The difference between the older and younger population is higher for Japan, respectively 32% and 13%. In the USA, the % of both groups is approximately the same (19% and 20%), whereas Albania, Ireland and India have more people aged under 15 years than people aged over 60 years old. Particularly in India, 29% of the population is aged less than 15 years and just 8% is aged more than 60 years old.

Figure 1. Comparison of the proportion of the population aged over 60 years and under 15 years old in various countries



In Spain, according to the World Health Statistics published by WHO, life expectancy at birth in 2012 was 82 years old, with a notable difference among men and women (79 years for men versus 85 years for women). For Albania, this figure is 74 years old with a slighter difference among men and women (73 years for men versus 75 years for women) [10]. Spain has the second-highest life expectancy in the world among women, surpassed only by Japan (87 years) [11]. Table 1 shows the top ten countries regarding life expectancy at birth for men and women in 2012.

Table 1. Life expectancy at birth for men and women in top ten countries (2012)

wich		
Rank	Country	Life expectancy
		at birth
1	Iceland	81,2
2	Switzerland	80,7
3	Australia	80,5
4	Israel	80,2
5	Singapore	80,2
6	New Zealand	80,2
7	Italy	80,2
8	Japan	80,0
9	Sweden	80,0
10	Luxembourg	79,7

Men

Rank	Country	Life expectancy
Runk	Country	at birth
1	Japan	87,0
2	Spain	85,1
3	Switzerland	85,1
4	Singapore	85,1
5	Italy	85,0
6	France	84,9
7	Australia	84,6
8	Korea	84,6
9	Luxembourg	84,1
10	Portugal	84,0

Women

Another main characteristic of population ageing is the continuous ageing of the older population itself. Increasing numbers of centenarians and the oldest old (often defined as people aged more than 85 years old) account for higher levels of disability that require long term care (nursing homes, residential care, long-stay hospitals, community care and assisted living). Other implications deriving from the oldest old population growth are: the higher health care costs needed to manage disability, the necessity for higher retirement incomes to cover longer time periods, changes in intergenerational relation patterns.

The economic impact of this demographic trend is enormous, especially due to the decline in the proportion of the workforce and the increasing demand for resources to sustain children and older people [9-12].

## **1.3 Health problems in the older population**

Population aging has become a global issue as older people are more likely to develop multiple diseases, visit different hospitals and receive many screening tests and prescriptions simultaneously. Therefore, this poses a challenge toward the realization of a better aged society, emphasizing the importance of adequate health care [13].

Older people are more prone to chronic diseases and other conditions such as dementia, Alzheimer, Parkinson, arthritis, osteoporosis, cancer, coronary diseases etc., thus increasing the need for treatment with drugs. Chronic diseases do not resolve spontaneously and despite the treatment received, they are generally not cured completely [14].

The metabolic syndrome is a highly prevalent condition in the older people population (45% in individuals aged 60–69). This syndrome is present when patients have at least 3 of 5 chronic conditions: obesity, hypertriglyceridemia, low-serum high-density lipoprotein (HDL), hypertension, and glucose intolerance. It is proved its association with increased risk of cardiovascular disease and all cause mortality [15, 16].

Cognitive changes also go along with normal ageing; in particular some memory, language, executive function abilities and processing speed [17].

Approximately 9% of people aged 65 years or older suffer from dementia, a syndrome which is characterized by cognitive or memory impairments. It typically involves loss of memory, inability to recognize or identify objects and to execute adequate motor activities, difficulties in the comprehension and use of words. Alzheimer's disease is the most common cause of dementia and may account for about 70% of cases. The WHO recognized dementia as one of the major causes of disability and dependency among older people with multiple physical, psychological, social and economical impacts on society [18, 19].

A recent study conducted in Spain concluded that the number of chronic comorbidities was associated to poorer quality of life and disability, with depression, anxiety and stroke having the greatest impact [20].

Despite the persistent increase in the average life expectancy of European citizens (about 0.25 years annually), no change has been observed recently in the number of healthy life years. Chronic diseases still remain the principal cause of unhealthy life years in older people. For EU member states, the disease burden of non-communicable diseases (including major chronic conditions) expressed in disability-adjusted life years (DALY) was 82% in 2010. The main conditions contributing to this figure were: cardiovascular and circulatory diseases (about 24% of DALY),

cancer (15%), musculoskeletal disorders (12%), mental disorders (10%), neurological disorders such as Alzheimer, dementia, Parkinson and multiple sclerosis (4%), chronic respiratory diseases (4%) and diabetes (2%). It is predicted that the burden of disease will continue to grow in the coming years because of the high prevalence of

risk behaviours (alcohol and tobacco use, less physical activity, unhealthy diet) and the ageing of the European population [21, 22].

During the last decades, huge progress and innovations have been made in the medical field leading to advances in the diagnosis and treatment of most pathological conditions. These include the elucidation of the pathogenic mechanisms of various care and pharmaceutical innovations. However, the full comprehension of the aging process still remains a challenge [23].

Ageing is clearly associated with pharmacokinetic and pharmacodynamics changes in older patients, which can alter drug metabolism and increase their vulnerability when exposed to different treatments. The reluctance in recruiting older people to participate in clinical trials leads to lack of information regarding the real benefit/risk ratio of pharmacotherapy in this particular group [24]. This constitutes a limitation to the current knowledge on drug safety in older people populations. For this reason, the prescription of new drugs should always be the result of a careful consideration, taking into account patient's comorbidity, its cognitive and functional limitations, polypharmacy and potential adverse events. The old but still valuable ethical principle of non-maleficence "Primum non nocere!" (First do no harm!), compels the prescriber to consider if the risk of harm outweighs the prospect of benefit [24, 25].

#### 1.4 Pharmacokinetic and pharmacodynamic changes

The physiological and morphological transformations which are common in the elderly are linked with considerable changes in the pharmacokinetics and pharmacodynamics of drugs in this particular group [26, 27]. The progressive decline in the functional reserve of various organs can influence drug disposition, leading to important clinical implications in older patients. Along with advanced age, an increase in body fat and a decrease in lean mass and total body water are observed [28, 29]. That is why the distribution volume of hydrophilic drugs is decreased in older people, whereas that of lipophilic drugs is augmented.

Moreover, the time-related loss of functional units (e.g. alveoli, nephrons, neurons), the failure to maintain homeostasis under stress conditions and the disruption of some regulatory processes are among the identified characteristics among older people [27].

Pharmacokinetics includes the actions of the human body on the administered drugs, namely the absorption, distribution and elimination (metabolism and excretion). A schematic representation is given in Figure 2.

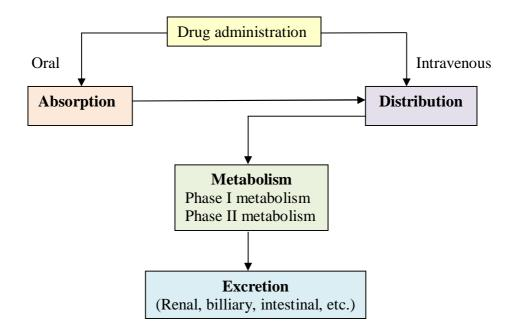


Figure 2. Pharmacokinetics

The most significant pharmacokinetic changes in older adults are those related to hepatic metabolism. Old age is associated with a reduction in hepatic blood flow of about 40% and in liver size. Therefore, it is clearly understood why the hepatic clearance of drugs may be subject to change among elderly, as it depends either on hepatic blood flow (in this case, it is called flow-limited) or intrinsic clearance determined by enzyme activity and liver mass (called capacity-limited) [30, 31].

Table 2 shows the effect of advancing age on the hepatic metabolism of selected drugs.

The metabolism of drugs such as morphine, propranolol, verapamil and amitryptiline is decreased by about 40%, consistent with the reduction in blood flow in older people. Also, phase I metabolism seems to be affected more than phase II metabolism by older age. Drugs metabolized by phase I reactions such as ibuprofen, imipramin and theophylline have reduced hepatic clearance in older people, unlike most drugs undergoing phase II reactions (e.g. paracetamol, temazepam and isoniazid) whose hepatic metabolism does not change.

Hepatic metabolism	Drug	Effect
Flow-limited	Morphine	Ļ
	Pethidine	↓
	Lignocaine	↓
	Verapamil	↓
	Propranolol	$\downarrow$
	Amitryptiline	$\downarrow$
Capacity-limited	Warfarin	-
	Phenytoin	-
	Valproic acid	-
	Diazepam	—
	Theophylline	↓

Table 2. The effect of ageing on the hepatic metabolism of selected drugs

Reduced  $(\downarrow)$  Unchanged (-)

Prodrugs that require activation by hepatic metabolism may be less effective among elderly patients due to the slower first-pass activation. ACE (angiotensin-convertingenzyme) inhibitors that are activated in the liver (e.g. enalapril) may be affected in older people suffering from heart failure and hepatic congestion. As they are mainly excreted by glomerular filtration and tubular secretion, their plasmatic concentration increases in patients with renal damage, particularly with a creatinine clearance lower than 30 ml/min. A lower maintenance dose of digoxin is usually needed in older patients because of the reduction of its systemic clearance by the kidney. The dose is generally calculated by the creatinine clearance and body weight. Renal impairment among older people has also a significant effect in the clearance of other drugs such as lithium, NSAIDs, digoxin, diuretics, and water soluble antibiotics. The subsequent accumulation of drugs with a narrow therapeutic index (lithium, digoxin, and aminoglycosides) may lead to serious adverse effects [27, 31]. The marked heterogeneity in drug metabolism is another factor which should be taken in consideration when prescribing for older people [32].

Pharmacodynamic changes are also an inevitable part of the ageing process. It is difficult to summarize or generalize pharmacodynamic alterations with advancing age since they differ from drug to drug. Some examples of the age-related changes in the pharmacodynamic effect of commonly used drugs are illustrated in Table 3 [27].

The responsiveness of  $\beta$ -adrenoreceptors decreases with ageing; consequently, the effect of drugs such as propranolol ( $\beta$ -adrenoreceptor antagonist) and salbutamol ( $\beta$ 2-adrenoreceptors agonist) is reduced. This is explained by the decreased synthesis of cAMP after receptor stimulation. Clinical implications include lowered antihypertensive effect of  $\beta$ -blockers, despite their widespread use in this population. On the other hand,  $\alpha$ -adrenoreceptors function is preserved in the geriatric population. Older people experience more side effects from major tranquilizers, particularly extrapyramidal symptoms, delirium, arrhythmias and postural hypotension. Minor tranquilizers like benzodiazepines induce sedation at smaller doses among elderly people because of the higher sensitivity of the Central Nervous System (CNS). The cellular mechanism responsible for this is still unknown [33-35].

Drug	Pharmacodynamic effect	Age-related change
Diazepam	Sedative	Increase
Morphine	Analgesic	Increase
Diltiazem	Antihypertensive	Increase
Verapamil	Antihypertensive	Increase
Furosemide	Diuretic	Decrease
Enalapril	ACE inhibitor	No significant change
Warfarin	Anticoagulant	Increase

Table 3. Examples of pharmacodynamic changes in older people

### 1.5 Health and Social Needs

Population ageing puts forward huge healthcare challenges as the demand for human, economic and infrastructure resources rises. The higher level of disability, frailty,

cognitive and physical decline, dependence and comorbidities in the older population requires a better understanding of these conditions, appropriate organization and efficient management of the healthcare system in order to adequately meet these particular needs.

Further research on the ageing process and its clinical implications, as well as on the factors associated with active ageing is needed.

As people live longer, a much higher number of caregivers and healthcare providers in various health institutions (nursing homes, residential care, hospitals) will become necessary. Society and governments should ensure proper access to primary care, long-term care, pharmaceuticals, public services, and to other facilities for this vulnerable part of the population. Rethinking the role of older people in society and promoting their active participation and involvement in the social, economic and cultural life is an important step towards the realization of a better aged society.

Keeping people healthy for as long as possible and treating pathological conditions as better and sooner as possible should be the goal of all healthcare systems. To achieve this, good health policies and good will are often not enough [13, 36].

## 2. Polypharmacy

### 2.1 Definition

More than 24 different definitions have been formulated until now to describe the term 'polypharmacy', with the majority of them focusing on the number of medications prescribed to a patient. The threshold number of drugs prescribed stipulated as polypharmacy differs from more than 5 drugs to 10 drugs or more [37, 38], however most researchers agree that polypharmacy occurs when a medical treatment comprises at least one unnecessary medication [39].

Recently, it has been proposed to define polypharmacy "as patients going to more than one pharmacy for their prescriptions" [40]. Besides, recent reviews have outlined that rather polypharmacy per se, it is the inappropriate prescription of drugs which should be tackled to optimize pharmacotherapy in older people [25, 41-43].

#### 2.2 Health and economic impact

Since polypharmacy in older people is more the rule than the exception, it is essential to evaluate its impact on health, society and economy [33].

The balance between the beneficial effect of drugs and an acceptable level of drug related problems (DRPs) is almost always difficult to be assessed in older people due to the necessity to treat multiple diseases and improve the quality of life on one hand and the scanty clinical evidence of adverse drug effects in this population on the other hand [44, 45].

Moreover, as previously mentioned, the care of the same patient by different specialists in different settings carries an augmented risk for failure of adequate communication between healthcare professionals.

Polypharmacy is often made worse by acute admission to hospital, as studied by Betteridge in New Zealand [46].

Although pharmacological treatment is important for the control of chronic diseases, non-pharmacological treatments such as changes in lifestyle, especially diet therapy should be considered first for treating older adults with chronic conditions, as they may provide a valuable alternative to medications. The adoption of non-pharmacological treatments among the elderly population has proved to be associated with significant beneficial and almost no harmful effects. Nevertheless, therapies such as psychotherapy, physiotherapy, occupational therapy, speech and language therapy, nutritional therapy are still underused. Therefore it is essential to enhance non-pharmacological strategies that are effective and accessible to the elderly [47].

Apart from the negative outcomes on patients' health, polypharmacy or the use of extra unnecessary drugs may also waste limited medical resources in terms of drugs costs, healthcare services utilization, nursing staff time to administer medications, and add costs to treat adverse drug events associated with polypharmacy [48].

However, in patients with multiple comorbidities even the underuse of medications should be avoided to ensure the adequate pharmaceutical care for their complex health condition.

Mixed results are reported in literature as regards to the relation between polypharmacy and adverse outcomes in older people. The majority of studies are observational and there is still need for solid evidence from randomized controlled trials (RCT) [49].

Table 4 gives a detailed overview of the studies that analyzed the outcomes of polypharmacy exposure in older people in various settings.

As it can be seen from this table, 29 studies reported that polypharmacy was a risk factor or predictor for inappropriate prescribing in almost all healthcare settings. Fewer studies (5) identified underprescribing or potentially inappropriate omissions (PPO) as a negative outcome of polypharmacy. Furthermore, other negative outcomes of polypharmacy exposure included: drug related problems (DRPs), adverse drug reactions (ADR), adverse drug events (ADE), hospital admissions and readmissions, falls, and mortality.

Table 4. Studies on polypharmacy among older people and its outcomes

Study (year)	Setting / Country	Ref
Outcome: Inappropriate prescribing	I	
McMahon CG et al. Age Ageing (2014)	Hospital / Ireland	50
Frankenthal D et al. Int J Clin Pharm (2013)	Hospital / Israel	51
Prithviraj GK et al. J Geriatr Oncol (2012)	Hospital / USA	52
Gallagher P et al. Eur J Clin Pharmacol (2011)	Hospital / Europe	53
	(Switzerland, Spain,	
	Belgium, Italy, Czech	
	Republic, Ireland)	
Varallo FR et al. J Pharm Pharm Sci (2011)	Hospital / Brazil	54
Holguín-Hernández E et al. Rev Salud Publica	Hospital /Colombia	55
(Bogota) (2010)		
Gallagher PF et al. Age Ageing (2008)	Hospital / Ireland	56
Hanlon JT et al. Ann Pharmacother (2004)	Hospital / USA	57
Onder G et al. Eur J Clin Pharmacol (2003)	Hospital / Italy	58
Terán-Álvarez L et al. Semergen (2014)	Primary care / Spain	59
Rasu RS et al. Clinicoecon Outcomes Res	Primary care / Bangladesh	60
(2014)		
Cassoni TC et al. Cad Saude Publica (2014)	Primary care / Brazil	61
Galvin R et al. Eur J Clin Pharmacol (2014)	Population based / Ireland	62
Bradley MC et al. BMC Geriatr (2014)	Primary care / UK	63
Baldoni Ade O et al. Int J Clin Pharm (2014)	Primary care / Brazil	64
Zimmermann T et al. Bundesgesundheitsblatt	Primary care / Germany	65
Gesundheitsforschung Gesundheitsschutz		
(2013)		
Holmes HM et al. Pharmacoepidemiol Drug	Primary care / USA	66
Saf (2013)		
Bell JS et al. Eur J Clin Pharmacol (2013)	Primary care / Finland	67
Oliveira MG et al. Int J Clin Pharm (2012)	Primary care / Brazil	68
Buck MD et al. Am J Geriatr Pharmacother	Primary care / USA	69
(2009)		

Stafford AC et al. J Clin Pharm Ther (2011)	Residential care / Australia	70
Steinman MA et al. J Am Geriatr Soc (2006)	Residential care / USA	71
Gray SL et al. Ann Pharmacother (2003)	Residential care / USA	72
Sloane PD et al. J Am Geriatr Soc (2002)	Residential care / USA	73
Hosia-Randell HM et al. Drugs Aging (2008)	Nursing home / Finland	74
Mamun K. et al. Ann Acad Med Singapore	Nursing home / Singapore	75
(2004)		
Lao CK et al. Int J Clin Pharm (2013)	Nursing home / Macao	76
Hamano J et al. J Prim Care Community	Home care / Japan	77
Health (2014)		
Vieira de Lima TJ, et al. BMC Geriatr (2013)	Home care / Brazil	78
Outcome: Underprescribing or PPO		
Blanco-Reina E et al. Eur J Clin Pharmacol	Population based / Spain	79
(2014)		
Galvin R et al. Eur J Clin Pharmacol (2014)	Population based / Ireland	62
Hamano J et al. J Prim Care Community	Home care / Japan	77
Health (2014)		//
Parodi López N et al. Aten Primaria (2014)	Primary care / Spain	80
Kuijpers, MA et al. Br J Clin Pharmacol	Out-patient clinic, day-	
(2008)	hospital, or geriatric ward /	81
	Netherlands	
Outcome: DRPs*		
Urbina O et al. Ther Clin Risk Manag (2014)	Hospital / Spain	82
Tigabu BM et al. J Res Pharm Pract (2014)	Hospital / Ethiopia	83
Nickel CH et al. Scand J Trauma Resusc	Hospital / Switzerland	84
Emerg Med (2013)		04
Zaman Huri H et al. BMC Endocr Disord	Hospital / Malaysia	85
(2013)		0.5
Andreazza RS et al. Gac Sanit (2011)	Hospital / Brazil	86
Kheir N et al. Int J Clin Pharm (2014)	Primary care / Qatar	87
Outcome: ADR		1
Ahmed B et al. PLoS One (2014)	Hospital / Pakistan	38
De Paepe P et al. Acta Clin Belg (2013)	Hospital / Belgium	88

Kojima T et al. Geriatr Gerontol Int (2012)	Hospital / Japan	89	
Varallo FR et al. J Pharm Pharm Sci (2011)	Hospital / Brazil	54	
Hanlon JT et al. J Gerontol A Biol Sci Med Sci	Primary care / Brazil	90	
(2006)		90	
Veehof LJ et al. Eur J Clin Pharmacol (1999)	General practice /	91	
	Netherlands	91	
Outcome: ADE			
Varallo FR et al. Clinics (Sao Paulo) (2014)	Hospital / Brazil	92	
Härkänen M et al. J Clin Nurs (2014)	Hospital / Finland	93	
Roulet L et al. J Emerg Med (2014)	Hospital / France	94	
Chen YC et al. Eur J Intern Med (2014)	Hospital / Taiwan	95	
Calderón-Larrañaga A et al. Br J Gen Pract	Primary care / Spain	96	
(2012)		90	
Reason B et al. Fam Pract (2012)	Primary care / Canada	97	
Field TS et al. Arch Intern Med (2001)	Nursing home / USA	98	
Gray SL et al. Ann Pharmacother (1999)	Following hospital	99	
	discharge / USA	99	
Outcome: Hospitalization / hospital admission	ns and readmissions		
Pedrós C et al. Eur J Clin Pharmacol (2014)	Hospital / Spain	100	
Sganga F et al. Geriatr Gerontol Int (2015)	Hospital / Italy	101	
Jensen GL et al. Am J Clin Nutr (2001)	Hospital / USA	102	
Ruiz B et al. Eur J Clin Pharmacol (2008)	Hospital / Spain	103	
Onder G et al. J Am Geriatr Soc (2002)	Hospital / Italy	104	
Sehgal V et al. J Family Med Prim Care (2013)	Hospital / USA	105	
Aljishi M e al. N Z Med J (2014)	Primary care / New Zealand	106	
Outcome: Falls	I		
Bennett A et al. Drugs Aging (2014)	Hospital / Australia	107	
Wu TY et al. Ann Acad Med Singapore (2013)	Hospital / Taiwan	108	
Corsinovi L et al. Arch Gerontol Geriatr	Hospital / Italy	100	
(2009)		109	
	Population based / Ireland	110	
Richardson K et al. Age Ageing (2015)			
Richardson K et al. Age Ageing (2015)Huang ES et al. J Gen Intern Med (2010)	Population based / USA	111	

	Netherlands	
Murphy MP et al. Rehabil Nurs (2014)	Residential care / USA	113
Kojima T et al. Geriatr Gerontol Int (2012)	Out-patients / Japan	89
Kojima T et al. Geriatr Gerontol Int (2011)	Out-patients / Japan	114
Outcome: Mortality		
Gómez C et al. Gerontology (2014)	Population based / Spain	115
Jyrkkä J et al. Drugs Aging (2009)	Population based / Finland	116
Espino DV et al. J Gerontol A Biol Sci Med Sci (2006)	Population based / USA	117
Onder G et al. J Am Med Dir Assoc (2013)	Nursing home / Italy	118
Shah SM et al. Age Ageing (2013)	Nursing home / UK	119
Alarcón T et al. Age Ageing (1999)	Hospital / Spain	120

\*According to the PCNE Classification, DRPs (Drug Related Problems) are defined as "events or circumstances involving drug therapy actually or potentially interfering with desired health outcomes" [121].

### 2.3 Factors associated with polypharmacy - including ageing

Several studies have shown that polypharmacy was more frequent with an increasing number of visits to different healthcare institutions. By switching prescriber there is a higher risk for medication overlap [122-124].

Specific diseases were found to be associated with polypharmacy.

A population-based study conducted in Finland among older people reported that diabetes mellitus, depression, pain, heart disease, and obstructive pulmonary disease were significantly associated with the use of more than 6 drugs [125].

In a study conducted in 57 nursing homes in 8 European countries, excessive polypharmacy was also associated with depression and pain, with chronic diseases, dyspnea and gastrointestinal symptoms [126].

Among community-dwelling older people in Spain, the factors positively associated with polypharmacy were comorbidity, limitations in activities of daily living (ADL), and being prescribed a drug acting on the cardiovascular or nervous system, as reported by Blanco-Reina et al [79]

A great number of studies in various setting revealed that advancing age is an important independent factor for polypharmacy; within the elderly population, polypharmacy occurs more with increasing age [127].

However, there are studies that have not established a clear association between advancing age and polypharmacy among elderly. Lu J et al found a low prevalence of polypharmacy among chinese nonagenarians and centenerians, despite the presence of chronic diseases in the study population. In this case, the factors associated with polypharmacy (taking 5 drugs or more) were illiteracy, hypertension and cancer [128].

## **3.** Potentially Inappropriate Prescriptions (PIP)

### 3.1 Concept

Potentially inappropriate prescriptions (PIP) are frequently found in health care settings. They can generate negative outcomes (adverse effects and readmissions,

higher cost) and are largely avoidable [129–134]. Older people are particularly susceptible because they often suffer from more than one chronic disease. Complex co-morbidity entailing the prescription of multiple drugs may result in complex therapeutic regimens. Age-related changes in physiology that alter the pharmacokinetics and pharmacodynamics of drugs imply a decreased functional reserve in patients. Moreover, the higher the number of prescribed drugs, the more difficult it is for older people to achieve adherence to the treatment [135].

There is general agreement about the definition of PIP: (A) one for which the risk of an adverse event exceeds the clinical benefit, especially when there is evidence in favour of a safer or more effective alternative for the same conditions, (B) which is not cost-effective, or (C) which holds not enough scientific evidence to use.

PIP avoidance is one of the strategies which aim to reduce drug-related adverse health effects [136].

Still, it is unclear which the best method to measure PIP is. The two types of methods proposed to improve prescribing are implicit methods and explicit methods. The former are based on expert assessment of the clinical history; they may be subjective, time consuming and not always reproducible [137]. Explicit methods, in turn, focus on not recommending the use of drugs in view of a potentially unacceptable risk/benefit profile, either generally or in certain pathologies.

Targeting the risk factors associated with PIP might improve the allocation of specific medical or pharmaceutical care to prevent potential adverse health outcomes.

The continuing education and training of prescribers should be adequate to ensure appropriate prescribing, or at least, minimize as much as possible inappropriate prescriptions leading to negative outcomes for the older patient. It should include proper and updated knowledge on the pathophysiology of clinical problems, on the pharmacology of the drugs that treat these problems - their pharmaceutical, pharmacokinetic and pharmacodynamic characteristics and how those are translated into a therapeutic response along the chain of biochemical and physiological events -, on geriatric pharmacotherapy, on adverse drug reactions and drug-drug interactions as well as on drug therapy monitoring [138].

#### 3.2 Alternatives to measure PIP

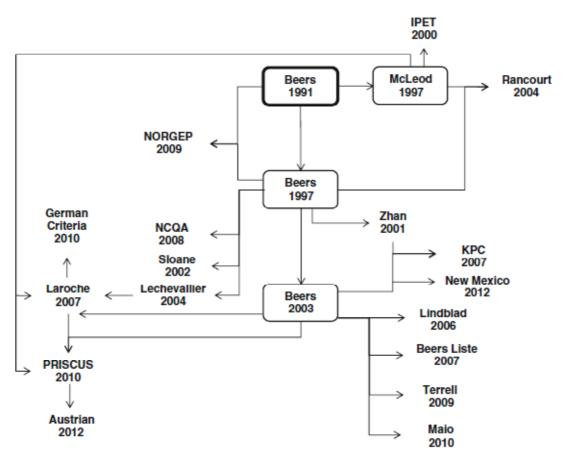
As a support to prescribers, different screening tools are available for measuring and evaluating drugs' appropriate prescribing. The majority of them focus on the inappropriate prescription of drugs among older people as this part of the population represent a target group with a high risk for PIP. Nevertheless, recently have been developed also tools to identify PIP and improve prescribing in middle-aged people and pediatrics, respectively PROMPT (PRescribing Optimally in Middle-aged People's Treatments) and POPI (Pediatrics: Omission of Prescriptions and Inappropriate prescriptions) [11, 12].

A recent review by Kaufmann et al summarizes 46 tools to assess inappropriate prescribing and the relation between them. The link between 21 of these tools is represented schematically in Figure 3. An even wider range of tools aiming to assess prescription appropriateness can be encountered in the scientific literature, each of them having its own advantages and limitations.

The best possible tool to measure inappropriateness of prescribing should: deal with all aspects of prescribing; demonstrate significant causal association between the level of inappropriate prescribing and negative outcomes; derive from evidence-based methodology; and be easily implemented in everyday clinical practice, possibly in all health settings.

Unfortunately, until now, no tool has achieved to cover all aspects of inappropriate prescribing [141].

Figure 3. Schematic representation of the various tools developed for assessing the adequacy of prescriptions and the relation between these tools. The tools most often used as the basis for the development of others are shown in boxes [141].



(In alphabetical order: Austrian: Austrian Criteria [142]; Beers: Beers Criteria, different versions [143-146]; Beers Liste [147]; German Criteria: Unangemessene Arzneistoffe für geriatrische Patienten [148]; IPET: Improving Prescribing in the Elderly Tool [149]; KPC: Kaiser Permanente Colorado Criteria [150]; Laroche: Laroche Criteria [151];Lechevallier: Lechevallier Criteria [152]; Lindblad: Lindblad's List of Clinically Important Drug-Disease Interactions [153]; Maio: Maio Criteria [154]; McLeod: McLeod Criteria [155]; NCQA: NCQA Criteria – High Risk Medications (DAE-A) and potentially harmful Drug-Disease Interactions (DDE) in the Elderly [156]; New Mexico: New Mexico Criteria [157]; NORGEP: Norwegian General Practice Criteria [158]; PRISCUS: The PRISCUS List [159]; Rancourt: Rancourt Criteria [160]; Sloane: Sloane List of Inappropriate Prescribed Medicines [73]; Terrell: Terrell Computerized Decision Support System to reduce potentially inappropriate prescribing [161]; Zhan: Zhan Criteria [162])

There are two different kinds of approaches to measure the appropriateness of prescribing – implicit and explicit.

*Implicit criteria* are also called judgement-based because they involve the assessment of prescriptions by trained clinicians consulting their clinical data. Implicit criteria application is individualized for each patient and encompasses various elements of prescribing to be addressed by means of a clinical judgement approach.

*Explicit criteria* are known as criterion-based and can be used as checklists to detect potentially inappropriate prescriptions by reviewing patients' medications and related pathologies. They are usually applied by extracting pertinent clinical data from electronic medical records or computerized databases.

Implicit criteria put the focus on the drugs used and the diseases, whereas explicit criteria focus more on the patient.

Explicit criteria (among them, STOPP-START, Beers etc.) are applied by checking a list of drugs considered potentially inappropriate for particular conditions or situations (drugs-to-avoid).

These tools are not intended to act as substitutes of the prescriber's clinical judgment and decision-making but to help them by highlighting the most common potentially inappropriate prescription patterns which should be carefully considered. Their intention is to serve as guidance to good geriatric care and alert for a potential hazard. Therefore, they should be viewed as supporting tools for the proper prescription of drugs, with evidence-based proposals tailored for the older people population [135-137, 141].

## 3.3 Advantages and Disadvantages of the tools used to measure PIP

Some of the implicit tools used to identify PIP in older people are: the Medication Appropriateness Index (MAI); Screening Medications in the Older Drug User (SMOG); Assess, Review, Minimize, Optimize, Reassess (ARMOR) tool; the Tool to Improve Medications in the Elderly via Review (TIMER); Assessing Care of Vulnerable Elders-3 (ACOVE-3); the Good Palliative-Geriatric Practice Algorithm (GPGPA); and the Assessment of Underutilization (AOU) [163].

One of the most widely used implicit criteria is the MAI (Medication Appropriateness Index), developed more than 20 years ago. The MAI consists of just 10 questions which assess ten elements of prescribing which should be answered by evaluators (generally, clinical pharmacists) by three rating choices; "A" being appropriate, "B" being marginally appropriate and "C" being inappropriate.

- 1. Is there an indication for the drug?
- 2. Is the medication effective for the condition?
- 3. Is the dosage correct?
- 4. Are the directions correct?
- 5. Are the directions practical?
- 6. Are there clinically significant drug-drug interactions?
- 7. Are there clinically significant drug-disease/condition interactions?
- 8. Is there unnecessary duplication with other drugs?
- 9. Is the duration of therapy acceptable?
- 10. Is this drug the least expensive alternative compared with others of equal usefulness?

Of course, these questions are accompanied by numerous and updated appendices as references and instructions to help evaluators to accurately answer them [164, 165].

Limitations of implicit criteria include: evaluators with different clinical experience may give different results (eg. different MAI scores); moreover, it is difficult to apply implicit criteria when there is limited data or lack of clinical information. The application of implicit criteria is quite time consuming and subjective.

In turn, explicit criteria can be applied in the routine clinical practice and can be easily adapted to computerized systems; their application is quite inexpensive and time efficient compared to implicit criteria [4, 5].

However, explicit criteria do not take into account patient preferences, life expectancy or prescribers' knowledge of the patient. This way, there is a possibility to miss certain types of inappropriateness that need the full assessment of the patient to come up. They should be frequently updated in order to be relevant and useful in clinical practice taking into account new evidence regarding drugs and clinical conditions; otherwise they would become only rigid guidelines.

Explicit criteria are developed from published reviews, expert opinions, and consensus techniques. They do not take into account all quality indicators of health care or the peculiarities of the individual patient.

Some of the explicit tools used to identify PIP in older people include: the Austrian criteria; the Beers criteria; the Beers Liste (German adaptation of the Beers criteria 2003); MAIO criteria (Italian adaptation of the Beers criteria 2003); Lechevallier criteria (French adaptation of the Beers criteria 1997); Laroche criteria (designed for

use in the French health care system); Rancourt criteria; McLeod criteria (or the Canadian criteria); Improving Prescribing in the Elderly Tool (IPET) (shorter version of the McLeod criteria); the Norwegian General Practice criteria (NORGEP); the PRISCUS list (designed for use in the German health care system); Unangemessene Arzneistoffe für geriatrische Patienten (German adaptation of Laroche criteria); Kaiser Permanente Colorado criteria (KPC); New Mexico criteria; Sloane List of Inappropriate Prescribed Medicines; Zhan criteria; Screening Tool of Older Persons' Prescriptions (STOPP); Screening Tool to Alert doctors to the Right Treatment (START).

The most cited and utilized explicit criteria, Beers criteria, were first developed by Beers et al. in 1991 for nursing home residents. They have been subsequently revised in 1997, in 2003 and recently in 2012 with the support of The American Geriatrics Society (AGS) to update their content and broaden their applicability to all geriatric care settings [143-146].

Nevertheless, the main target of the Beers criteria remains the practicing clinician and they are primarily intended to be used in ambulatory and institutional settings of care for patients aged 65 years old and more in the USA. Numerous articles have been published (more than 200) analyzing their application in different countries and health care settings.

An evidence-based approach has been used to develop the last version of the Beers criteria. The 2012 AGS version of the Beers criteria comprises 53 medications or medication groups organized into three categories:

- 1) Potentially Inappropriate Medications (PIMs) and classes to avoid in older adults
- PIMs and classes to avoid in older adults with certain diseases and syndromes that the drugs listed can aggravate
- 3) Medications to be used with caution in older adults

The complete indicators included in the 2012 update of the Beers criteria are given in Annex 1.

Some of the limitations of the Beers criteria: drugs not available in Europe are included; some kinds of PIMs are overlooked (for example, prescribing omissions, drug/drug interactions, therapeutic duplication); the needs of patients receiving palliative care are not addressed; drugs are not organized by physiological systems or chemical groups [146].

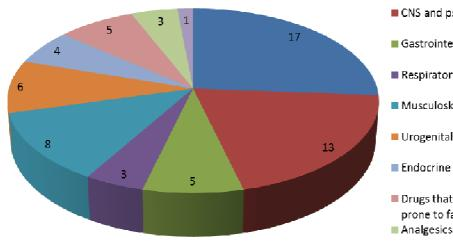
STOPP-START criteria were first developed in Ireland in 2008 by a multidisciplinary team of geriatricians, pharmacologists, pharmacists and primary care doctors and they were validated by a consensus panel through the Delphi process.

They consisted of 65 STOPP indicators including drug-drug and drug-disease interactions, drugs that adversely affect older patients at risk of falls, and duplicate drug class prescriptions as well as 22 START indicators for prescribing omissions.

STOPP is the acronym that stands for 'Screening Tool of Older Persons' Prescriptions' (suggesting when to "stop" a specific prescription), whereas START stands for 'Screening Tool to Alert doctors to the Right Treatment' (suggesting when there is clinical evidence of benefit to "start" a specific prescription) [136].

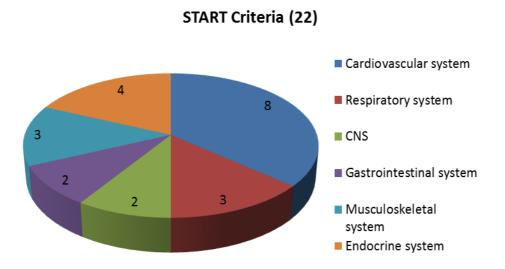
This set of criteria is organised on the basis of physiological systems, as shown in Figure 4.

Figure 4. Physiologic organization of STOPP-START criteria



# STOPP Criteria (65)

- Cardiovascular system
- CNS and psychotropic drugs
- Gastrointestinal system
- Respiratory system
- Musculoskeletal system
- Urogenital system
- Endocrine system
- Drugs that adversely affect those prone to falls
- Repetition of drugs in the same group



The complete indicators included in the STOPP-START criteria (2008 version) are given in Annex 2.

Beers criteria were initially created in the USA and were developed to be used in the USA, whereas STOPP-START have a broader application in Europe. This is reflected also in the drugs included in each set of criteria; some of the Beers criteria PIMs that are absent nowadays from European drug formularies such as reserpine, guanabenz, trimethobenzamide, estazolam etc. have been omitted in the STOPP-START criteria. The STOPP/START criteria are reported to be more sensitive and identified more

medications associated with adverse drug events than the more-frequently-cited Beers criteria (2003 version) in almost all studies [168].

STOPP criteria PIMs were found to be significantly associated with preventable adverse drug events (ADEs), unlike Beers 2003 criteria PIMs [169].

STOPP-START criteria can be implemented in less than 5 minutes (90 + / -35) seconds in a multicentric study conducted in six European countries) [53], facilitating their application. STOPP criteria identify potentially inappropriate prescriptions, whereas START the omitted prescriptions of indicated drugs in the clinical situation of the patient; thus, their combined use can help in assessing both excessive and insufficient drug treatment. To enable their use as a helping tool in the everyday clinical practice, these criteria should be adapted (tailored) to the local characteristics of drug availability and prescriptions.

STOPP/START criteria have been applied for both research and practical clinical reasons in various countries and settings in almost all continents (Europe, North and South America, Asia, Australia) and more than 84 published articles about them can be accessed in the PubMed database. This is an indicator of their widespread use and potential applicability worldwide [170]. They have been translated into various European languages: French [171], Spanish [172], Czech [173] and Dutch [174].

STOPP-START criteria have been very recently (October 2014) updated and expanded. For example, in version 2 of these criteria, several categories have been added such as: antiplatelet/anticoagulant drugs, drugs affecting, or affected by, renal function and drugs that increase anticholinergic burden [170].

Studies show that STOPP-START have good inter- rater reliability between pharmacists working in different sectors (hospital and community pharmacy) and between physicians in different European countries [175, 176].

The effectiveness of a new software to optimise prescribing among hospitalized older people based on STOPP-START criteria is being evaluated by the SENATOR project (Software ENgine for the Assessment & optimization of drug and non-drug Therapy in Older peRsons), an international multicentre RCT (randomized controlled trial) funded by the European Commission Seventh Framework Programme (2012-2017) [177].

To ensure validity of these instruments measuring prescribing inappropriateness, causal association with negative outcomes (such as mortality, adverse drug events) should be proved [21]. Numerous studies performed have demonstrated mixed and sometimes controversial results. Some of them are summarized in Table 5.

Given the heterogeneity of the studies performed until now that differ in the study setting, study sample, type of criteria used for PIP identification and type of intervention it is difficult to draw robust conclusions.

Table 5. Studies assessing misprescribing and	d adverse patient outcomes
---	----------------------------

Study (year)	Study sample / Country	Criteria used	Outcome	Ref
Laroche ML et al. Br J Clin Pharmacol (2007)	1		No significant increased risk of ADR (OR 1.0, 95% CI 0.8–1.3)	131
Fick DM et al. J Managed Care Pharm (2001)	2336 managed care patients / USA	Beers 1997	Higher cost and use of health care (p=0.0001)	178
Perri M III et al. Ann Pharmacother (2005)	1117 residents in 15 Georgia nursing homes / USA	Beers 1997	Higher risk of death/admission/ emergency visit (OR 2.34, 95% CI 1.61– 3.40)	179
Chang CM et al. Pharmacotherapy (2005)	882 patients in outpatient clinics / Taiwan	Beers 1997	Higher rate of ADR (RR 15 • 3, 95% CI 4.0–5.88)	180
Raivio MM et al. Drugs Aging (2006)	425 patients admitted to seven nursing homes and two hospitals / Finland	Beers 1997	No significant difference in mortality (HR 1.02, 95% CI 0.7–1.37) and admissions (0R 1.40, 95% CI 0.93–2.11)	181
Fu AZ et al. J Am Geriatr Soc (2004)	2305 community-dwellers (MEPS) / USA	Beers 1997	Poor self-rated health (p=0.006)	182
Lau DT et al. Arch Intern Med (2005)	3372 nursing home residents (MEPS) / USA	Beers 1997	Higher risk of death (OR 1.21, 95% CI 1.00–1.46) and admission (OR 1.28, 1.10–1.50)	183
Zuckerman IH et al. Med Care (2006)	487383 community-dwellers / USA	Beers 2003	Increased risk of nursing home admission over the next 2 years (RR 1.31; 99% CI 1.26–1.36)	184
Onder G et al. Eur J Clin Pharmacol (2005)	5152 patients in 81 hospitals, Italy	Beers 2003	No significant difference in mortality (OR 1.05, 95% CI 0.75–1.48), length of stay (OR 1.09, 95% CI 0.95–1.25), and	185

			ADR (OR 1.20, 95% CI 0.89–1.61)	
Page RL et al. Am J Geriatr Pharmacother (2006)	389 admitted to two adult internal medicine services / USA	Beers 2003	No significant difference in ADE (OR 1.51, 95% CI 0.98–2.35), length of stay (1.03, 0.64–1.63), discharge to higher levels of care (1.39, 0.82–2.34), and in- hospital mortality (1.49, 0.77–2.92)	186
Lin HY et al. Drugs Aging (2008)	5741 ambulatory patients / Taiwan	Beers 2003	Significant association with hospitalization in the multivariate logistic regression analysis	187
Albert SM et al. Drugs Aging (2010)	7459 retirees from prescription and hospitalization claims database / USA	Beers 2003	Increased risk of hospitalization (OR 2.3, 95% CI 2.1–2.6)	188
Ruggiero C et al. Drugs Aging (2010)	1716 nursing home residents / Italy	Beers 2003	Increased risk of hospitalization (HR 1.73; 95% CI 1.14–2.60)	189
Dedhiya SD et al. Am J Geriatr Pharmacother (2010)	7594 nursing home residents / USA	Beers 2003	Higher risk of hospitalization (OR 1.27; 95% CI 1.10-C1.46) and mortality (OR 1.46; 95% CI 1.31-C1.62)	132
Reich O et al. PLoS One (2014)	16 490 managed care patients on PIM and 33 178 not on PIM / Switzerland	Beers 2012	aHR 1.13 (95% CI 1.07-1.19) for 1 PIM, 1.27 (95% CI 1.19-1.35) for 2 PIM, 1.35 (95% CI 1.22-1.50) for 3 PIM, and 1.63 (95% CI 1.40-1.90) for more than 3 PIM compared to no PIM use.	190
Price SD et al. Ann Pharmacother (2014)	251 305 elderly from pharmaceutical claims / Western Australia	Beers 2012	Association with an elevated risk of unplanned hospitalization (aOR = 1.18; 95% CI 1.15-1.21)	191
Pasina L et al. J Clin Pharm Ther (2014)	1380 inpatients in 66 internal medicine and geriatric wards / Italy	Beers 2003 & Beers 2012	No higher risk of adverse clinical events, re-hospitalization and all-cause mortality at 3-month follow-up in both univariate and multivariate analysis.	192

Schmader KE et al.	208 community-dwellers / USA	MAI	Higher hospital admission (p=0.07) and	
Ann Pharmacother			unscheduled visit (p=0.05); better blood	193
(1997)			pressure control (p=0.02)	
Hamilton H et al. Arch	600 patients admitted to a teaching	<b>STOPP 2008</b>	Increased risk for ADE (OR 1.847; 95%	169
Intern Med (2011)	hospital / Ireland		CI 1.506-2.264; P < .001)	109
Gallagher P et al. Age	715 acute patients admitted to a	<b>STOPP 2008</b>	Increased hospital admissions (Mann-	56
Ageing (2008)	teaching hospital / Ireland		Whitney $Z = -15.33$ ; p<0.001)	50
Gosch M et al.	457 hip fracture patients admitted	STOPP-	Predictor of long-term mortality (OR	194
Gerontology (2014)	to hospital / Austria	<b>START 2008</b>	1.28 1.07-1.52)	194
Tosato M et al. Age	871 in-hospital patients / Italy	STOPP-	ADR (OR 2.36; 95% CI 1.10-5.06) and	
Ageing (2014)		<b>START 2008</b>	decline in physical function (OR 2.00;	195
			95% CI: 1.10-3.64)	
Cahir C et al. Br J Clin	931 community dwelling patients	<b>STOPP 2008</b>	Increased ADE (aOR 2.21; 95% CI 1.02,	
Pharmacol (2014)	in 15 general practices / Ireland		4.83, $P < 0.05$ ), a significantly lower	
			mean HRQOL utility (adj coef0.09, SE	196
			0.02, P < $0.001$ ) and increased risk in the	190
			expected rate of A&E visits (aIRR 1.85;	
			95% CI 1.32, 2.58, P < 0.001)	

ADR  $\square$  adverse drug reactions; ADE  $\square$  adverse drug events; MEPS  $\square$  Medical Expenditure Panel Survey; HRQOL  $\square$  health related quality of

life

A&E visits  $\Box$  Accident & Emergency visits

#### **3.4 Economic impact of PIP**

Prescribing, as one of the main therapeutic interventions, is a complex process, especially when the patient is older, frail and suffers from multiple comorbidities. This activity should be clinically effective, cost-effective, and safe [197].

Various studies have analyzed the impact of inappropriate prescribing on cost outcomes and have clearly demonstrated that PIP are associated with significant cost consequences.

In a cross-sectional study carried out in Northern Ireland, when applying a subset of the STOPP criteria to 166108 primary care prescriptions from 2009 to 2010, the gross cost of PIP was estimated over 6 million euro [133]. Another large population-based study among 338 801 Irish older patients applying 30 indicators from the STOPP criteria to the pharmacy claims database estimated a total PIP expenditure of 45 631 319 euro which accounts for 9% of the overall expenditure on pharmaceuticals in this population [198].

A study conducted in the USA found that PIM use among community-dwelling older people was a significant predictor for higher healthcare expenditures with an added cost of \$7.2 billion associated with it [199].

Therefore, interventions to taper PIP are crucial, not only to prevent negative health consequences associated with them, but also to minimize the waste of monetary resources. In a randomized clinical trial among residents from a chronic care geriatric facility of Israel, a medication intervention with STOPP/START criteria reduced the average drug costs by US\$ 29 per participant per month [200].

#### **3.5 Epidemiology (Frequency and Characteristics of PIP)**

The frequency of PIP is most often measured as the proportion of studied patients who have at least one PIP. Prevalence varies in a wide range according to different groups, from 15 to 89 %, although figures are generally around 25–35 % [146, 201]. Such substantial differences could be partly explained by the different tools used for assessment. Table 6 clearly shows this difference by comparing the results of recent studies that have applied the same criteria as in our study, both Beers (2012 version)

and STOPP (2008 version). The highest frequency of PIP has been identified by Grace et al in an emergency department of a tertiary hospital in Ireland (Beers: 89.1%, STOPP 84.8%). Certainly, there exist differences in the methodology of these studies. Another possible reason for the variations in the prevalence of PIP may be the distinct prescribing habits of each country.

Table 6.	Studies that measure potentially inappropriate prescriptions according both
Beers crit	eria (2012) and STOPP criteria (2008)

Study (year)	Setting / Country	Frecuen	cy of PIP	Ref.
		Beers 2012	STOPP 2008	
Oliveira MG et al. J	Primary care /	51.8%	33.8%	202
Eval Clin Pract (2015)	Brazil	51.070	33.070	202
Grace AR et al. J Am	ED of tertiary	89.1%	84.8%	203
Med Dir Assoc (2014)	hospital / Ireland	07.170	04.070	205
Cahir C et al. Ann	Primary care /	28%	42%	204
Pharmacother (2014)	Ireland	2070	4270	204
Blanco-Reina E et al. J	Primary care /	44%	35.4%	205
Am Geriatr Soc (2014)	Spain		55.470	205
Tosato M et al. Age	Hospital / Italy	58.4%	50.4%	195
Ageing (2014)		50.470	50.470	175
McMahon CG et al.	ED / Ireland	44.0%	53.1%	50
Age Ageing (2014)		.070	55.170	50

In Spain it is estimated that between 25 and 79 % of patients over 65 years old have at least one PIP, a proportion slightly higher than those of neighbouring countries [206, 207]. The environment in which measurements are performed also accounts for some variability. The vast majority of studies to determine these frequencies are either carried out in community, nursing homes or on hospital admissions [132, 136, 208]. Table 7 summarizes the prevalence of PIP found from various studies conducted in Spain.

Table 7.Studies that measure the prevalence of potentially inappropriateprescriptions in Spain using STOPP-START criteria

Study (year)	No. of	Prevalence		Observations	Ref
	patients	STOPP	START		
Hospital Galán Retanal C et al. Farm Hosp (2014)	179	55.5% 57.5%		Only a subset of 26 STOPP criteria was applied	209
Yeste-Gómez I et al. Rev Calid Asist (2014)	131	35,9 %	31,3 %	STOPP: duplicated medication, BZD in patients who fall and bladder antimuscarinics in dementia START: statins in diabetics with one or more CVRF, antiplatelet agents in diabetics with one or more CVRF and oral bisphosphonates if CCT	210
Galván-Banqueri M et al. Aten Primaria (2013)	244	569	6	STOPP: duplicated drug, prolonged use of neuroleptics as hypnotics and prolonged use of BZD with long half-life START: ACE inhibitors in CI, statins in diabetics with one or more CVRF and antiplatelet therapy in diabetic patients with one or more CVRF	211
Iniesta C et al. Aten Farm (2012)	382	25.4%		STOPP: prolonged use of potent opiates as first-line analgesic for mild-moderate pain, prolonged use of BZD with long half-life and NSAIDs with hypertension	212
Gómez-Lobón A et al. Farm Hosp (2012)	171	15%	30%	It was applied only to cardiovascular drugs	213
Delgado Silveira E et al. Rev Esp Geriatr Gerontol (2012)	182	48.9%	57.1%	STOPP: Loop diuretics as first- line monotherapy in hypertension, calcium antagonists in chronic constipation and NSAIDs with hypertension START: statins in diabetics with one or more CVRF, ACE inhibitors in CI and statins with arteriosclerotic disease	214
Sevilla-Sánchez D et al.Rev Esp Geriatr Gerontol (2012)	134	53.4%	46.5%	STOPP: BZD, neuroleptics in patients who fall and cardiovascular drugs START: drugs acting on the endocrine, cardiovascular and musculoskeletal system	215
Regueiro M et al. Rev Peru Med Exp Salud Publica (2011)	97	26%		STOPP: ASA> 150 mg, glibenclamide in type 2 diabetes and duplicated drug	216
Community				1	
Parodi Lóper N et al. Aten Primaria (2014)	247	32.8%	29.6%	STOPP: prolonged use of BZD START: statins in patients with	80

				diabetes and one or more CVRF	
Blanco-Reina E et al. J Am Geriatr Soc (2014)	407	35.4%		STOPP: ASA with no indication	205
Filomena Paci J et al. Aten Primaria (2014)	467	51.4%	53.6%	STOPP: Prolonged use or prescription without indication of antiplatelet agents. Prolonged use of BZD. Duplicated drug. START: Antiplatelet agents	217
Castillo-Páramo A et al. Semergen (2013)	272	37.5%	45.9%	STOPP: PPI with no indication, duplicate medications, NSAIDs for more than three months, ASA with no indication START: calcium+vitamin D, antiplatelet and statins in patients with diabetes and associated risk factors	218
Hernández Perela J et al. Rev Esp Geriatr Gerontol (2013)	363	36.1%	20.1%	STOPP: NSAIDs with CKD START: metformin in type 2 diabethes ± metabolic syndrome in diabetic and antiplatelet one or more CVRF	219
Candela Marroquín E et al. Rev Esp Salud Publica (2012)	471	34.3%	24.2%	STOPP: duplication of drugs, prolonged use of BZD with long half-life and use of ASA without requiring secondary prevention START: antiplatelet agents and statins in diabetics with one or more CVRF, calcium and vitamin D in osteoporosis and metformin in type 2 diabetes ± metabolic syndrome	220
Mera F et al. Rev Esp Geriatr Gerontol (2011)	78	37%		STOPP: prolonged use of BZD with long half-life, loop diuretics as first-line monotherapy in hypertension and SSRIs with hyponatremia	221
Conejos MD et al. Eur Geriatr Med (2010)	50	36%	28%	STOPP: ASA with no history of ischemic cardiopathy, CVD or peripheral arterial disease, vasodilators in a persistent postural hypotension and BZD in patients who fall START: metformin in type 2 DM ± metabolic syndrome, calcium and vitamin D in osteoporosis and ASA or clopidogrel in arteriosclerotic disease	222
Nursing homes					
García-Gollarte F et al. J Am Med Dir Assoc (2014)	94	79%	74%	STOPP: PPI use without indication and use of BZD and neuroleptics in patients who fall START: calcium and vitamin D in osteoporosis, statins in arteriosclerotic disease and aspirin or clopidogrel in arteriosclerotic disease	223
Ubeda A et al.	81	48%	44%	STOPP: prolonged use of neuroleptics as hypnotics,	224

Pharmacy Practice (2012)				prolonged use of BZD with long half-life and ASA> 150 mg START: calcium and vitamin D in osteoporosis, statins in diabetics with one or more CVRF and acenocoumarol in permanent AF	
Sotoca JM et al. FAP. 2011	121	65.3%	29.7%	STOPP: duplication of drugs, ASA with no history of ischemic cardiopathy, CVD or peripheral arterial disease and prolonged use of BZD with long half-life. START: calcium and vitamin D in osteoporosis, acenocoumarol in permanent AF and antiplatelet agents in diabetics with one or more CVRF	225

AF  $\Box$  Atrial Fibrillation, ASA  $\Box$  Acetylsalicylic Acid, BZD Benzodiazepines, CCT  $\Box$ Corticosteroid Therapy, CI  $\Box$  Cardiac Insufficiency, CKD  $\Box$  Chronic Kidney Disease, CVD = cerebrovascular disease, CVRF  $\Box$  Cardiovascular Risk Factors, SSRIs  $\Box$  Selective Serotonin Reuptake Inhibitors

### 3.6 Factors associated with PIP

Different approaches have been undertaken to identify and reduce PIP [161, 226, 227], and the outcomes of these approaches have shown that PIP can be minimized and even prevented. Widespread agreement exists regarding the notion that it is necessary to identify those patients with a higher risk of PIP [201, 228, 229] as well as those drugs with a higher risk of being involved in PIP [230-232].

Along with advanced age, the main reported factors that increase the risk of receiving PIP and the negative outcomes associated with these medications are polypharmacy (a higher risk is associated with a greater number of drugs prescribed) and female sex [201, 232, 233]. In a few studies, the number of prescribers, [66, 130] multiple diseases [234], black skin color [68], and institutionalization [230] were also associated with a higher risk of PIP. Most such studies were performed in the primary care setting or at hospital admission. Very few [235, 236] have analyzed the factors associated with PIP at hospital discharge, which is an especially critical period with respect to the transition between levels of care. Hospital discharge represents a potentially effective target for the reduction of PIP.

#### 3.7 Interventions to reduce PIP

Large evidence exists on the type and effect of various specific interventions to improve suboptimal medicines use, although fewer data are available regarding the cost-effectiveness of such interventions [237].

The effectiveness of such interventions may be influenced by a variety of factors such as the extent of the intervention, the success of its implementation, the characteristics of the participants and other specific aspects of the intervention models.

The most widely used types of interventions to improve prescribing and reduce PIP among older people are:

- Educational interventions
- Review of prescriptions
- Computerized decision-making support systems

Generally, the outcome of these strategies consists on adding beneficial drugs to the patients' treatment as well as removing medications with no valid indication.

- Educational interventions

A vast educational intervention program among Australian general practitioners, pharmacists, and veterans found that the interventions with clear and very specific message (for example, diminish NSAIDs use in high risk patients, decrease the use of high dose proton pump inhibitors) were more successful than those with generic messages (such as, reduce PIM use in older people, avoid interactions between antidepressants) [238]. Another 3 year educational physician-focused intervention in Italy resulted in a reduction of PIM incidence with a positive impact on physician's awareness and prescribing behaviour [227].

- Review of prescription

The review of prescriptions is conducted by health professionals by consulting the full medical records of the patient with the collaboration of the patient and their caregiver [239]. As reported by several studies, review of prescriptions (performed especially by clinical pharmacists alone or in multidisciplinary teams) promoted beneficial changes in terms of improvement of appropriateness of prescribing in hospitalized and primary care older patients [240-243].

Moreover, in a RCT conducted in Sweden among 400 patients 80 years or older, by adding a pharmacist to the intervention group reduction in drug-related readmissions (by 80%), in emergency department visits (by 47%) and in all hospital visits (by 16%)

was reported. The savings as a result of this intervention were \$230 per patient [244]. However, time to perform the review for the prescribed medications and patients' preferences are often an obstacle that limit the applicability and feasibility of this kind of intervention in the clinical practice [245].

- Computerized decision-making support systems

Computerized decision-making support systems have led to prevention or discontinuation of PIP in some studies [246, 247] Nonetheless, the application of information technology interventions implies also a potential hazard, if not accompanied with the collaboration and clinical decision of pharmacists and physicians [248].

The marked heterogeneity in the design, setting and outcome measures of these studies does not allow to make generalization of the level of amelioration regarding prescribing or patients' health [249].

Better knowledge on the health and economic impact of specific interventions on prescribing optimization would help to indicate the key areas which should be prioritized and enable informed decision-making.

### 4. Hospital discharge

#### 4.1 PIP and hospital discharge

Coleman defined care transition as "a set of actions designed to ensure the coordination and continuity of health care as patients transfer between different sites or levels of care" [250]. Hospital discharge, as a period associated with discontinuities in providers and in location of care, as well as with inadequate communication between hospital and community doctors, is commonly prone to medical errors. It represents a step of critical importance in care transition, especially in older patients, and it is often reported to be associated with adverse drug events and medication errors [251-253]. In a very recent study conducted in Israel among 300 hospitalized older patients, hospitalization resulted to an increase in the prevalence of PIP from 39.3% on admission to 46% at discharge [254].

A study performed in a Canadian teaching hospital found that about one in five patients had an adverse event after hospital discharge (laboratory abnormalities, symptom or MD visit, emergency department visits, hospital readmissions or death) and almost three quarters of the adverse events were related to medication [252]. In a similar study, almost all ADEs were due to newly prescribed medications or modifications in previously prescribed medications [253].

Table 8 shows the studies that have measured the frequency of PIP on hospital admission and at hospital discharge.

Study (year)	Setting / Country	y Frecuency of PIP		Criteria
[reference]		On admission	At discharge	used
Frankenthal D et al.	Acute geriatric	39.3%	46.0%	STOPP
Int J Clin Pharm	division / Israel			
(2015)				
[254]				
Galán Retamal C et	Internal medicine	71%	48%	Various
al. Farm Hosp	department /			
(2014)	Spain			
[209]				
Poudel A et al. Ann	Acute care	54.4%	49.5%	Beers
Pharmacother (2014)	hospital /			
[255]	Australia			
Onatade R et al.	Acute care	26.7%	22.6%	STOPP
Drugs Aging (2013)	hospital / UK			
[256]				
Bakken MS et al.	Intermediate-care	24%	35%	NORGEP
Scand J Prim Health	nursing home unit			
Care (2012)	and hospital			
[235]	wards / Norway			
Mansur N et al. Ann	Hospital / Israel	43.5%	44.4%	Beers
Pharmacother (2009)				
[257]				
Laroche ML et al.	Acute geriatric	66%	43.6%	Beers
Drugs Aging (2006)	unit / France			
[258]				

Table 8. Studies that	t compare PIP	frequency on	hospital a	admission and	discharge

The augmented risk for health problems in older people at the particular moment of hospital discharge is also explained by the recent change in health state as well as the frequent and sometimes drastic changes in medications prescriptions, which is rarely reflected by community care providers due to incomplete communication [253, 259, 260].

The most frequently identified types of PIP at hospital discharge according to STOPP criteria in different studies can be seen in Table 9.

Table 9.	Most frequently identified potentially inappropriate prescriptions (PIP) at
hospital d	lischarge according to STOPP criteria in other studies

Study (year)	Country	Participants and	Most frequent PIP	Ref.
		setting		
Galán Retamal	Spain	179 polypharmacy	Long-term (> 1 month),	
C et al. Farm		patients $\geq 65$ years	long-acting	209
Hosp (2014)		old / Internal	benzodiazepines	209
		medicine department		
Manias E et al.	Australia	200 patients $\geq 65$	Aspirin with no history	
Australas J		years old / Public	of coronary, cerebral or	
Ageing (2014)		teaching hospital	peripheral arterial	261
			disease or occlusive	
			arterial events	
Onatade R et al.	UK	195 patients $\geq 65$	Drugs adversely	
Drugs Aging		years old / Acute	affecting patients at risk	256
(2013)		care hospital	of falls	
Liu CL et al.	Taiwan	520 patients $\geq$ 65	Drugs adversely	
Arch Gerontol		years old / Veterans	affecting patients at risk	262
Geriatr (2012)		General Hospital	of falls	
Delgado	Spain	189 older patients /	Loop diuretic as first-line	
Silveira E et al.		Geriatric Department	monotherapy for	214
Rev Esp Geriatr		of university hospital	hypertension	214
Gerontol (2012)				
Pyszka LL et al.	USA	111 patients > 70	Medications without an	
Consult Pharm		years old / Veterans	appropriate diagnosis	263
(2010)		Affairs hospital		

Better organized primary care, especially coordination of care, would minimize avoidable hospitalization rates, especially for patients with multiple chronic conditions [264].

The fragmentation of healthcare makes it necessary to follow patients more closely after discharge.

**OBJECTIVES** 

1. To measure the frequency of PIP in older people ( $\geq 65$  years old) at hospital discharge identified by two different tools (Beers and STOPP criteria)

2. To analyze the association of PIP with different predictive factors (age, gender, Charlson Comorbidity Index, number of drugs prescribed at discharge, pharmacological group of each drug prescribed, the Hospital Specialty, length of hospital stay etc.)

3. To identify the drugs most commonly involved in PIP according to both criteria.

4. To identify the patients' characteristics that may influence the occurrence of PIP

5. To study the association between PIP in older patients at hospital discharge and health outcomes measured in the short to medium term, particularly mortality, number of hospital readmissions, primary care consultations, home visits and emergency treatment recorded from the date of hospital discharge to the last contact with the health system.

MATERIAL AND METHOD

### 1. Study design

Cross sectional study

#### 2. Reference population

The reference population consisted of older people (65 years and more) discharged from the University Specialty Hospital San Cecilio, Granada, during the period from July 1, 2011 to June 30, 2012. The hospital belongs to the Andalusian Health Service, serving the Granada Midwest Hospital area population of 346,682 inhabitants (about 50,962 older than 64 years).

### 3. Inclusion criteria

• Presenting a discharge between July 2011 and June 2012, both inclusive, from the services of surgery, traumatology, internal medicine and other medical specialties (including cardiology, gastro-intestinal, respiratory, endocrinology and nephrology).

• 65 years old or more

• Charlson Comorbidity Index  $\geq 2$  (obtained through personal history and diagnoses reflected in the hospital discharge report)

#### 4. Exclusion criteria

• Discharge due to transfer to another hospital

• Discharge due to death

• Discharge from the services of dermatology, ophthalmology and otorhinolaryngology.

# 5. Study population

The documentation service provided a list of patients 65 years old or more discharged during the study period for whom the reason of discharge was different from death or transfer to another hospital (N = 8154). A 15 % random sample of this group (N = 1,004) was drawn using the resampling option of Stata software (Stata Corp LP, College Station, TX, USA), in order to warrant 3 % accuracy after dropout patients who did not meet inclusion criteria. In total, 361 (40.0 %) patients were excluded

because the Charlson Comorbidity Index was lower than 2 and another 19 patients (1.9 %) because they were discharged from any one of the hospital services listed in the exclusion criteria. The final sample therefore included a total of 624 patients that fulfilled the inclusion criteria. This number allowed us to estimate a proportion of 20 % with an accuracy of 3 %, and arrive at significant differences for a 6 percentage point difference with a minimum power of 80 %.

## 6. Information Sources

– The Hospital database, provided through the Documentation Service for the period of study, gave each patient's history number, age, gender, Unified Medical Record Number, service of discharge, dates of admission and discharge, principal diagnosis and Diagnosis Related Group (DRG) code was directly obtained from the hospital Minimum Basic Data Set (MBDS).

- Clinical history: Discharge report.

Subsequently, detailed information including the primary diagnosis, the comorbidities, and the prescribed treatment at discharge was collected from patients' discharge reports (Spanish: informe de alta).

The minimum set of data that should be included in the clinical discharge reports of the National Health System in Andalucia are stated in the Royal Decree 1093/2010. Obligatory administrative and clinical data for each patient discharged from an Andalusian hospital are part of his electronic discharge report [265].

Patients data include:

- Name, First surname, second surname, date of birth, sex,

- ID, Passport number, European CIP, NASS, CIP of C. Autonoma, SNS code, No. of clinical history

- Domicile (Street type, number and name; floor, postal code, province, telephone)

- Reason of discharge (transfer to other service, to other hospital, to social health centre, to home, voluntary discharge, for exitus, other reason)

- Reason for hospitalization

- Type of hospitalization

- Antecedents (family hereditary diseases, previous illness, neonatal, obstetric and surgical history, allergies, toxic habits, preventive actions such as vaccinations, previous medication, functional situation, social and professional background)

- Current history

- Physical examination
- Summary of additional tests (laboratory, image, other tests)
- Evolution and comments

A study evaluating the quality of hospital discharge reports in 11 hospitals of Andalusia categorized 97.4% of these reports as adequate in terms of legislation requirements and expert recommendations. Among the inadequacies observed are the use of abbreviations, underreporting of relevant diseases, the absence of treatment plan description or follow-up recommendations and problems associated with the reconciliation of treatment [266].

When the required information regarding clinical and therapeutic data was unavailable or insufficient to apply the criteria, we consulted the electronic clinical history to review the complete medical history of the patient.

#### 7. Collection of information

The initial assessment including the review of patients' hospital discharge information was conducted between October 2012 and February 2013. We also collected information after discharge between December 2012 and March 2013 by consulting the database of the Clinical History Diraya\* for these patients.

\* Diraya (knowledge in Arabic language) is the software used since 2000 by the public health system in the region of Andalusia in Spain. The essence of this computing system is the electronic health file called health history (Spanish: historia de salud) which lists the administrative and health data of the patient. It gives detailed information about the patient including previous hospitalisations, health problems, treatments and performed tests, the family and medical history, allergies and more. Diraya is a unified Electronic Health Record (EHR) that enables the integration of all the information systems and healthcare management in the Primary Healthcare

Centers as well as mental health and emergency services, and outpatient specialized care in Andalusia [267, 268].

#### 8. Study variables

The independent study variables were: age; gender; Charlson Comorbidity Index (from 2 to 37, calculated using the calculator type.xls of Hall) [269]; number of drugs prescribed at discharge; pharmacological group of each drug prescribed (according to the Anatomical Therapeutic Chemical Pharmacological Subgroup Code, consisting of one letter, two numbers and two more letters); hospital service (we grouped the cases into three categories: surgery, internal medicine and other medical services); length of hospital stay and DRG code.

The dependent variables were: the number of PIP according to the two criteria used and the number of patients with at least one PIP in their treatment plan, according to the two criteria used (Beers 2012 update and STOPP 2008).

Using Excel 2007 (Microsoft Corporation, Redmond, WA, USA) we recorded the prescription of each drug included under either of the two criteria as well as the presence or absence of related pathologies. Subsequently, and independently for each of the indexes, an "ad hoc" algorithm was constructed by applying the conditions in Table 9 in order to catalog as appropriate or inappropriate each of these drugs. In this study we have used an adapted version of the 2008 version of the STOPP criteria and the 2012 version of the Beers criteria for PIP identification. For each drug included in the respective PIP criteria (Beers and STOPP) a value of 0 or 1 was assigned, being 1 when any of the grounds of inadequacy was satisfied and 0 when the drug was not prescribed or when it was not considered inappropriate. We finally noted the number of inadequacies.

We excluded from the Beers and STOPP criteria drugs not available in Spain. START criteria were not applied because patient follow-up was required. PIP associated with a history of falls and fractures were also omitted as only information at discharge was consulted, without follow-up data (a detailed list of the adapted criteria is given in Table 10).

In order to obtain the necessary information after discharge for the assessment of health outcomes associated with PIP, an independent researcher was provided with a list which contained for each patient the Unified Medical Record Number, the patient's date of birth and sex, the date of admission that determined the inclusion in the study and the Charlson index. The individualized consultation of each clinical history (via Diraya) allowed collecting information about the following variables from the date of hospital discharge to the date of history revision: PIP at discharge according to Beers criteria; PIP at discharge according to STOPP criteria; total number of drugs; main diagnosis at discharge; comorbidities. Mortality, number of hospital readmissions, primary care consultations, home visits and emergency treatment for each patient from the date of hospital discharge to the last contact with the health system were recorded.

Table 10. Adaptation of Beers criteria and STOPP criteria

Beers Criteria				STOP	P Criteria	
Drug Group (Specific drugs)	Inappropriate Prescription in presence of	Inappropriate Prescription except in case of	Drug Group (Specific drugs)	Inappropriate Prescription in presence of	Inappropriate Prescription except in case of	Inappropriate Prescription in association with
NSAIDs	Gastroduodenal Ulcer		NSAIDs	Gastroduodenal Ulcer without H2 antihistamines or PPI or misoprostol		
	Heart Failure			Moderate to severe hypertension		
	Renal Failure			Digestive bleeding		
COX-2 Inhibitors	Heart Failure		COX-2 Inhibitors			
Aspirin				Gastroduodenal Ulcer without H2 antihistamines or PPI or misoprostol		
			Aspirin		Antecedents of ischemic cardiopathy, cerebrovascular disease, peripheral arterial disease or arterial occlusion	
				Hemorrhagic disease		
						Warfarin without H2 antihistamines or PPI
Aspirin > 150 mg/d			Aspirin > 150 mg/d		Always	
Aspirin > 325 mg/d	Gastroduodenal Ulcer		Aspirin > 325 mg/d			
Indometacin Ketorolac Pentazocine	Alw	ays	Indometacin Ketorolac Pentazocine			
Meperidine	Delirium		Meperidine			
Tramadol	Epilepsy		Tramadol			

Beers Criteria			STOPP Criteria			
Drug Group (Specific drugs)	Inappropriate Prescription in presence of	Inappropriate Prescription except in case of	Drug Group (Specific drugs)	Inappropriate Prescription in presence of	Inappropriate Prescription except in case of	Inappropriate Prescription in association with
Diphenhydramine		Acute treatment of severe allergic reaction	Diphenhydramine			
H1 Antihistamines Brompheniramine Chlorpheniramine	Delirium		H1 Antihistamines Brompheniramine Chlorpheniramine			
Clemastine Cyproheptadine	Dementia		Clemastine Cyproheptadine			
Dexbrompheniramine Dexchlorpheniramine Diphenhydramine	Chronic constipation		Dexbrompheniramine Dexchlorpheniramine Diphenhydramine			
Doxylamine Hidroxyzine Prometazine Triprolidine	Prostatism		Doxylamine Hidroxyzine Prometazine Triprolidine			
Prometazine	Parkinson disease		Prometazine	Parkinson disease		
H2 Antihistamines Cimetidine	Delirium		H2 Antihistamines Cimetidine			
Famotidine Ranitidine	Dementia		Famotidine Ranitidine			
Antispasmodics Belladonna alkaloids Chlordiazepoxide Scopolamine		Palliative treatment	Antispasmodics Belladonna alkaloids Chlordiazepoxide Scopolamine			

Beers Criteria				STO	STOPP Criteria			
Drug Group (Specific drugs)	Inappropriate Prescription in presence of	Inappropriate Prescription except in case of	Drug Group (Specific drugs)	Inappropriate Prescription in presence of	Inappropriate Prescription except in case of	Inappropriate Prescription in association with		
Bladder relaxants Antimuscarinics Fexofenadine	Dementia		Bladder relaxants Antimuscarinics Fexofenadine	Dementia Chronic constipation				
Oxybutynin Solifenacin			Oxybutynin Solifenacin	Prostatism				
Tolterodine Trospium	Chronic constipation		Tolterodine	Glaucoma Extrapyramidalism				
Dipyridamole Ticlopidine Clopidogrel			Dipyridamole Ticlopidine Clopidogrel	Hemorrhagic disease				
Dipyridamol rapid release not associated	Alw	ays	Dipiridamol rapid release not associated					
Cilostazol	Heart Failure		Cilostazol					
Warfarin			Warfarin	Hemorrhagic disease				
Nitrofurantoin	Renal Failure		Nitrofurantoin					
Alpha blockers	Syncope		Alpha blockers					
Doxazosin Prazosin	Hypertension		Doxazosin Prazosin	Urinary incontinence				
Terazosin	Urinary incontinence		Terazosin					
Alpha agonists Clonidine Methyldopa	Alw	ays	Alpha agonists Clonidine Methyldopa					
Beta blockers			Beta blockers			Verapamil		
Non cardioselective beta blockers (Carteolol, Carvedilol,			Non cardioselective beta blockers (Carteolol, Carvedilol,	Chronic Obstructive				
Nadolol, Oxprenolol, Propranolol, Sotalol, Timolol, Labetalol, Levobunolol)			Nadolol, Oxprenolol, Propranolol, Sotalol, Timolol, Labetalol, Levobunolol)	Pulmonary Disease (COPD)				

Beers Criteria				STOPP Criteria			
Drug Group (Specific drugs)	Inappropriate Prescription in presence of	Inappropriate Prescription except in case of	Drug Group (Specific drugs)	Inappropriate Prescription in presence of	Inappropriate Prescription except in case of	Inappropriate Prescription in association with	
Antiarrhythmics Ia, Ic, III Amiodarone Dronedarone Flecainide Procainamide Propafenone Sotalol	Atrial fibrillation		Antiarrhythmics Ia, Ic, III Amiodarone Dronedarone Flecainide Procainamide Propafenone Sotalol				
Dronedarone	Heart Failure		Dronedarone				
Calcium antagonists	Heart Failure		Calcium antagonists	Heart Failure			
Diltiazem Verapamil	Chronic constipation		Diltiazem Verapamil	Chronic constipation			
Digoxin > 0,125 mg/d	Always		Digoxin > 0,125 mg/d	Renal Failure			
Spironolactone >	Heart Failure		Spironolactone >		•		
25mg/d	Renal Failure		25mg/d				
Triamterene	Renal Failure		Triamterene		1		
Loop diuretics Torasemide Furosemide			Loop diuretics Torasemide Furosemide	Hypertension without other antihypertensive drug			
Thiazides Hydrochlorothiazide Chlorthalidone Indapamide			Thiazides Hydrochlorothiazide Chlorthalidone Indapamide	Gout			

Beers Criteria			STOPP Criteria				
Drug Group (Specific drugs)	Inappropriate Prescription in presence of	Inappropriate Prescription except in case of	Drug Group (Specific drugs)	Inappropriate Prescription in presence of	Inappropriate Prescription except in case of	Inappropriate Prescription in association with	
Tricyclic	Dementia		Tricyclic	Dementia			
Antidepressants	Chronic constipation		Antidepressants	Chronic constipation			
Amitriptyline	Prostatism		Amitriptyline	Prostatism			
Chlordiazepoxide Clomipramine	Syncope		Chlordiazepoxide Clomipramine	Arrhythmia			
Doxepin	Delirium		Doxepin	Urinary retention			
Imipramine			Imipramine	Glaucoma			
Perphenazine			Perphenazine			Opioids or calcium	
Trimipramine			Trimipramine			antagonists	
Bupropion	Epilepsy		Bupropion				
SSRI			SSRI				
Fluoxetine			Fluoxetine				
Citalopram			Citalopram				
Duloxetine			Duloxetine	Hyponatremia			
Escitalopram			Escitalopram				
Paroxetine			Paroxetine				
Fluvoxamine			Fluvoxamine				
Sertraline			Sertraline				
Phenothiazines	Epilepsy		Phenothiazines				
Chlorpromazine	Parkinson disease		Chlorpromazine	Enilonary			
Clozapine Maprotiline			Clozapine	Epilepsy			
Olanzapine	Dementia		Maprotiline Olanzapine				
•	Delirium		<b>^</b>		1	1	
Chlorpromazine	Syncope		Chlorpromazine				
Olanzapine	Syncope		Olanzapine				
All antipsychotics	Dementia		· ·				

Beers Criteria				STOPP Criteria			
Drug Group (Specific drugs)	Inappropriate Prescription in presence of	Inappropriate Prescription except in case of	Drug Group (Specific drugs)	Inappropriate Prescription in presence of	Inappropriate Prescription except in case of	Inappropriate Prescription in association with	
Benzodiazepines Alprazolam Lorazepam	Dementia		Benzodiazepines Alprazolam				
Oxazepam Triazolam Clorazepate	Insomnia		Lorazepam Oxazepam Triazolam Clorazepate				
Chlordiazepoxide	Agitation		Chlordiazepoxide				
Clonazepam Diazepam Flurazepam Quazepam	Delirium		Clonazepam Diazepam Flurazepam Quazepam				
Zolpidem	Dementia		Zolpidem				
Chlorpropamide Glibenclamide	Always		Chlorpropamide Glibenclamide	Always			
Metoclopramide	Parkinson disease		Metoclopramide	Parkinson disease			
Loperamide Codeine Diphenoxylate			Loperamide Codeine Diphenoxylate	Diarrhea without cause Severe infectious acute gastroenteritis			
Acetylcholinesterase Inhibitors Pyridostigmine Neostigmine Galantamine Donepezil Chlorpromazine	Syncope		Acetylcholinesterase Inhibitors Pyridostigmine Neostigmine Galantamine Donepezil Chlorpromazine				
Oral corticosteroids	Delirium		Oral corticosteroids	COPD instead of inhaled corticosteroids			
Inhaled ipratropium			Inhaled ipratropium	Glaucoma			
Any regular prescription of two drugs of the same class					Always		

# Drugs in Beers criteria not considered in our study

# Drugs in STOPP criteria not considered in our study

Estrogens

Theophylline

Disopyramide Nifedipine immediate release Phenobarbital Testosterone Estrogens Growth hormone Insulin, sliding scale Megestrol Pioglitazone, Rosiglitazone Oral Pseudoephedrine Oral Phenylephrine Amphetamine Methylphenidate Theophylline Caffeine

# 9. Data analysis

The statistical package Stata, version 10.0 (Stata Corp LP) was used for data analysis.

• Descriptive analysis of the study population characteristics: frequency distribution for the qualitative variables, and measures of central tendency and dispersion for the quantitative variables.

• Estimated prevalence of PIP for each criteria and its 95 % confidence interval (CI), globally and stratified for different categories of the study variables.

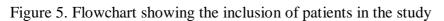
• Degree of agreement between the two criteria (Beers and STOPP) using the Kappa statistic.

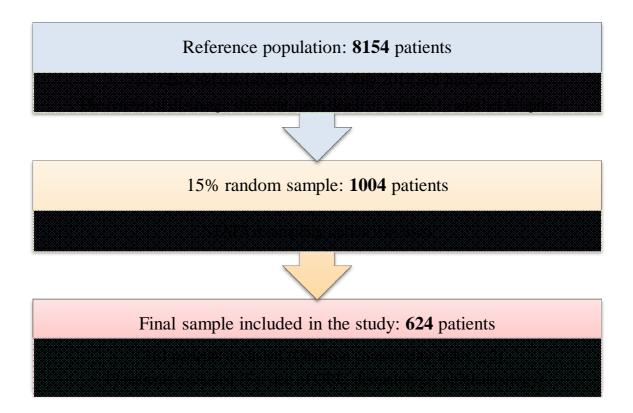
• We estimated the strength of the association between each variable and the presence of at least one PIP by calculating the odds ratio (OR) and 95% confidence interval (CI). Adjustment for confounding variables was performed using a multiple logistics regression model that included all variables with a statistically significant effect, along with the patients' sex and age. Both saturated and selected models were estimated by a stepwise forward algorithm with an entry level of p < 0.25.

RESULTS

# 1. Description of the study population

A population of 624 patients, with somewhat more men than women, was included in our study.





The median age was 78 years old (range 65–95). The population was distributed evenly in three groups of services: Surgery, Internal Medicine and Other Medical Services, and 32.5 % of the sample suffered from high comorbidity (Charlson Comorbidity Index  $\geq$  4). The number of drugs prescribed presented a median value of eight (range 1–21). Around 30% of all patients took 6 or less drugs and more than 20% of them took more than 11 drugs. The median length of stay in hospital was 7 days, ranging from 1 to 105 days.

Table 11 offers a detailed description of the population.

Table 11. Description of	of the population
--------------------------	-------------------

	1	1	
Variable	Category	Ν	%

Gender	Men	343	54.97%		
	Women	281	45.03%		
	65 - 74	216	34.62%		
Age (years)					
	75 – 84	296	47.44%		
	≥ 85	112	17.95%		
	Mean (SD)		1 (6.87)		
	Mediana (Range)	78.00	(65, 95)		
Service	Surgery	191	30.61%		
	Internal Medicine	177	28.37%		
	Other Medical Services	256	41.03%		
Charlson	2	253	40.54%		
Comorbidity	3	168	26.92%		
Index	4	100	16.03%		
	>= 5	103	16.51%		
	Mean (SD)	3.21 (1.43)			
	Mediana (Range)	3 (2	2, 10)		
Drugs number	6 or less	185	29.65%		
	7,8	140	22.44%		
	9, 10, 11	165	26.44%		
	More than 11	134	21.47%		
	Mean (SD)	8.57 (3.62)			
	Mediana (Range)	8 (	1, 21)		
Length of stay	7 days or less	318	50.96		
	More than 7 days	306 49.04			
	Mean (SD)	9.55	(8.84)		
	Mediana (Range)	7 (1	, 105)		

A very high proportion of patients (63.3%) suffered from moderate to severe hypertension. Frequent pathologies identified in our study population were also: antecedents of ischemic cardiopathy, cerebrovascular disease (CVD), peripheral arterial disease (PAD) or arterial occlusion, renal failure, cardiac failure, chronic obstructive pulmonary disease (COPD) and arrhythmia. The complete distribution of pathologies in the study population is given in Table 12.

Pathology	Ν	%
Moderate to severe hypertension	395	63,30
Antecedents of ischemic cardiopathy, CVD, PAD or arterial occlusion	209	33,49
COPD	165	26,44
Cardiac failure	172	27,56
Arrhythmia	159	25,48
Permanent atrial fibrillation	105	16,83
Renal failure	191	30,61
Gastro duodenal Ulcer	22	3,53
Prostatism	67	10,74
Dementia	42	6,73
Parkinson Disease	8	1,28
Gout	33	5,29

Table 12. Distribution of pathologies in the study population

A total of 5350 medications were prescribed to the patients included in our study.

The median number of medications per patient was 8 (range 1-21)

The most commonly prescribed groups of drugs according to the Anatomical Therapeutic Chemical (ATC) classification system were in this order: C (Cardiovascular system), A (Alimentary tract and metabolism), R (Respiratory system) and N (Nervous system).

Omeprazole was the most frequently prescribed drug (72.6% of patients), followed by furosemide (44.7% of patients) and aspirin (36.7% of patients).

Table 13 offers a detailed summary of the frequency of drugs (or drugs groups) prescribed in the studied sample.

Table 13. Global frequency of drugs (or drugs groups) prescribed

Drugs (or drugs group)		ency of use in the d sample
	Ν	%
Proton Pump Inhibitors	453	72,60%
Aspirin	206	33,01%
Benzodiazepines	165	26,44%
Beta-blockers	184	29,49%
Non-cardioselective beta-blockers	72	11,54%
Loop diuretics	279	44,71%
Thiazides	80	12,82%
Selective Serotonin Reuptake Inhibitors	42	6,73%
NSAIDs	111	17,79%
Dipyridamole	66	10,58%
Warfarin	81	12,98%
Oral corticosteroids	134	21,47%
Inhaled corticosteroids	157	25,16%
Ipratropium	68	10,90%
Calcium channel antagonists	52	8,33%
Verapamil	4	0,64%
Digoxin	19	3,04%
Spironolactone	17	2,72%
Aspirin > 150 mg	21	3,37%
Aspirin > 325 mg	2	0,32%
Zolpidem	19	3,04%
Metoclopramide	9	1,44%
Loperamide	9	1,44%
H2 Antihistamines	16	2,56%
Alpha-blockers	73	11,70%
Antimuscarinics	1	0,16%
Opioids	30	4,81%
Tramadol	21	3,37%
Antipsychotics	1	0,16%
Other Antipsychotics	38	6,09%
Tricyclic antidepressants	5	0,80%
Clorpromazine	2	0,32%
Olanzapine	2	0,32%
Quetiapine	7	1,12%
H1 Antihistamines	9	1,44%
Cholinesterase inhibitors	8	1,28%
Procainamide	13	2,08%
Dronedarone	1	0,16%

Antispasmodics	1	0,16%
COX-2 Inhibitors	3	0,48%
Cilostazol	1	0,16%

# 2. Results according to specific objectives

# 1. To measure the frequency of PIP in older people ( $\geq 65$ years old) at hospital discharge identified by two different tools (Beers and STOPP criteria)

The overall frequency of PIP was 22.9 % according to the Beers criteria (95 % CI 19.6–26.2 %) and 38.5 % (95 % CI 34.6–42.3 %) according to the STOPP criteria; in 13.6 % of the patients the prescriptions were simultaneously inappropriate for Beers and STOPP criteria.

Only 13 out of 143 patients with PIP showed more than one prescribed drug that met Beers criteria for inappropriateness; under STOPP criteria there were 64 patients (from 240) with more than one PIP (Table 14).

	Number of PIP / patient	Ν	%
PIP according	0	481	77,08
to Beers	1	130	20,83
	2 or more	13	2,08
PIP according	0	384	61,54
to STOPP	1	176	28,21
	2 or more	64	10,25

Table 14. Number of PIP / patient according to Beers and STOPP criteria

We estimated that the degree of agreement between the two criteria is 65.9 %, with Kappa 21.9 (SD 3.7) underlining a poor agreement between them (Table 15).

		PIP according	PIP according to STOPP criteria					
		Yes	No	_				
PIP according to	Yes	85 (13.62 %)	58 (9.29 %)	143 (22.92 %)				
Beers criteria								
	No	155 (24.84 %)	326 (52.24 %)	481 (77.08 %)				
Total		240 (38.46 %)	384 (61.54 %)	624				
Observed agreement	= 65.87 %							

# Table 15. Agreement between Beers and STOPP criteria

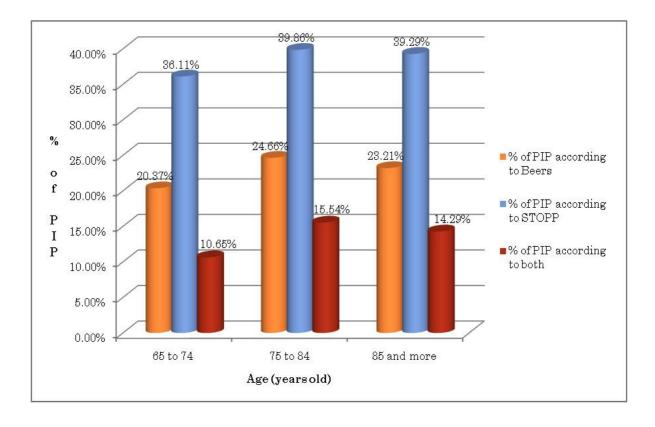
Expected agreement = 56.25 %

Kappa = 0.2198; SE = 0.0374

2. To analyze the association of PIP with different predictive factors (age, gender, Charlson Comorbidity Index, number of drugs prescribed at discharge, pharmacological group of each drug prescribed, the Hospital Specialty, length of hospital stay etc.)

No differences were found in the proportion of inappropriateness by age (Figure 6), gender or length of hospital stay (Table 16).

Figure 6. Frequency of PIP identified by Beers, STOPP and both criteria among three age groups of older people (N  $\square$  624)



Differences were, however, found in view of discharge service (Table 16), the frequency being significantly higher among patients from Internal Medicine (33.33% vs. 19.92% in other medical services and 17.28% in Surgery according to STOPP; 50.28% vs. 35.55% in other medical services and 31.41% in Surgery according to Beers criteria). There was a significantly higher frequency of PIP when the Charlson Index was 4 or 5 compared to an index of 3 or less, but only under Beers criteria (p < 0.005). PIP frequency was seen to rise significantly with the number of drugs prescribed according to both criteria (p < 0.01).

	PIP	accord	in <u>g</u> to l	Beers	PIP a	ccordin	ig to ST	<b>COPP</b>	PIP	P according to both		
Total	Ν	%	CI	95%	Ν	%	CI	95%	Ν	%	CI	95%
	143	22.92%	19.61%	- 26.22%	240	38.46%	34.63%	42.29%	85	13.62%	10.92%	16.32%
Gender	1											
Men	77	22.45%	18.02%	- 26.88%	129	37.61%	32.47%	42.75%	40	11.66%	8.25%	15.07%
Women	66	23.49%	18.51%	-28.46%	111	39.50%	33.76%	45.24%	45	16.01%	11.71%	20.32%
		NS				NS				NS		
Age (years)	)	1				1						
65-74	44	20.37%	14.98%	25.76%	78	36.11%	29.68%	42.54%	23	10.65%	6.52%	14.78%
75-84	73	24.66%	19.73%	29.59%	118	39.86%	34.27%	45.46%	46	15.54%	11.40%	19.68%
>=85	26	23.21%	15.34%	31.08%	44	39.29%	30.18%	48.39%	16	14.29%	7.76%	20.81%
		NS				NS				NS		
Service in c	harge											
Surgery	33	17.28%	11.89%	22.66%	60	31.41%	24.80%	38.03%	19	9.95%	5.68%	14.21%
Internal	59	22.220/		40.210/	00		42.00%	E7 ( 00/	41	22.14.0/	14.00%	20,410/
Medicine	59	33.33%	26.36%	40.31%	89	50.28%	42.88%	57.68%	41	23.16%	16.92%	29.41%
Other Medical	51	19.92%	15.01%	24.83%	91	35.55%	29.66%	41.43%	25	9.77%	6.12%	13.42%
Services	51	17.7270	13.0170	24.0370	71	33.3370	27.0070	1.4570	25	7.7770	0.1270	13.427
		p<0.01				P<0.01				P<0.01		
Charlson Co	omorbi	dity Inde	x	1								1
2	47	18.58%	13.77%	23.39%	89	35.18%	29.27%	41.09%	25	9.88%	6.19%	13.57%
3	32	19.05%	13.08%	25.01%	68	40.48%	33.02%	47.94%	19	11.31%	6.50%	16.12%
4	29	29.00%	20.04%	37.96%	42	42.00%	32.26%	51.74%	19	19.00%	11.26%	26.74%
5	35	33.98%	24.77%	43.19%	41	39.81%	30.29%	49.32%	22	21.36%	13.39%	29.33%
		p <				NS				p<0.01		
Number of o	drugs	0.005										
6 or less	24	12.97%	8.11%	17.84%	45	24.32%	18.11%	30.54%	13	7.03%	3.33%	10.73%
	26	18.57%	12.09%	25.05%	50	35.71%	27.73%	43.70%	17	12.14%	6.70%	17.58%
7,8	49	29.70%	22.69%	36.70%	69	41.82%	34.25%	49.38%	29	17.58%	11.74%	23.41%
9, 10, 11 More than												
11	44	32.84%	24.84%	40.83%	76	56.72%	48.28%	65.15%	26	19.40%	12.67%	26.14%
		P<0.01				P<0.01				P<0.005		
Length of s	tay											
7 days or	66	20.75%	16.28%	25.23%	114	35.85%	30.56%	41.14%	35	11.01%	7.55%	14.46%
less More than												
7 days	77	25.16%	20.28%	30.04%	126	41.18%	35.64%	46.71%	50	16.34%	12.18%	20.50%
*	1	NS	1	1	1	NS	1	1	1	P=0.052	1	1

Table 16. PIP frequency according to the criteria used, global and stratified for the study variables

NS – Not significant

The crude and adjusted association between study variables and PIP defined for Beers and STOPP criteria is shown in Table 17.

Variable	Beers Criteria						STOPP Criteria					
	cOR	CI	95%	aOR <sup>4</sup>	CI	95%	cOR	CIS	95%	aOR <sup>4</sup>	CI	95%
Gender <sup>1</sup>	1,00	0,69	1,46	1,04	0,70	1,54	1,05	0,76	1,44	1,07	0,76	1,55
Age (years)	1,02	0,99	1,05	1,03	1,00	1,06	1,01	0,99	1,04	1,02	0,99	1,04
Internal Medicine Service <sup>2</sup>	2,39	1,47	3,90	2,74	1,44	5,21	2,21	1,44	3,38	2,31	1,34	4,00
Other Medical Services <sup>2</sup>	1,19	0,73	1,93	1,60	0,86	2,99	1,20	0,81	1,79	1,43	0,85	2,38
Charlson comorbidity Index	1,16	1,03	1,32	1,00	0,84	1,20	1,05	0,94	1,18	0,98	0,85	1,13
Number of drugs	1,14	1,08	1,20	1,14	1,08	1,20	1,15	1,09	1,20	1,15	1,10	1,21
Length of hospital stay	1,01	0,99	1,03	1,01	0,98	1,03	1,01	0,99	1,03	1,00	0,99	1,03
Revision of clinical history <sup>3</sup>	1,46	0,96	2,22	1,76	1,13	2,74	1,31	0,90	1,91	1,52	1,02	2,26
Moderate to severe hypertension <sup>3</sup>	2,19	1,43	3,35	1,76	1,13	2,76	2,69	1,88	3,86	2,24	1,54	3,28
Antecedents of ischemic cardiopathy, CVD, PAD or arterial occlusion <sup>3</sup>	0,57	0,37	0,87	0,44	0,28	0,70	0,51	0,36	0,73	0,39	0,26	0,57
COPD <sup>3</sup>	1,32	0,88	1,99	1,08	0,69	1,68	2,01	1,40	2,89	1,79	1,21	2,63
Cardiac failure <sup>3</sup>	2,80	1,89	4,15	2,40	1,54	3,73	1,54	1,08	2,19	1,19	0,80	1,77
Arrhythmia <sup>3</sup>	2,57	1,72	3,83	2,29	1,50	3,48	1,46	1,02	2,11	1,25	0,85	1,83
Permanent	2,91	1,86	4,54	2,51	1,58	4,00	1,19	0,78	1,82	0,98	0,62	1,53

Table 17. Crude and adjusted association between study variables and PIP defined for Beers and STOPP criteria

atrial fibrillation <sup>3</sup>												
Renal failure <sup>3</sup>	2,74	1,86	4,04	2,36	1,52	3,65	1,27	0,90	1,80	1.03	0,70	1,54
Gastro duodenal Ulcer <sup>3</sup>	0,33	0,08	1,42	0,41	0,09	1,84	0,74	0,30	1,84	1,00	0,39	2,58
Prostatism <sup>3</sup>	2,21	1,30	3,78	2,71	1,48	4,97	0,70	0,41	1,21	0,68	0,38	1,22
Dementia <sup>3</sup>	7,23	3,73	14,03	8,21	4,05	16,62	1,50	0,80	2,80	1,50	0,77	2,89
Parkinson Disease <sup>3</sup>	2,04	0,48	8,64	1,44	0,31	6,75	1,61	0,40	6,50	1,05	0,24	4,66
Gout <sup>3</sup>	2,64	1,29	5,41	2,08	0,97	4,44	2,59	1,27	5,32	2,22	1,04	4,72

<sup>1</sup>Reference: men; <sup>2</sup>Reference: surgical services; <sup>3</sup>Reference: patients without this condition

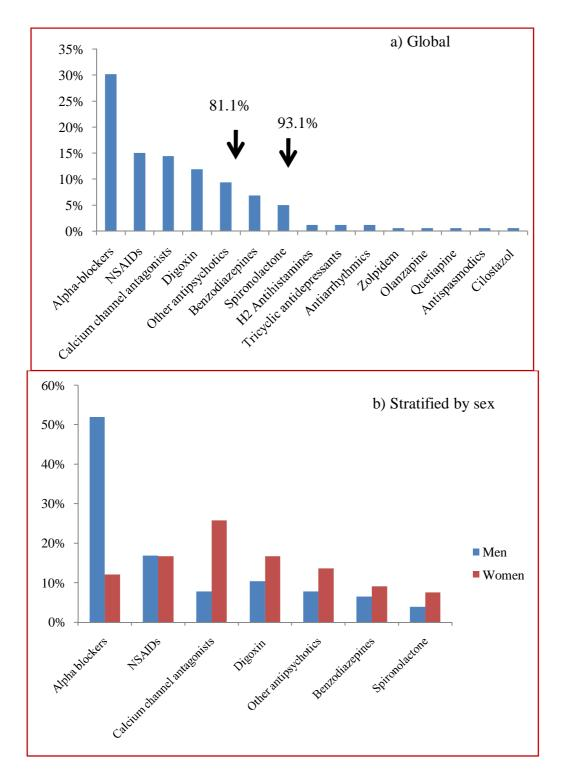
<sup>4</sup>Adjusted by sex, age, Charlson comorbidity index, number of drugs, and revision of clinical history

Abbreviations: CVD = cerebrovascular disease, PAD = peripheral arterial disease, COPD = chronic obstructive pulmonary disease

# 3. To identify the drugs most commonly involved in PIP according to both criteria.

Figure 7 and 8 indicate the drugs most commonly resulting in inappropriate prescribing. We found, for Beers criteria that they were (in this order): alpha blockers, NSAIDs, and calcium channel antagonists. For STOPP criteria, they were aspirin and NSAIDs. When stratified by sex, the most noteworthy difference is the predominance of calcium antagonists and digoxin in women and alpha blockers in men for Beers criteria, whereas for STOPP criteria they were NSAIDs in men and calcium channel antagonists and loop diuretics in women. Only five drugs were responsible for 81.1 and 76.7 % of PIP for Beers and STOPP criteria, respectively.

Figure 7. Drugs involved in Potentially Inappropriate Prescriptions according to Beers criteria (N = 156) a. globally: b. stratified by sex



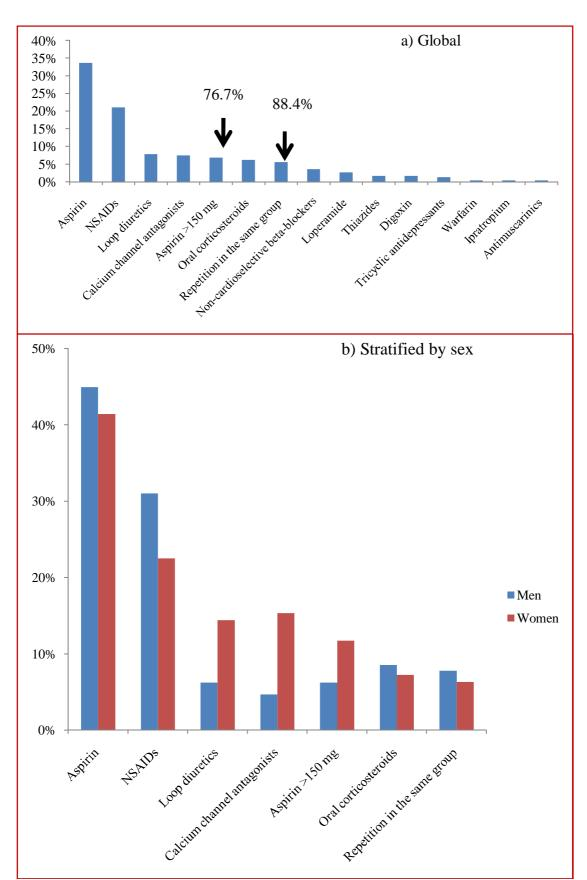


Figure 8. Drugs involved in Potentially Inappropriate Prescriptions according to STOPP criteria (N = 241) a. globally; b. stratified by sex

The most frequent drugs that contributed to PIP using the Beers criteria were alphablockers (such as doxazosin, prazosin, and terazosin), which were considered to be potentially inappropriate in 65.7% of the prescriptions or 48 patients (when prescribed in the presence of syncope, hypertension, or urinary incontinence). While digoxin at a dose of >0.125 mg was inappropriate in all 19 prescriptions according to the Beers criteria, calcium antagonists were considered to be inappropriate in only 23 patients (44.2% of the prescriptions, which were those associated with heart failure or chronic constipation).

When the STOPP criteria were used for PIP identification, the most common causes of inappropriateness were nonsteroidal anti-inflammatory drugs (NSAIDs) and aspirin, which were inappropriate in 65 (59.1%) and 104 (50.5%) of the prescriptions, respectively. NSAIDs are classified as inappropriate when prescribed in the presence of gastroduodenal ulceration without the concomitant use of antiulcer drugs, in the presence of digestive bleeding, or in patients with moderate to severe hypertension. The prescription of aspirin is potentially inappropriate in the presence of hemorrhagic disease or gastroduodenal ulceration, as for NSAIDs, as well as when associated with warfarin without the concomitant use of antiulcer drugs. Aspirin at a dose of >150 mg accounted for another 21 prescriptions, all of which were identified as inappropriate by the STOPP criteria. The latter constituted 3.3% of all prescriptions.

Table 18 shows the most important drugs or drugs groups classified as PIP and their global frequency of use in the studied sample.

Drugs or drugs groups	Global free use in the sample (	studied	PIP accor Beers crite	0	PIP according to STOPP criteria		
	N	%	N	%	N	%	
Alpha blockers	73	11,70	48	65,75	0		
NSAIDs	111	17,79	24	21,82	65	59,09	
Aspirin	206	33,01	-		104	50,49	
Calcium channel antagonists	52	8,33	23	44,23	23	44,23	
Digoxin	19	3,04	19	100	5	26,32	
Loop diuretics	279	44,71	-		24	8,60	
Benzodiazepines	165	26,44	11	6,67	-		
Aspirin 150 mg	21	3,37	-		21	100	

Table 18. Most frequent drugs or drug groups involved in potentially inappropriate prescriptions

# 4. To identify the patients' characteristics that may influence the occurrence of PIP

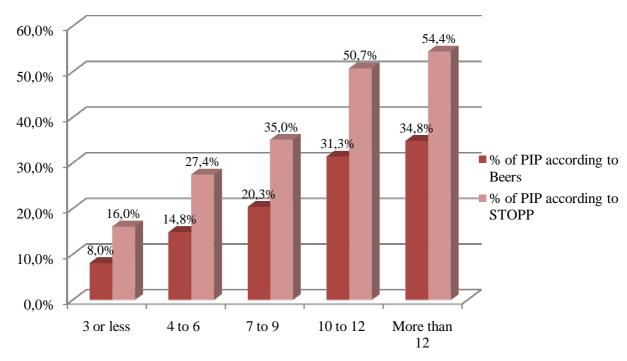
The patients' sex and length of hospital stay did not seem to be associated with PIP, unlike the type of hospital service, which was found to have a statistically significant influence (p < 0.01) according to both criteria (Table 16). The risk of PIP was higher among patients discharged from the internal medicine service (Beers: aOR, 2.7; 95% CI, 1.4–5.2; STOPP: aOR, 2.3; 95% CI, 1.3–4.0) than among patients discharged from surgical services (Table 17). The higher risk of PIP among patients discharged from the internal medicine service was not maintained when adjusting for confounding variables. Increasing age was a significant risk factor for PIP only when adjusting for other pathological conditions and the number of drugs using the Beers criteria. The Charlson comorbidity index was a risk factor for PIP according to the Beers criteria (aOR, 1.1; 95% CI, 1.0–1.3), but not when PIP were defined by the STOPP criteria.

The number of prescribed drugs was another evident risk factor for PIP, as shown in Table 19 and more clearly in Figure 9. Each additional drug increased the risk of PIP by 14% (Beers criteria) or 15% (STOPP criteria).

Table 19. Association of the number of drugs prescribed with the number of PIP detected according to Beers and STOPP criteria

Number of	Beers c	riteria	STOPP criteria		
drugs	Patients	Patients with	Patients	Patients with	
prescribed	without PIP	PIP	PIP without PIP		
3 or less	46	4	42	8	
4 to 6	115	20	98	37	
7 to 9	157	40	128	69	
10 to 12	103	47	74	76	
More than 12	60	32	42	50	
Total	481 (77.1%)	143 (22.9%)	384 (61.5%)	240 (38.5%)	

Figure 9. Association of the number of drugs prescribed with the number of PIP detected according to Beers and STOPP criteria



Number of drugs prescribed

Specific pathological conditions that influenced the occurrence of PIP as identified by the Beers criteria were hypertension, cardiac failure, arrhythmia, permanent atrial fibrillation, renal failure, prostatism, and particularly dementia (aOR, 8.2; 95% CI, 4.0–16.6). Conversely, preexisting ischemic cardiopathy, cerebrovascular disease, and peripheral arterial disease acted as protective factors (aOR, 0.4; 95% CI, 0.2–0.7). Analysis of the remaining analyzed pathological conditions revealed no significant association.

When the STOPP criteria were used for PIP identification, only hypertension, chronic obstructive pulmonary disease, and gout increased the risk of PIP, while the protective factors were identical to those identified using the Beers criteria (aOR, 0.3; 95% CI, 0.2–0.5).

Considering only the PIP associated with the five drugs or drugs groups most frequently used (Beers criteria: alpha-blockers, NSAIDs, calcium channel antagonists, digoxin, and benzodiazepines; STOPP criteria: aspirin, NSAIDs, loop diuretics, calcium channel antagonists and aspirin dose of >150 mg), the frequency of PIP was reduced from 22.9% to 19.7% and from 38.4% to 30.4%, respectively. The associated factors were almost identical between the two criteria (data not shown), the only difference being a lower effect of dementia in the STOPP criteria than in the Beers criteria (OR, 3.1; 95% CI, 1.5–6.3).

5. To study the association between PIP in older patients at hospital discharge and health outcomes measured in the short to medium term, particularly mortality, number of hospital readmissions, primary care consultations, home visits and emergency treatment recorded from the date of hospital discharge to the last contact with the health system.

Table 20 summarizes the events detected during follow-up after hospital discharge highlighting, according to STOPP criteria, the frequency of hospital readmissions within 30 days after discharge, which was higher for patients without PIP (p = 0.053) and a significant increase in the average number of domiciliary visits (43.7 versus 29.7) in patients with PIP, almost significantly.

Table 20. Detected events during stratified follow-up based on the existence or nonexistence of PIP according to STOPP criteria

STOPP	With PIP (N = 215)				Without PIP (N = 340)			
	Ν	%	Mean	SD	Ν	%	Mean	SD
Exitus	49	22,79	-	-	63	18,52	-	-
Hospitalization in the first month (**)	16	7,44	-	-	43	12,64	-	-
Number of hospitalizations			0,46	0,75			0,48	0,8
0	75	34,88	-	-	114	33,52	-	-
1	56	26,05	-	-	76	22,35	-	-
2	13	6,05	-	-	30	8,82	-	-
≥3	6	2,8	-	-	8	2,35	-	-
Number of emergency hospital visits	133	46,51	1,4	2,00	205	60,29	1,4	1,9
Number of primary care consultations			6,49	5,11			6,07	5,78
0	10	4,65			13	3,82		
1-3	65	30,23			123	36,17		
4-6	49	22,79			87	25,58		
7-9	36	16,74			47	13,82		
≥10	55	25,58			70	20,58		
Number of domiciliary visits (**)			0,43	1,07			0,29	0,96
0	167	77,67			281	82,64		
1	23	10,69			37	10,88		
2	17	7,90			16	4,70		
≥3	8	3,72			6	1,76		

\*\* Statistically significant differences (p≤0.05)

For PIP identified by Beers criteria (Table 21), no difference regarding health outcomes was observed between the two groups of patients generated.

Table 21. Detected events during stratified follow-up based on the existence or non-
existence of according to Beers criteria

Beers	With PIP (N = 126)			Without PIP (N = 429)				
	Ν	%	Mean	SD	Ν	%	Mean	SD
Exitus	27	21,42	-	-	85	19,81	-	-
Hospitalization in the first month	13	10,31	-	-	46	10,72	-	-
Number of hospitalizations			0,5	0,9			0,4	0,74
0	44	34,92	-	-	145	33,79	-	-
1	27	21,43	-	-	105	24,48	-	-
2	13	10,32	-	-	30	6,99	-	-
≥3	4	3,17	-	-	10	2,33	-	-
Number of emergency hospital visits	78	61,90	1,4	1,9	260	60,60	1,3	1,9
Number of primary care consultations			6,06	5,12			6,29	5,65
0	5	3,96			18	4,19		
1-3	44	34,92			144	33,56		
4-6	32	25,39			104	24,24		
7-9	18	14,28			65	15,15		
≥10	27	21,42			98	22,84		
Number of domiciliary visits			0,38	0,83			0,34	1,05
0	98	77,77			350	81,58		
1	13	10,31			47	10,95		
2	13	10,31			20	4,66		
≥3	2	1.59			12	2.79		

The effect of the collected variables on mortality is given in table 22. No association was found with sex; on the contrary, it was associated with age (4% increase of the annual risk) and with the Charlson comorbidity index with an increased mortality risk of 42% for each point increase.

Patients discharged from the Internal Medicine service showed higher mortality rates than those discharged from Surgery. Besides, the comorbidities associated with increased mortality were arrhythmia and dementia. Neither STOPP, nor Beers criteria had a significant influence on mortality, nor did the intersection between the two types of criteria. The possible effect of the most frequent groups of drugs classified as potentially inappropriate by either of the two criteria was assessed. For Beers criteria, no significant association was found; however spironolactone and digoxin stood out for the magnitude of the association which was maintained even when adjusted. For STOPP criteria, a significant and independent increase in mortality was observed when aspirin was inappropriately prescribed. This association was not found when all prescriptions of aspirin were analyzed.

	cOR	CI		aOR	CI	
Sex (ref. men)	1.10	0.73	1.67	1.04	0.66	1.62
Age (per year increase)	1.04	1.01	1.07	1.04	1.00	1.07
Internal Medicine	2.09	1.21	3.63	1.65	0.89	3.07
Surgery	1.35	0.80	2.29	1.20	0.69	2.11
Charlson comorbidity index	1.42	1.24	1.63	1.42	1.23	1.64
Number of drugs	0.99	0.94	1.05	0.96	0.90	1.02
Arrhythmia	1.83	1.18	2.86	1.63	1.01	2.64
Permanent atrial fibrillation	2.03	1.23	3.34	1.76	1.03	2.99
Dementia	2.54	1.20	5.36	1.92	0.87	4.26
Beers	1.10	0.68	1.80	1.05	0.68	1.64
Spironolactone_b	3.02	0.67	13.70	2.41	0.48	12.12
Digoxine according Beers	2.25	0.74	6.86	2.31	0.72	7.37
STOPP	1.30	0.85	1.98	1.19	0.76	1.87
Aspirin_s	1.72	1.04	2.85	1.74	1.02	2.97
Beta blockers_s	2.41	0.57	10.24	2.84	0.63	12.80
Digoxine according Stopp	8.04	0.72	89.43	4.98	0.41	59.85
Loop diuretics	2.39	0.92	6.23	1.69	0.62	4.63
PIP Both criteria	1.34	0.88	2.03	1.28	0.82	2.00

Table 22. Effect of PIP on mortality after discharge

Adjusted for age, sex, service of discharge, Charlson index and number of drugs

DISCUSSION

# 1. Discussion of the study methodology

#### 1.1 Study design

A cross sectional, retrospective study was designed including the period from 1 July 2011 to 30 June 2012. This type of design is the best to determine prevalence and is also used to identify associations with different variables. However, cross sectional studies do not provide an explanation whether this association is a cause or effect; neither do they establish the sequence of events [270].

# 1.2 Representativity of the study population

### **1.3 Quality of the collected information**

# 2. Discussion of the study results

## 2.1 Frequency of PIP

In our study we observed a very high frequency of PIP at the time of discharge. Yet there was also a wide variation depending on the indicator used—22.9 % for Beers criteria and 38.4 % for STOPP criteria. Altogether, 13.6 % of the prescriptions were identified as potentially inappropriate simultaneously for both criteria.

Comparisons with other studies must take into account the differences in the study setting and the health care system, which may be particularly affected by the authorized drugs and the funding model. Furthermore, the population included and their level of health care should be considered. Our study focuses on older people  $\geq 65$  years old; and we chose hospital discharge in view of the fact that the transition of care between hospital and domicile is associated with an increased risk of adverse events for patients.

The values obtained in patients' admission in a multicenter European study were higher than in this study. The overall PIM prevalence rate was 51.3% using STOPP

criteria, varying from 34.7% in Prague to 77.3% in Geneva, and 30.4% using Beers criteria, varying from 22.7% in Prague to 43.3% in Geneva, but as well as in our results a higher prevalence of PIP according to STOPP than according to Beers criteria was recorded [53].

Appraising 1,329 older patients in general practice, Ryan et al. [271] identified a somewhat lower prevalence of PIP, though very similar with both criteria, of 18.3 and 21.4 %. Almost the same results were reproduced in Germany; 21.7% (119,482) and 18.2% (98,465) of patients 65 years or older received at least one PIM prescription in 2003 and 2004, respectively (p < 0.001) [272]

A study conducted in India [273] determined prevalences of PIP of 24.6 and 13.3 %, respectively for Beers and STOPP criteria—the only example we found that attributes higher sensitivity to the Beers criteria. Our results, like those of other studies [53, 56, 271], point to higher PIP with STOPP than with Beers criteria.

No indicators led to significant differences related to gender or age, similarly to the findings of Ryan et al. [274] and unlike Nyborg et al. [130] and Goltz et al. [272]. The PIP percentage does not change with the length of hospital stay. PIP frequency increases with the number of drugs prescribed (P<0.01), as was reported by Gallagher et al. [53]. This is not surprising, as many of the items included under both criteria are based on the incompatibility between specific drugs and drugs with specific diseases. Differences concerning the type of specialty are also observed, with a higher frequency of PIP in Internal Medicine; similarly, Blasco Patiño [207] found 36.6 % PIP on admission in a Department of Internal Medicine, which may be explained by

the complex co-morbidity of these patients.

Perhaps the most interesting finding of our study is that, under either Beers or STOPP criteria, intervening on just five specific drugs (or drug groups) could mean as much as an 80 % reduction of PIP. The percentage rises to about 90 % if we focus on the seven most common drugs. Acting on the two drugs most often repeated in both criteria (alpha blockers, NSAIDs), the frequency of PIP could be reduced by 30 % according to Beers and 25 % with STOPP criteria.

These results suggest that simplifying the criteria by reducing the number of covered items would make it possible to apply them more readily, without reducing their usefulness.

There is very poor agreement between the two types of criteria studied here. The Kappa Index of 23.0 % obtained highlights the differences between the drugs

analyzed by each of these indices and the evaluation criteria used. Even when the inappropriateness refers to the same drug, it does not always coincide in terms of prescribed use. In fact, only calcium channel antagonists are listed as inappropriate in the same circumstances (23 cases) under both criteria. In contrast, NSAIDs are inappropriate in 65 cases according to STOPP and just 24 cases according to Beers criteria.

According to STOPP criteria, digoxin is assessed as inappropriate in only five cases, while Beers criteria list it as inappropriate in 19 cases; tricyclic antidepressants are inappropriate in four and two cases, respectively, for STOPP and Beers criteria. There were no cases of inappropriateness found for any of the other drugs included under both criteria.

# 2.2 Factors associated with PIP

A reduced frequency of PIP is a targeted intervention strategy for improved pharmacotherapy in older patients [42]. Identifying both the risk and protective factors associated with PIP would greatly help in their detection and careful consideration [201].

In various studies involving hospitalized older patients, polypharmacy was associated with or predicted the use of PIP using both criteria (Beers and STOPP) [53], only the STOPP criteria, [236, 275] or only the Beers 2012 updated criteria [276]. In the present study, a higher number of prescribed drugs was also found to be an important risk factor regardless of the criteria used for PIP identification. Even though the estimated HR is overestimated due to the high frequency of the studied event, the magnitude of the effect, an increase of 14% or 15% for each added drug respectively according to Beers and STOPP criteria, strongly suggests that this variable acts as a risk factor.

Being discharged from the internal medicine service was associated with a significantly higher risk of PIP than being discharged from surgical services. This may have been owing to the higher age of patients admitted to the internal medicine service; such patients generally have more comorbidities and prescribed drugs. However, this effect was maintained when the analysis was adjusted for these variables, including adjustment for the need to review the clinical history, which indirectly assesses the quality of the discharge report.

Unlike other studies, [130, 201, 233] we found no association between the frequency of PIP and increasing age or sex, with the exception of increasing age with the Beers criteria after adjustment for other pathological conditions and the number of drugs. The pathological conditions mostly associated with PIP in both criteria were moderate to severe hypertension (risk factors) and preexisting ischemic cardiopathy, cerebrovascular disease, and peripheral arterial disease (protective factors). Hypertension as an important risk factor is most clearly understood by analyzing both criteria because specific drug groups are considered to be inappropriate when prescribed in patients with hypertension (Beers: alpha blockers; STOPP: NSAIDs and loop diuretics). Preexisting ischemic cardiopathy, cerebrovascular disease, or peripheral arterial disease act as a protective factor for PIP according to both criteria. This can be easily explained for STOPP criteria by the fact that aspirin is not considered to be inappropriate in the presence of these conditions, however we have no any comparable explanation for Beers criteria.

When factors associated with PIP are analyzed separately for Beers and STOPP, other pathological conditions seem to have a greater influence, particularly dementia for Beers and chronic obstructive pulmonary disease for STOPP. Dementia ceased to be a risk factor with application of the STOPP criteria. This is explained by the fact that benzodiazepines are considered to be potentially inappropriate when prescribed in the presence of dementia only according to the Beers criteria. Chronic obstructive pulmonary disease acts as a risk factor only for the STOPP criteria because of the inappropriate prescription of non cardioselective beta-blockers. These drugs are always inappropriate according to the Beers criteria; however, when the STOPP criteria are used, they are considered to be inappropriate only in the presence of chronic obstructive pulmonary disease.

The pathological conditions that acted as risk factors for PIP only with the Beers criteria are explained by the specific drug–disease interactions described in this set of criteria, such as NSAIDs and spironolactone prescribed in the presence of renal failure and cardiac failure or antiarrhythmic drugs prescribed in the presence of permanent atrial fibrillation.

The differences identified in the present study reflect the different contents of the two criteria, suggesting the need for consensus on the optimal tool for PIP identification, as already noted by Vishwas et al. [273]. In the present study, the most prevalent drugs associated with PIP were alpha-blockers in the Beers criteria and NSAIDs and

aspirin in the STOPP criteria. Different studies exhibit wide variations in the drugs most frequently involved in PIP depending on the study setting and the tool used for PIP detection [232, 233, 262, 273].

Even after narrowing the PIP definition to only the five drug groups associated with more frequent PIP, the associated factors remained the same. However, the effect of dementia was reduced in the Beers criteria, which accounts for the omitted PIP (the potentially inappropriate prescription of H2 antihistamines, tricyclic antidepressants, and zolpidem).

The validation of prescribed treatment at discharge by clinical pharmacists would improve the quality of such treatment; unfortunately, human resources, at least in Spain, are often insufficient to perform it. Identifying the factors associated with increased risk of PIP would enable to select the groups of patients who would benefit more from medication reconciliation by pharmacists, therefore improving the efficiency of the intervention. It could also allow to generate an alert for a closer monitoring of these patients in primary care.

#### 2.3 Polypharmacy and PIP

A strong association between polypharmacy and negative clinical consequences has been reported in different healthcare settings, including hospital discharge [277]. A study conducted in 38 internal medicine wards in Italy found that 67% of patients were prescribed five or more drugs at hospital discharge [278], similarly to our findings.

Our study, like previous studies in this level of healthcare [72, 279], observed a clear increase in the number of PIP with higher number of drugs prescribed. Explicit criteria such as Beers and STOPP may be used as helping tools to identify PIP and to potentially avoid negative consequences associated with PIP. Using two different explicit criteria for PIP detection, we identified 30% and 38.5% of patients (according to Beers and STOPP criteria, respectively) with at least one PIP. These figures are lower than the prevalence of unnecessary drugs (44%) found by Hajjar et al. by applying an implicit set of criteria (MAI) for PIP detection [279]. Consistently with most studies [168], STOPP criteria were more sensitive than Beers criteria in detecting PIP.

#### 2.4 PIP and health outcomes

Our results show little relationship between potentially inappropriate prescriptions and health needs expressed in the short to medium term, although an almost significant increase is found in the number of domiciliary visits by the physician in the PIP group and a higher percentage of hospital readmissions in the first 30 days in the group without PIP.

Data is difficult to compare with previous studies, since potentially inappropriate prescriptions are generally measured in primary care. An increase of acute hospital admissions in the frail elderly is described secondary to potentially inappropriate prescriptions using STOPP criteria by Dalleur et al [129], but the sense of this association is not completely clear. A recent study among older patients in primary care showed that patients with PIP (identified by STOPP) had about two-fold increased risk in the expected rate of hospital accident and emergency visits [196].

In the study by Reich O. et al [190] cumulative levels of PIM use (defined by Beers criteria and Priscus list) acted significantly as a factor related to greater hospitalization rates. Also, Lau DT et al. found an association between inappropriate prescriptions in elderly nursing home residents and subsequent hospitalization and death, when the Beers criteria were used to identify PIP [183], while in another study among patients after hospital discharge, Beers criteria medications did not play an important role in adverse drug events [280]. Our study, similarly to that from Pasina L. et al [192] in hospitalized elderly patients found no association between PIP and death or return visits to the emergency department with neither of the two criteria.

The drugs most frequently classified as inappropriate according to Beers were the alpha blockers, NSAIDs, and calcium channel antagonists; none of them was independently associated with increased rate of hospitalization or increased use of services.

When STOPP criteria were used for PIP detection, aspirin and NSAIDs were responsible for over 50% of the cases classified as patients with PIP; in this case, there was a significant association between aspirin and patient mortality, which remained significant when adjusting for confounding variables.

If we accept, as noted repeatedly in the literature that the prescription of potentially inappropriate drugs is associated with increased healthcare costs and adverse events [183, 189, 190, 194, 204, 281], and that this effect is preventable [227, 282, 283], it is essential to identify tools that truly detect inappropriate prescribing and act on it, improving the safety of drug treatments, particularly among older patients with multiple pathologies.

# 2.5 Strength and weaknesses

The main strength of our study is the detection of PIP, with two different tools, in a moment of transition of care associated with a high risk for the patient, when a pharmacists' intervention may be implemented. The essential weakness is the limitation of the study population to a single hospital. The results need to be reproduced in hospitals and populations with other characteristics.

One limitation of the study is that data was collected from the clinical history, so patients' adherence is unknown. There may be probably an underreport of pathological conditions in the medical history, especially for those difficult to be identified during hospitalization, but included in Beers and STOPP criteria (such as pain, life expectancy, home oxygen therapy etc.).

We might have underestimated the prevalence of polypharmacy due to the application of an adapted version of Beers and STOPP criteria, where some groups of drugs were omitted, for example PIP associated with falls or fractures. The reason for this was the inavailability of follow-up data regarding falls or fractures.

## Limitations of the study

Regarding the contacts with the health system, only the data of the last contact has been collected, so we can only assess medium-term effects. It is logical to consider that the impact of PIP is higher in the first weeks after discharge.

Moreover, we lack information on the maintenance of potentially inappropriate prescriptions; in fact, the primary care physician might have changed some of the medications, which would lead to a reduced frequency of potentially inappropriate prescriptions, thus mitigating their potential effects. Additionally, the collected variables are not sufficient to correct the confusion. PIP are not considered as the only cause of health care utilization; factors such as polypharmacy or comorbidity factors might increase the demand on resources and healthcare costs [106, 281].

Finally, we must mention the absence of information on health care contacts outside the Andalusian Health Service. We lack information on 69 patients (11.1%), except in 22 cases listed as passive without the primary care record showing the date of exitus. This group has a significantly higher percentage of deaths compared to that obtained from followed-up patients (34.38% vs. 20.18%).

The limitations discussed above may explain the lack of association but we would also have to ask if inappropriate prescribing has been assessed correctly. We used two different indices, but elaborated with the same philosophy.

Successful approaches and interventions applied in other countries could serve as examples for safer prescribing.

There does not exist a separate geriatric service in the San Cecilio Hospital, neither does in Granada or Andalusia.

# 2.6 The challenge of PIP reduction and some recommendations

The selection of the best therapeutic option is far from easy in older patients with multiple comorbidities as a highly individualized assessment is required. Scarce data is available to guide the appropriate use of drugs in older people and a lack of age-specific protocols and guidelines is observed. Our study suggests that there is need for a nationwide strategy to reduce the high prevalence of PIP in older people, taking into account the factors associated with them.

As already suggested by Morandi et al [284], there is need for better coordination at this transition point, with attention to the rationale for each medication initiation and the discussion of the possibility to deprescribe. Possible solutions for reducing potential inappropriate drugs may include electronic medical records surveillance, routine clinical evaluation (performed by the geriatrician and clinical pharmacist) as well as medication reconciliation, and improved communication between discharging and accepting healthcare providers.

During hospital stay, the prescription of new medications should be considered in the context of the age-related physiological changes among older adults as well as the existing therapeutic regimens already established by previous prescribers.

Consideration of initial dose adjustment, along with frequent medication reconciliation and analysis of the medication list, are key to providing optimal pharmaceutical care for elderly patients.

Further research should shed light on the specific changes in the pharmacokinetics and pharmacodynamics processes in older patients, helping in the compilation of treatment protocols tailored to the particular needs of these patients.

At hospital discharge, a review of the complete medications prescribed to the older patient should be performed, either by the geriatrician or the clinical pharmacist. Through implementation of explicit and implicit criteria, discussion between health professionals and cautious analysis, a decision to minimize polypharmacy or deprescribe by reducing unnecessary medications is often required. It is undoubtedly a difficult task to be performed, yet finding solutions to this problem has become a critical priority among older people.

Although all medical conditions should be properly treated, simplifying drug regimens by removing medications that have limited clinical benefit, redundant or not indicated has to be considered.

Such a decision should be supported by a multidisciplinary team approach after a thorough analysis of the benefit / risk ratio of each drug prescribed.

Healthcare professionals involved in elderly care should be trained to become acquainted with available information tools and to consult electronic medical records.

The strengths and weaknesses of each type of criteria should be taken into consideration both when choosing a method for assessment and when interpreting the results. A selected group of drugs prone to be prescribed inappropriately should be carefully evaluated and monitored.

Educational interventions among health personnel to avoid inappropriate prescribing should be endorsed.

Detailed guidelines should be compiled in order to endorse evidence-based decisions about prescribing, individualisation of prescriptions among older people, continuous monitoring of therapeutic outcomes, and collaboration between medical professionals.

# **3.** Future perspectives / Application to the Albanian context

- Development of an adapted Albanian version of STOPP-START criteria and their application

Harmonization of recommendations and guidelines regarding prescribing in the older population has become indispensable in view of the rapid changes in global medical research and the necessity to offer the best possible treatment.

Using the same method in different European countries to identify potentially inappropriate prescriptions in the geriatric population promotes consistency and comparability of the results, but it also arises the need for their adaptation to the local context. STOPP criteria identify potentially inappropriate prescriptions, whereas START the omitted prescriptions of indicated drugs in the clinical situation of the patient; thus, their combined use can help in assessing both excessive and insufficient drug treatment. To enable their use as a helping tool in the everyday clinical practice, these criteria should be adapted (tailored) to the local characteristics of drug availability and prescriptions. Adapted versions of them are compiled in the majority of the European countries, such as the Netherlands [174], Spain [172] and France [171] and we have adapted an Albanian version for being an effective and valuable instrument in clinical practice in Albania and other Albanian-speaking countries.

The original STOPP-START criteria [285, 286] along with their adapted versions in other countries were taken into consideration [171-174]. Two authors from Albania (K.H. and E.B.) and one from Kosovo (D.Sh.) performed independently a first translation in a blind manner to determine which should be the final version. Their translations were compared and discrepancies were resolved by discussion. When necessary, a fourth person was also consulted (D.Xh.) to reach a consensus. Afterwards, a check regarding drugs available in Albania and Kosovo was conducted, to exclude possible unnecessary criteria. The required information was obtained from the National Center for the Control of Drugs of Albania and the Kosovo Agency for Medicinal Products.

The final document in Albanian included all 65 STOPP and 22 START criteria and it is fully presented in Annex 3.

There have been no previous attempts to adapt or implement any helping tool for identifying inappropriate prescription in the geriatric population in Albania, unlike other countries [171-174]. The challenge to mitigate potentially inappropriate prescriptions can be addressed only if there is a dissemination of the methods and tools to identify them among the medical community. This first attempt to adapt the criteria will be followed by their application in clinical practice, for research and preventive reasons, and their subsequent validation in Albania.

We believe that further research about prescription appropriateness in older people in our country would allow understanding the extent of the problem and contribute in the potential preventability of medication error.

Future studies are warranted to evaluate the appropriateness of prescribing in older adults across different hospital facilities in Spain and especially in Albania, as well as the association with adverse drug events, hospitalization and mortality.

As an essential part of multidisciplinary teams, the role of clinical pharmacists in drug therapy optimization, on monitoring and reducing inappropriate prescribing should be furthermore defined and promoted.

# CONCLUSIONS

- The frequency of PIP at discharge is very high, as it affects about one in five patients with reference to the more restrictive criteria of Beers, or four out of 10 with STOPP criteria. Moreover, it increases with the number of prescribed drugs. This high prevalence of PIP at discharge should be a concern in Spanish hospitals.
- 2. It is possible to identify a few drugs responsible for most cases of PIP, which means that more efficient surveillance and control procedures could reduce it. By intervening in five drug groups, about 80 % of PIP might be avoided according to either of the two criteria. The limited number of drugs involved in the majority of PIP suggests that simplifying STOPP and Beers criteria by reducing the number of covered items could facilitate their use without affecting usefulness.
- 3. Pharmacists must be involved in PIP detection at hospital discharge; establishing an appropriate target population group and choosing a few drugs to review could be the most efficient approach.
- 4. Risk factors for PIP according to both criteria used (Beers and STOPP) were discharge from the internal medicine service, a higher number of prescribed drugs, and the presence of moderate to severe hypertension. Conversely, preexisting ischemic cardiopathy, cerebrovascular disease, peripheral arterial disease, and arterial occlusion acted as protective factors. For the Beers criteria, additional pathological conditions were found to increase the risk of PIP, namely cardiac failure, arrhythmia, permanent atrial fibrillation, renal failure, and particularly dementia.
- 5. Overall, the results of this study revealed differences between the risk factors for PIP depending on the type of criteria used to define PIP. However, both sets of criteria highlight the importance of polypharmacy and hypertension management on prevention of PIP.
- 6. Our results do not confirm the existence of a relationship between potentially inappropriate prescriptions identified by Beers or STOPP criteria and the use of health services in the medium term, although a significantly higher number of visits was recorded.
- 7. No association was found between the prescription of potentially inappropriate drugs and post-hospital mortality with any of the two sets of criteria used for

their detection. However, the inappropriate prescription of aspirin according to the STOPP criteria behaved as an independent risk factor for mortality.

8. We lacked information that would allow us to limit follow-up periods after discharge; furthermore, we had no information on the treatment changes performed by general practitioners. Future research needs to be done to determine the short-term effects of PIP at discharge on the use of health care resources or on mortality, as well as the influence of medications review and monitoring of prescriptions by general practitioners (family doctors), ideally in collaboration with clinical pharmacists.

## REFERENCES

1. Roebuck J. When does old age begin?:the evolution of the English definition. Journal of Social History. 1979;12(3):416-28.

2. Gorman M. Development and the rights of older people. In: Randel J, et al., Eds. The ageing and development report: poverty, independence and the world's older people. London, Earthscan Publications Ltd., 1999:3-21.

3. WHO Centre for Health Development Ageing and Health Technical Report, Volume 5. A Glossary of Terms for Community Health care and Services for Older Persons. 2014.

4. Sieber CC. The elderly patient--who is that?. Internist (Berl). 2007 Nov;48(11):1190, 1192-4.

 Borchelt M. Important aspects of geriatric pharmacotherapy.
 Bundesgesundheitsblatt Gesundheitsforschung Gesundheitsschutz. 2005 May;48(5):593-8.

6. United Nations, Department of Economic and Social Affairs, Population Division (2013). World Population Ageing 2013.ST/ESA/SER.A/348.

7. World Health Statistics 2014, Part II Highlighted topics, p. 44 http://www.who.int/gho/publications/world health statistics/2014/en/

8. http://www.who.int/mediacentre/factsheets/fs290/en/ last updated in May 2014.

9. Harper S. Economic and social implications of aging societies. Science. 2014 Oct 31;346(6209):587-91.

10. World Health Statistics 2014, Part III Global Health Indicators, p. 66, p. 60. http://www.who.int/gho/publications/world\_health\_statistics/2014/en/

11. World Health Statistics 2014, Part II Highlighted topics, p. 43

http://www.who.int/gho/publications/world\_health\_statistics/2014/en/

12.http://ec.europa.eu/eurostat/statistics-

explained/index.php/Population\_structure\_and\_ageing#

13. Arai H, Ouchi Y, Yokode M, Ito H, Uematsu H, Eto F, Oshima S, Ota K, Saito Y, Sasaki H, Tsubota K, Fukuyama H, Honda Y, Iguchi A, Toba K, Hosoi T, Kita T; Members of Subcommittee for Aging. Toward the realization of a better aged society: messages from gerontology and geriatrics. Geriatr Gerontol Int. 2012 Jan;12(1):16-22.

14. Katzung BG, Masters SB, Trevor AJ, Basic & Clinical Pharmacology, 12th edition, McGraw-Hill, ISBN: 978-0-07-176402-5, p.1051.

15. Kaur J. A comprehensive review on metabolic syndrome. Cardiol Res Pract. 2014;2014:943162.

16. Vogeli C, Shields AE, Lee TA, Gibson TB, Marder WD, Weiss KB, Blumenthal D. Multiple chronic conditions: prevalence, health consequences, and implications for quality, care management, and costs. J Gen Intern Med. 2007 Dec;22 Suppl 3:391-5. Review.

17. Harada CN, Natelson Love MC, Triebel KL. Normal cognitive aging. Clin Geriatr Med. 2013 Nov;29(4):737-52.

18. Chapman DP, Williams SM, Strine TW, Anda RF, Moore MJ. Dementia and its implications for public health. Prev Chronic Dis. 2006 Apr;3(2):A34.

19. http://www.who.int/mediacentre/factsheets/fs362/en/

20. Garin N, Olaya B, Moneta MV, Miret M, Lobo A, Ayuso-Mateos JL, Haro JM. Impact of multimorbidity on disability and quality of life in the Spanish older population. PLoS One. 2014 Nov 6;9(11):e111498.

21. Europeans of retirement age: chronic diseases and economic activity. Harbers MM Achterberg PW. No SC 2011 62 51, implementing Framework Contract No EAHC/2010/Health/01 (Lot 1).

http://ec.europa.eu/health/major\_chronic\_diseases/docs/rivm\_report\_retirement\_en.pd f

22. Hunter DJ, Reddy KS. Noncommunicable diseases. N Engl J Med. 2013 Oct 3;369(14):1336-43.

23. Berner YN. The challenge of geriatric medicine in the twenty-first century. Harefuah. 2012 Sep;151(9):518-9, 557.

24. Scheen AJ. [Pharmacotherapy in the elderly: primum non nocere!]. Rev Med Liege. 2014 May-Jun;69(5-6):282-6.

25. Onder G, van der Cammen TJ, Petrovic M, Somers A, Rajkumar C. Strategies to reduce the risk of iatrogenic illness in complex older adults. Age Ageing. 2013 May;42(3):284-91.

26. Nadai M, Katoh M. [Changes in pharmacokinetics in elderly patients]. Nihon Rinsho. 2013 Jun;71(6):999-1003. Review.

27. Mangoni AA, Jackson SH. Age-related changes in pharmacokinetics and pharmacodynamics: basic principles and practical applications. Br J Clin Pharmacol. 2004 Jan;57(1):6-14. Review.

28. Shi S, Klotz U. Age-related changes in pharmacokinetics. Curr Drug Metab. 2011Sep;12(7):601-10. Review.

29. Shi S, Mörike K, Klotz U. The clinical implications of ageing for rational drug therapy. Eur J Clin Pharmacol. 2008 Feb;64(2):183-99.

30. McLean AJ, Le Couteur DG. Aging biology and geriatric clinical pharmacology. Pharmacol Rev. 2004 Jun;56(2):163-84. Review.

31. Hilmer SN, Shenfield GM, Le Couteur DG. Clinical implications of changes in hepatic drug metabolism in older people. Ther Clin Risk Manag. 2005 Jun;1(2):151-6.

32. Kinirons MT, O'Mahony MS. Drug metabolism and ageing. Br J Clin Pharmacol.2004 May;57(5):540-4. Review.

33. Sera LC, McPherson ML. Pharmacokinetics and pharmacodynamic changes associated with aging and implications for drug therapy. Clin Geriatr Med. 2012 May;28(2):273-86.

34. Turnheim K. When drug therapy gets old: pharmacokinetics and pharmacodynamics in the elderly. Exp Gerontol. 2003 Aug;38(8):843-53. Review.

35. Bowie MW, Slattum PW. Pharmacodynamics in older adults: a review. Am J Geriatr Pharmacother. 2007 Sep;5(3):263-303. Review.

36. Humphreys G. The health-care challenges posed by population ageing. Bull World Health Organ. 2012 Feb 1;90(2):82-3.

37. Harugeri A, Joseph J, Parthasarathi G, Ramesh M, Guido S. Prescribing patternsand predictors of high-level polypharmacy in the elderly population: A prospective surveillance study from two teaching hospitals in India. Am J Geriatr Pharmacother. 2010;8(3):271-80.

38. Ahmed B, Nanji K, Mujeeb R, Patel MJ. Effects of Polypharmacy on Adverse Drug Reactions among Geriatric Outpatients at a Tertiary Care Hospital in Karachi: A Prospective Cohort Study. PLoS One. 2014;9(11):e112133.

39. Colley CA, Lucas LM. Polypharmacy: the cure becomes the disease. J Gen Intern Med. 1993;8(5):278-83. Review.

40. Gillette C, Prunty L, Wolcott J, Broedel-Zaugg K. A new lexicon for polypharmacy: Implications for research, practice, and education. Res Social Adm Pharm. 2014. pii: S1551-7411(14)00314-3.

41. Scheen AJ. Pharmacotherapy in the elderly: primum non nocere! Rev Med Liege. 2014;69(5-6):282-6.

42. Topinková E, Baeyens JP, Michel JP, Lang PO. Evidence-based strategies for the optimization of pharmacotherapy in older people. Drugs Aging. 2012;29(6):477-94.

43. Petrone K, Katz P. Approaches to appropriate drug prescribing for the older adult. Prim Care. 2005;32(3):755-75.

44. Walsh EK, Cussen K. "Take ten minutes": a dedicated ten minute medication review reduces polypharmacy in the elderly. Ir Med J. 2010 Sep;103(8):236-8.

45. Cherubini A, Corsonello A, Lattanzio F. Underprescription of beneficial medicines in older people: causes, consequences and prevention. Drugs Aging. 2012 Jun 1;29(6):463-75.

46. Betteridge TM, Frampton CM, Jardine DL. Polypharmacy--we make it worse! A cross-sectional study from an acute admissions unit. Intern Med J. 2012 Feb;42(2):208-11.

47. Silveira EA, Dalastra L, Pagotto V. Polypharmacy, chronic diseases and nutritional markers in community-dwelling older. Rev Bras Epidemiol. 2014 Dec;17(4):818-29.

48. Kojima G, Bell C, Tamura B, Inaba M, Lubimir K, Blanchette PL, Iwasaki W, Masaki K. Reducing cost by reducing polypharmacy: the polypharmacy outcomes project. J Am Med Dir Assoc. 2012 Nov;13(9):818.e11-5.

49. Fried TR, O'Leary J, Towle V, Goldstein MK, Trentalange M, Martin DK. Health outcomes associated with polypharmacy in community-dwelling older adults: a systematic review. J Am Geriatr Soc. 2014 Dec;62(12):2261-72.

50. McMahon CG, Cahir CA, Kenny RA, Bennett K. Inappropriate prescribing in older fallers presenting to an Irish emergency department. Age Ageing. 2014 Jan;43(1):44-50.

51. Frankenthal D, Lerman Y, Kalendaryev E, Lerman Y. Potentially inappropriate prescribing among older residents in a geriatric hospital in Israel. Int J Clin Pharm. 2013 Oct;35(5):677-82.

52. Prithviraj GK, Koroukian S, Margevicius S, Berger NA, Bagai R, Owusu C. Patient Characteristics Associated with Polypharmacy and Inappropriate Prescribing of Medications among Older Adults with Cancer. J Geriatr Oncol. 2012 Jul 1;3(3):228-237.

53. Gallagher P, Lang PO, Cherubini A, Topinková E, Cruz-Jentoft A, Montero Errasquín B, Mádlová P, Gasperini B, Baeyens H, Baeyens JP, eMichel JP, O'Mahony D. Prevalence of potentially inappropriate prescribing in an acutely ill population of older patients admitted to six European hospitals. Eur J Clin Pharmacol. 2011 Nov;67(11):1175-88.

54. Varallo FR, Capucho HC, Planeta CS, Mastroianni Pde C. Safety assessment of potentially inappropriate medications use in older people and the factors associated with hospital admission. J Pharm Pharm Sci. 2011;14(2):283-90.

55. Holguín-Hernández E, Orozco-Díaz JG. Potentially inappropriate medication in elderly in a first level hospital, Bogota 2007. Rev Salud Publica (Bogota). 2010 Apr;12(2):287-99.

56. Gallagher PF, Barry PJ, Ryan C, Hartigan I, O'Mahony D. Inappropriate prescribing in an acutely ill population of elderly patients as determined by Beers' Criteria. Age Ageing. 2008 Jan;37(1):96-101.

57. Hanlon JT, Artz MB, Pieper CF, Lindblad CI, Sloane RJ, Ruby CM, Schmader KE. Inappropriate medication use among frail elderly inpatients. Ann Pharmacother. 2004 Jan;38(1):9-14.

58. Onder G, Landi F, Cesari M, Gambassi G, Carbonin P, Bernabei R; Investigators of the GIFA Study. Inappropriate medication use among hospitalized older adults in Italy: results from the Italian Group of Pharmacoepidemiology in the Elderly. Eur J Clin Pharmacol. 2003 Jun;59(2):157-62.

59. Terán-Álvarez L, González-García MJ, Rivero-Pérez AL, Alonso-Lorenzo JC, Tarrazo-Suárez JA. Potentially inappropriate prescription according to the "STOPP" Criteria in heavily polymedicated elderly patients.. Semergen. 2014 Dec 29. pii: S1138-3593(14)00449-3.

60. Rasu RS, Iqbal M, Hanifi S, Moula A, Hoque S, Rasheed S, Bhuiya A. Level, pattern, and determinants of polypharmacy and inappropriate use of medications by village doctors in a rural area of Bangladesh. Clinicoecon Outcomes Res. 2014 Dec 3;6:515-21.

61. Cassoni TC, Corona LP, Romano-Lieber NS, Secoli SR, de Oliveira Duarte YA, Lebrão ML. Use of potentially inappropriate medication by the elderly in São Paulo, Brazil: SABE Study. Cad Saude Publica. 2014 Aug;30(8):1708-20.

62. Galvin R, Moriarty F, Cousins G, Cahir C, Motterlini N, Bradley M, Hughes CM, Bennett K, Smith SM, Fahey T, Kenny RA. Prevalence of potentially inappropriate prescribing and prescribing omissions in older Irish adults: findings from The Irish LongituDinal Study on Ageing study (TILDA). Eur J Clin Pharmacol. 2014 May;70(5):599-606.

63. Bradley MC, Motterlini N, Padmanabhan S, Cahir C, Williams T, Fahey T, Hughes CM. Potentially inappropriate prescribing among older people in the United Kingdom. BMC Geriatr. 2014 Jun 12;14:72.

64. Baldoni Ade O, Ayres LR, Martinez EZ, Dewulf Nde L, Dos Santos V, Pereira LR. Factors associated with potentially inappropriate medications use by the elderly according to Beers criteria 2003 and 2012. Int J Clin Pharm. 2014 Apr;36(2):316-24.

65. Zimmermann T, Kaduszkiewicz H, van den Bussche H, Schön G, Brettschneider C, König HH, Wiese B, Bickel H, Mösch E, Luppa M, Riedel-Heller S, Werle J, Weyerer S, Fuchs A, Pentzek M, Hänisch B, Maier W, Scherer M, Jessen F; AgeCoDe-Study Group. Potentially inappropriate medication in elderly primary care patients : A retrospective, longitudinal analysis. Bundesgesundheitsblatt Gesundheitsforschung Gesundheitsschutz. 2013 Jul;56(7):941-9.

66. Holmes HM, Luo R, Kuo YF, Baillargeon J, Goodwin JS. Association of potentially inappropriate medication use with patient and prescriber characteristics in Medicare Part D. Pharmacoepidemiol Drug Saf. 2013 Jul;22(7):728-34.

67. Bell JS, Ahonen J, Lavikainen P, Hartikainen S. Potentially inappropriate drug use among older persons in Finland: application of a new national categorization. Eur J Clin Pharmacol. 2013 Mar;69(3):657-64.

68. Oliveira MG, Amorim WW, de Jesus SR, Rodrigues VA, Passos LC. Factors associated with potentially inappropriate medication use by the elderly in the Brazilian primary care setting. Int J Clin Pharm. 2012 Aug;34(4):626-32.

69. Buck MD, Atreja A, Brunker CP, Jain A, Suh TT, Palmer RM, Dorr DA, Harris CM, Wilcox AB. Potentially inappropriate medication prescribing in outpatient practices: prevalence and patient characteristics based on electronic health records. Am J Geriatr Pharmacother. 2009 Apr;7(2):84-92.

70. Stafford AC, Alswayan MS, Tenni PC. Inappropriate prescribing in older residents of Australian care homes. J Clin Pharm Ther. 2011 Feb;36(1):33-44.

71. Steinman MA, Landefeld CS, Rosenthal GE, Berthenthal D, Sen S, Kaboli PJ. Polypharmacy and prescribing quality in older people. J Am Geriatr Soc. 2006 Oct;54(10):1516-23.

72. Gray SL, Hedrick SC, Rhinard EE, Sales AE, Sullivan JH, Tornatore JB, Curtis MP. Potentially inappropriate medication use in community residential care facilities. Ann Pharmacother. 2003 Jul-Aug;37(7-8):988-93.

73. Sloane PD, Zimmerman S, Brown LC, Ives TJ, Walsh JF. Inappropriate medication prescribing in residential care/assisted living facilities. J Am Geriatr Soc. 2002 Jun;50(6):1001-11.

74. Hosia-Randell HM, Muurinen SM, Pitkälä KH. Exposure to potentially inappropriate drugs and drug-drug interactions in elderly nursing home residents in Helsinki, Finland: a cross-sectional study. Drugs Aging. 2008;25(8):683-92.

75. Mamun K, Lien CT, Goh-Tan CY, Ang WS. Polypharmacy and inappropriate medication use in Singapore nursing homes. Ann Acad Med Singapore. 2004 Jan;33(1):49-52.

76. Lao CK, Ho SC, Chan KK, Tou CF, Tong HH, Chan A. Potentially inappropriate prescribing and drug-drug interactions among elderly Chinese nursing home residents in Macao. Int J Clin Pharm. 2013 Oct;35(5):805-12.

77. Hamano J, Tokuda Y. Inappropriate prescribing among elderly home care patients in Japan: prevalence and risk factors. J Prim Care Community Health. 2014 Apr 1;5(2):90-6.

78. Vieira de Lima TJ, Garbin CA, Garbin AJ, Sumida DH, Saliba O. Potentially inappropriate medications used by the elderly: prevalence and risk factors in Brazilian care homes. BMC Geriatr. 2013 May 30;13:52.

79. Blanco-Reina E, Ariza-Zafra G, Ocaña-Riola R, León-Ortíz M, Bellido-Estévez I. Optimizing elderly pharmacotherapy: polypharmacy vs. undertreatment. Are these two concepts related? Eur J Clin Pharmacol. 2015 Feb;71(2):199-207.

80. Parodi López N, Villán Villán YF, Granados Menéndez MI, Royuela A. Potentially inappropriate prescribing in patients over 65 years-old in a primary care health centre. Aten Primaria. 2014 Jun-Jul;46(6):290-7.

81. Kuijpers MA, van Marum RJ, Egberts AC, Jansen PA; OLDY (OLd people Drugs & dYsregulations) Study Group. Relationship between polypharmacy and underprescribing. Br J Clin Pharmacol. 2008 Jan;65(1):130-3.

82. Urbina O, Ferrández O, Luque S, Grau S, Mojal S, Pellicer R, Riu M, Salas E, Comin-Colet J. Patient risk factors for developing a drug-related problem in a cardiology ward. Ther Clin Risk Manag. 2014 Dec 17;11:9-15.

83. Tigabu BM, Daba D, Habte B. Drug-related problems among medical ward patients in Jimma university specialized hospital, Southwest Ethiopia. J Res Pharm Pract. 2014 Jan;3(1):1-5.

84. Nickel CH, Ruedinger JM, Messmer AS, Maile S, Peng A, Bodmer M, Kressig RW, Kraehenbuehl S, Bingisser R. Drug-related emergency department visits by elderly patients presenting with non-specific complaints. Scand J Trauma Resusc Emerg Med. 2013 Mar 5;21:15.

85. Zaman Huri H, Fun Wee H. Drug related problems in type 2 diabetes patients with hypertension: a cross-sectional retrospective study. BMC Endocr Disord. 2013 Jan 7;13:2.

86. Andreazza RS, Silveira De Castro M, Sippel Köche P, Heineck I. Causes of drugrelated problems in the emergency room of a hospital in southern Brazil. Gac Sanit. 2011 Nov-Dec;25(6):501-6.

87. Kheir N, Awaisu A, Sharfi A, Kida M, Adam A. Drug-related problems identified by pharmacists conducting medication use reviews at a primary health center in Qatar. Int J Clin Pharm. 2014 Aug;36(4):702-6.

88. De Paepe P, Petrovic M, Outtier L, Van Maele G, Buylaert W. Drug interactions and adverse drug reactions in the older patients admitted to the emergency department. Acta Clin Belg. 2013 Jan-Feb;68(1):15-21.

89. Kojima T, Akishita M, Kameyama Y, Yamaguchi K, Yamamoto H, Eto M, Ouchi Y. High risk of adverse drug reactions in elderly patients taking six or more drugs: analysis of inpatient database. Geriatr Gerontol Int. 2012 Oct;12(4):761-2.

90. Hanlon JT, Pieper CF, Hajjar ER, Sloane RJ, Lindblad CI, Ruby CM, Schmader KE. Incidence and predictors of all and preventable adverse drug reactions in frail elderly persons after hospital stay. J Gerontol A Biol Sci Med Sci. 2006 May;61(5):511-5.

91. Veehof LJ, Stewart RE, Meyboom-de Jong B, Haaijer-Ruskamp FM. Adverse drug reactions and polypharmacy in the elderly in general practice. Eur J Clin Pharmacol. 1999 Sep;55(7):533-6.

92. Varallo FR, Capucho HC, Silva Planeta Cd, Carvalho Mastroianni Pd. Possible adverse drug events leading to hospital admission in a Brazilian teaching hospital. Clinics (Sao Paulo). 2014 Mar;69(3):163-7.

93. Härkänen M, Kervinen M, Ahonen J, Voutilainen A, Turunen H, Vehviläinen-Julkunen K. Patient-specific risk factors of adverse drug events in adult inpatients evidence detected using the Global Trigger Tool method. J Clin Nurs. 2015 Feb;24(3-4):582-91. 94. Roulet L, Ballereau F, Hardouin JB, Chiffoleau A, Potel G, Asseray N. Adverse drug event nonrecognition in emergency departments: an exploratory study on factors related to patients and drugs. J Emerg Med. 2014 Jun;46(6):857-64.

95. Chen YC, Fan JS, Chen MH, Hsu TF, Huang HH, Cheng KW, Yen DH, Huang CI, Chen LK, Yang CC. Risk factors associated with adverse drug events among older adults in emergency department. Eur J Intern Med. 2014 Jan;25(1):49-55.

96. Calderón-Larrañaga A, Poblador-Plou B, González-Rubio F, Gimeno-Feliu LA, Abad-Díez JM, Prados-Torres A. Multimorbidity, polypharmacy, referrals, and adverse drug events: are we doing things well? Br J Gen Pract. 2012 Dec;62(605):e821-6.

97. Reason B, Terner M, Moses McKeag A, Tipper B, Webster G. The impact of polypharmacy on the health of Canadian seniors. Fam Pract. 2012 Aug;29(4):427-32.
98. Field TS, Gurwitz JH, Avorn J, McCormick D, Jain S, Eckler M, Benser M, Bates DW. Risk factors for adverse drug events among nursing home residents. Arch Intern Med. 2001 Jul 9;161(13):1629-34.

99. Gray SL, Mahoney JE, Blough DK. Adverse drug events in elderly patients receiving home health services following hospital discharge. Ann Pharmacother. 1999 Nov;33(11):1147-53.

100. Pedrós C, Quintana B, Rebolledo M, Porta N, Vallano A, Arnau JM. Prevalence, risk factors and main features of adverse drug reactions leading to hospital admission. Eur J Clin Pharmacol. 2014 Mar;70(3):361-7.

101. Sganga F, Landi F, Ruggiero C, Corsonello A, Vetrano DL, Lattanzio F, Cherubini A, Bernabei R, Onder G. Polypharmacy and health outcomes among older adults discharged from hospital: results from the CRIME study. Geriatr Gerontol Int. 2015 Feb;15(2):141-6.

102. Jensen GL, Friedmann JM, Coleman CD, Smiciklas-Wright H. Screening for hospitalization and nutritional risks among community-dwelling older persons. Am J Clin Nutr. 2001 Aug;74(2):201-5.

103. Ruiz B, García M, Aguirre U, Aguirre C. Factors predicting hospital readmissions related to adverse drug reactions. Eur J Clin Pharmacol. 2008 Jul;64(7):715-22.

104. Onder G, Pedone C, Landi F, Cesari M, Della Vedova C, Bernabei R, Gambassi G. Adverse drug reactions as cause of hospital admissions: results from the Italian

Group of Pharmacoepidemiology in the Elderly (GIFA). J Am Geriatr Soc. 2002 Dec;50(12):1962-8.

105. Sehgal V, Bajwa SJ, Sehgal R, Bajaj A, Khaira U, Kresse V. Polypharmacy and potentially inappropriate medication use as the precipitating factor in readmissions to the hospital. J Family Med Prim Care. 2013 Apr;2(2):194-9.

106. Aljishi M, Parekh K. Risk factors for general medicine readmissions and association with mortality. N Z Med J. 2014 May 23;127(1394):42-50.

107. Bennett A, Gnjidic D, Gillett M, Carroll P, Matthews S, Johnell K, Fastbom J, Hilmer S. Prevalence and impact of fall-risk-increasing drugs, polypharmacy, and drug-drug interactions in robust versus frail hospitalised falls patients: a prospective cohort study. Drugs Aging. 2014 Mar;31(3):225-32.

108. Wu TY, Chie WC, Yang RS, Liu JP, Kuo KL, Wong WK, Liaw CK. Factors associated with falls among community-dwelling older people in Taiwan. Ann Acad Med Singapore. 2013 Jul;42(7):320-7.

109. Corsinovi L, Bo M, Ricauda Aimonino N, Marinello R, Gariglio F, Marchetto C, Gastaldi L, Fissore L, Zanocchi M, Molaschi M. Predictors of falls and hospitalization outcomes in elderly patients admitted to an acute geriatric unit. Arch Gerontol Geriatr. 2009 Jul-Aug;49(1):142-5.

110. Richardson K, Bennett K, Kenny RA. Polypharmacy including falls riskincreasing medications and subsequent falls in community-dwelling middle-aged and older adults. Age Ageing. 2015 Jan;44(1):90-6.

111. Huang ES, Karter AJ, Danielson KK, Warton EM, Ahmed AT. The association between the number of prescription medications and incident falls in a multi-ethnic population of adult type-2 diabetes patients: the diabetes and aging study. J Gen Intern Med. 2010 Feb;25(2):141-6.

112. Ziere G, Dieleman JP, Hofman A, Pols HA, van der Cammen TJ, Stricker BH. Polypharmacy and falls in the middle age and elderly population. Br J Clin Pharmacol. 2006 Feb;61(2):218-23.

113. Murphy MP, Carmine H, Kolakowsky-Hayner S. Modifiable and nonmodifiable risk factors for falls after traumatic brain injury: an exploratory investigation with implications for medication use. Rehabil Nurs. 2014 May-Jun;39(3):113-22.

114. Kojima T, Akishita M, Nakamura T, Nomura K, Ogawa S, Iijima K, Eto M, Ouchi Y. Association of polypharmacy with fall risk among geriatric outpatients. Geriatr Gerontol Int. 2011 Oct;11(4):438-44.

115. Gómez C, Vega-Quiroga S, Bermejo-Pareja F, Medrano MJ, Louis ED, Benito-León J. Polypharmacy in the Elderly: A Marker of Increased Risk of Mortality in a Population-Based Prospective Study (NEDICES). Gerontology. 2014 Dec 6. [Epub ahead of print] PubMed PMID: 25502492.

116. Jyrkkä J, Enlund H, Korhonen MJ, Sulkava R, Hartikainen S. Polypharmacy status as an indicator of mortality in an elderly population. Drugs Aging. 2009;26(12):1039-48.

117. Espino DV, Bazaldua OV, Palmer RF, Mouton CP, Parchman ML, Miles TP, Markides K. Suboptimal medication use and mortality in an older adult communitybased cohort: results from the Hispanic EPESE Study. J Gerontol A Biol Sci Med Sci. 2006 Feb;61(2):170-5.

118. Onder G, Liperoti R, Foebel A, Fialova D, Topinkova E, van der Roest HG, Gindin J, Cruz-Jentoft AJ, Fini M, Gambassi G, Bernabei R; SHELTER project. Polypharmacy and mortality among nursing home residents with advanced cognitive impairment: results from the SHELTER study. J Am Med Dir Assoc. 2013 Jun;14(6):450.e7-12.

119. Shah SM, Carey IM, Harris T, DeWilde S, Cook DG. Mortality in older care home residents in England and Wales. Age Ageing. 2013 Mar;42(2):209-15.

120. Alarcón T, Bárcena A, González-Montalvo JI, Penãlosa C, Salgado A. Factors predictive of outcome on admission to an acute geriatric ward. Age Ageing. 1999 Sep;28(5):429-32.

121. Foundation Pharmaceutical Care Network Europe (PCNE), editor.PCNEclassification of drug-related problems V 5.01. 2006. Available at <u>http://www.pcne.org</u>

122. Kim HA, Shin JY, Kim MH, Park BJ. Prevalence and predictors of polypharmacy among Korean elderly. PLoS One. 2014 Jun 10;9(6):e98043.

123. Shin JY, Choi NK, Jung SY, Kim YJ, Seong JM, Park BJ. Overlapping medication associated with healthcare switching among Korean elderly diabetic patients. J Korean Med Sci. 2011 Nov;26(11):1461-8.

124. Haider SI, Ansari Z, Vaughan L, Matters H, Emerson E. Prevalence and factors associated with polypharmacy in Victorian adults with intellectual disability. Res Dev Disabil. 2014 Nov;35(11):3071-80.

125. Jyrkkä J, Enlund H, Korhonen MJ, Sulkava R, Hartikainen S. Patterns of drug use and factors associated with polypharmacy and excessive polypharmacy in elderly

persons: results of the Kuopio 75+ study: a cross-sectional analysis. Drugs Aging. 2009;26(6):493-503.

126. Onder G, Liperoti R, Fialova D, Topinkova E, Tosato M, Danese P, Gallo PF, Carpenter I, Finne-Soveri H, Gindin J, Bernabei R, Landi F; SHELTER Project. Polypharmacy in nursing home in Europe: results from the SHELTER study. J Gerontol A Biol Sci Med Sci. 2012 Jun;67(6):698-704.

127. Beloosesky Y, Nenaydenko O, Gross Nevo RF, Adunsky A, Weiss A. Rates, variability, and associated factors of polypharmacy in nursing home patients. Clin Interv Aging. 2013;8:1585-90.

128. Lu J, Yang M, Luo L, Hao Q, Dong B. Polypharmacy among nonagenarians/ centenarians in rural China. Intern Med J. 2014 Dec;44(12a):1193-9.

129. Dalleur O, Spinewine A, Henrard S, Losseau C, Speybroeck N, Boland B. Inappropriate prescribing and related hospital admissions in frail older persons according to the STOPP and START criteria. Drugs Aging. 2012;29(10):829–37.

130. Nyborg G, Straand J, Brekke M. Inappropriate prescribing for the elderly-a modern epidemic? Eur J Clin Pharmacol. 2012;68(7):1085–94.

131. Laroche ML, Charmes JP, Nouaille Y, Picard N, Merle L. Is inappropriate medication use a major cause of adverse drug reactions in the elderly? Br J Clin Pharmacol. 2007;63(2):177–86.

132. Dedhiya SD, Hancock E, Craig BA, Doebbeling CC, Thomas J 3rd. Incident use and outcomes associated with potentially inappropriate medication use in older adults. Am J Geriatr Pharmacother. 2010;8(6):562–70.

133. Bradley MC, Fahey T, Cahir C, Bennett K, O'Reilly D, Parsons C, et al. Potentially inappropriate prescribing and cost outcomes for older people: a cross-sectional study using the Northern Ireland enhanced prescribing database. Eur J Clin Pharmacol. 2012;68(10):1425–33.

134. Wenger NS, Shekelle PG. Assessing care of vulnerable elders: ACOVE project overview. Ann Intern Med. 2001;135(8 Pt2):642–6.

135. Boparai MK, Korc-Grodzicki B. Prescribing for older adults. Mt Sinai J Med. 2011;78(4):613–26.

136. Page RL 2nd, Linnebur SA, Bryant LL, Ruscin JM. Inappropriate prescribing in the hospitalized elderly patient: defining the problem, evaluation tools, and possible solutions. Clin Interv Aging. 2010 Apr 7;5:75-87. Review.

137. Spinewine A, Schmader KE, Barber N, Hughes C, Lapane KL, Swine C, et al. Appropriate prescribing in elderly people: how well can it be measured and optimised? Lancet. 2007;370(9582):173–84.

138. Aronson JK. Rational prescribing, appropriate prescribing. Br J Clin Pharmacol.2004 Mar;57(3):229-30.

139. Cooper JA, Ryan C, Smith SM, Wallace E, Bennett K, Cahir C, Williams D, Teeling M, Fahey T, Hughes CM; (The PROMPT Steering Group). The development of the PROMPT (PRescribing Optimally in Middle-aged People's Treatments) criteria. BMC Health Serv Res. 2014 Oct 30;14(1):484.

140. Prot-Labarthe S, Weil T, Angoulvant F, Boulkedid R, Alberti C, Bourdon O. POPI(Pediatrics: Omission of Prescriptions and Inappropriate prescriptions): development of a tool to identify inappropriate prescribing. PLoS One. 2014 Jun 30;9(6):e101171.

141. Kaufmann CP, Tremp R, Hersberger KE, Lampert ML. Inappropriate prescribing: a systematic overview of published assessment tools. Eur J Clin Pharmacol. 2014 Jan;70(1):1-11.

142. Mann E, Böhmdorfer B, Frühwald T, Roller-Wirnsberger RE, Dovjak P,

Dückelmann-Hofer C, Fischer P, Rabady S, Iglseder B. Potentially inappropriate medication in geriatric patients: the Austrian consensus panel list. Wien Klin Wochenschr. 2012 Mar;124(5-6):160-9.

143. Beers MH, Ouslander JG, Rollingher I, Reuben DB, Brooks J, Beck JC. Explicit criteria for determining inappropriate medication use in nursing home residents. UCLA Division of Geriatric Medicine. Arch Intern Med. 1991 Sep;151(9):1825-32.

144. Beers MH. Explicit criteria for determining potentially inappropriate medication use by the elderly. An update. Arch Intern Med. 1997 Jul 28;157(14):1531-6.

145. Fick DM, Cooper JW, Wade WE, Waller JL, Maclean JR, Beers MH. Updating the Beers criteria for potentially inappropriate medication use in older adults: results of a US consensus panel of experts. Arch Intern Med. 2003 Dec 8-22;163(22):2716-24.

146. American Geriatrics Society 2012 Beers Criteria Update Expert Panel. American Geriatrics Society updated Beers Criteria for potentially inappropriate medication use in older adults. J Am Geriatr Soc. 2012 Apr;60(4):616-31.

147. Schwalbe O, Freiberg I, Kloft C. The beers criteria--an instrument to optimise the pharmacotherapy of geriatric patients. Med Monatsschr Pharm. 2007 Jul;30(7):244-8.

148. Kölzsch M, Bolbrinker J, Huber M, Kreutz R. Potentially inappropriate medication for the elderly: adaptation and evaluation of a French consensus list. Med Monatsschr Pharm. 2010 Aug;33(8):295-302.

149. Naugler CT, Brymer C, Stolee P, Arcese ZA. Development and validation of an improving prescribing in the elderly tool. Can J Clin Pharmacol. 2000 Summer;7(2):103-7.

150. Raebel MA, Charles J, Dugan J, Carroll NM, Korner EJ, Brand DW, Magid DJ. Randomized trial to improve prescribing safety in ambulatory elderly patients. J Am Geriatr Soc. 2007 Jul;55(7):977-85.

151. Laroche ML, Charmes JP, Merle L. Potentially inappropriate medications in the elderly: a French consensus panel list. Eur J Clin Pharmacol. 2007 Aug;63(8):725-31.

152. Lechevallier-Michel N, Gautier-Bertrand M, Alpérovitch A, Berr C, Belmin J, Legrain S, Saint-Jean O, Tavernier B, Dartigues JF, Fourrier-Réglat A; 3C Study group. Frequency and risk factors of potentially inappropriate medication use in a community-dwelling elderly population: results from the 3C Study. Eur J Clin Pharmacol. 2005 Jan;60(11):813-9.

153. Lindblad CI, Hanlon JT, Gross CR, Sloane RJ, Pieper CF, Hajjar ER, Ruby CM, Schmader KE. Clinically important drug-disease interactions and their prevalence in older adults. Clin Ther. 2006 Aug;28(8):1133-43.

154. Maio V, Del Canale S, Abouzaid S; GAP Investigators. Using explicit criteria to evaluate the quality of prescribing in elderly Italian outpatients: a cohort study. J Clin Pharm Ther. 2010 Apr;35(2):219-29.

155. McLeod PJ, Huang AR, Tamblyn RM, Gayton DC. Defining inappropriate practices in prescribing for elderly people: a national consensus panel. CMAJ. 1997 Feb 1;156(3):385-91.

156. National Committee for Quality Assurance (NCQA) (2008) HEDIS - High Risk Medications (DAE-A) and potentially harmful Drug-Disease Interactions (DDE) in the Elderly. <u>www.ncqa.org/tabid/598/Default.aspx</u>.

157. Bachyrycz A, Dodd MA, Priloutskaya G. Development and dissemination of a statewide system to minimize use of Potentially Inappropriate Medications (PIMs). Med Care. 2012 Nov;50(11):993-6.

158. Rognstad S, Brekke M, Fetveit A, Spigset O, Wyller TB, Straand J. The Norwegian General Practice (NORGEP) criteria for assessing potentially inappropriate prescriptions to elderly patients. A modified Delphi study. Scand J Prim Health Care. 2009;27(3):153-9.

159. Holt S, Schmiedl S, Thürmann PA. Potentially inappropriate medications in the elderly: the PRISCUS list. Dtsch Arztebl Int. 2010 Aug;107(31-32):543-51.

160. Rancourt C, Moisan J, Baillargeon L, Verreault R, Laurin D, Grégoire JP. Potentially inappropriate prescriptions for older patients in long-term care. BMC Geriatr. 2004 Oct 15;4:9.

161. Terrell KM, Perkins AJ, Dexter PR, Hui SL, Callahan CM, Miller DK. Computerized decision support to reduce potentially inappropriate prescribing to older emergency department patients: a randomized, controlled trial. J Am Geriatr Soc. 2009 Aug;57(8):1388-94.

162. Zhan C, Sangl J, Bierman AS, Miller MR, Friedman B, Wickizer SW, Meyer GS. Potentially inappropriate medication use in the community-dwelling elderly: findings from the 1996 Medical Expenditure Panel Survey. JAMA. 2001 Dec 12;286(22):2823-9.

163. Bulloch MN, Olin JL. Instruments for evaluating medication use and prescribing in older adults. J Am Pharm Assoc (2003). 2014 Sep-Oct;54(5):530-7.

164. Hanlon JT, Schmader KE. The medication appropriateness index at 20: where it started, where it has been, and where it may be going. Drugs Aging. 2013 Nov;30(11):893-900.

165. Samsa GP, Hanlon JT, Schmader KE, Weinberger M, Clipp EC, Uttech KM, Lewis IK, Landsman PB, Cohen HJ. A summated score for the medication appropriateness index: development and assessment of clinimetric properties including content validity. J Clin Epidemiol. 1994 Aug;47(8):891-6.

166. Hamilton HJ, Gallagher PF, O'Mahony D. Inappropriate prescribing and adverse drug events in older people. BMC Geriatr. 2009 Jan 28;9:5.

167. Fialová D, Onder G. Medication errors in elderly people: contributing factors and future perspectives. Br J Clin Pharmacol. 2009 Jun;67(6):641-5.

168. Hill-Taylor B, Sketris I, Hayden J, Byrne S, O'Sullivan D, Christie R. Application of the STOPP/START criteria: a systematic review of the prevalence of potentially inappropriate prescribing in older adults, and evidence of clinical, humanistic and economic impact. J Clin Pharm Ther. 2013 Oct;38(5):360-72.

169. Hamilton H, Gallagher P, Ryan C, Byrne S, O'Mahony D. Potentially inappropriate medications defined by STOPP criteria and the risk of adverse drug events in older hospitalized patients. Arch Intern Med. 2011 Jun 13;171(11):1013-9.

170. O'Mahony D, O'Sullivan D, Byrne S, O'Connor MN, Ryan C, Gallagher P. STOPP/START criteria for potentially inappropriate prescribing in older people: version 2. Age Ageing. 2014 Oct 16. pii: afu145.

171. Vermeulen Windsant-van den Tweel AM, Verduijn MM, Derijks HJ, van Marum RJ. Lang PO, Hasso Y, Belmin J, Payot I, Baeyens JP, Vogt-Ferrier N et al. STOPP-START: adaptation of a French language screening tool for detecting inappropriate prescriptions in older people. Can J Public Health. 2009 Nov-Dec;100(6):426-31.

172. Delgado Silveira E, Muñoz García M, Montero Errasquin B, Sánchez Castellano C, Gallagher PF, Cruz-Jentoft AJ. Inappropriate prescription in older patients: the STOPP/START criteria. Rev Esp Geriatr Gerontol. 2009 Sep-Oct;44(5):273-9.

173. Topinková E, Mádlová P, Fialová D, Klán J. [New evidence-based criteria for evaluating the appropriateness of drug regimen in seniors. Criteria STOPP (screening tool of older person's prescriptions) and START (screening tool to alert doctors to right treatment)]. Vnitr Lek. 2008 Dec;54(12):1161-9.

174. Vermeulen Windsant-van den Tweel AM, Verduijn MM, Derijks HJ, van Marum RJ. Detection of inappropriate medication use in the elderly; will the STOPP and START criteria become the new Dutch standards? Ned Tijdschr Geneeskd. 2012;156(40:A5076.

175. Ryan C, O'Mahony D, Byrne S. Application of STOPP and START criteria: interrater reliability among pharmacists. Ann Pharmacother. 2009 Jul;43(7):1239-44.

176. Gallagher P, Baeyens JP, Topinkova E, Madlova P, Cherubini A, Gasperini B, Cruz-Jentoft A, Montero B, Lang PO, Michel JP, O'Mahony D. Inter-rater reliability of STOPP (Screening Tool of Older Persons' Prescriptions) and START (Screening Tool to Alert doctors to Right Treatment) criteria amongst physicians in six European countries. Age Ageing. 2009 Sep;38(5):603-6.

177. http://www.senator-project.eu

178. Fick DM, Waller JL, Maclean JR, et al. Potentially inappropriate medication use in a Medicare managed care population: association with higher costs and utilization. J Managed Care Pharm 2001; 7:407–13. 179. Perri M III, Menon AM, Deshpande AD, et al. Adverse outcomes associated with inappropriate drug use in nursing homes. Ann Pharmacother 2005; 39: 405–11.

180. Chang CM, Liu PY, Yang YH, Yang YC, Wu CF, Lu FH. Use of the Beers criteria to predict adverse drug reactions among first-visit elderly outpatients. Pharmacotherapy 2005; 25: 831–38.

181. Raivio MM, Laurila JV, Strandberg TE, Tilvis RS, Pitkala KH. Use of inappropriate medications and their prognostic significance among in-hospital and nursing home patients with and without dementia in Finland. Drugs Aging 2006; 23: 333–43.

182. Fu AZ, Liu GG, Christensen DB. Inappropriate medication use and health outcomes in the elderly. J Am Geriatr Soc 2004; 52: 1934–39.

183. Lau DT, Kasper JD, Potter DE, Lyles A, Bennett RG. Hospitalization and death associated with potentially inappropriate medication prescriptions among elderly nursing home residents. Arch Intern Med 2005; 165: 68–74.

184. Zuckerman IH, Langenberg P, Baumgarten M, et al. Inappropriate drug use and risk of transition to nursing homes among community-dwelling older adults. Med Care 2006; 44: 722–30.

185. Onder G, Landi F, Liperoti R, Fialova D, Gambassi G, Bernabei R. Impact of inappropriate drug use among hospitalized older adults. Eur J Clin Pharmacol 2005; 61: 453–59.

186. Page RL, Ruscin JM. The risk of adverse drug events and hospital-related morbidity and mortality among older adults with potentially inappropriate medication use. Am J Geriatr Pharmacother 2006; 4: 297–305.

187. Lin HY, Liao CC, Cheng SH, Wang PC, Hsueh YS. Association of potentially inappropriate medication use with adverse outcomes in ambulatory elderly patients with chronic diseases: experience in a Taiwanese medical setting. Drugs Aging. 2008;25(1):49-59.

188. Albert SM, Colombi A, Hanlon J. Potentially inappropriate medications and risk of hospitalization in retirees: analysis of a US retiree health claims database. Drugs Aging. 2010 May;27(5):407-15.

189. Ruggiero C, Dell'Aquila G, Gasperini B, Onder G, Lattanzio F, Volpato S, Corsonello A, Maraldi C, Bernabei R, Cherubini A; ULISSE Study Group. Potentially inappropriate drug prescriptions and risk of hospitalization among older, Italian, nursing home residents: the ULISSE project. Drugs Aging. 2010 Sep 1;27(9):747-58.

190. Reich O, Rosemann T, Rapold R, Blozik E, Senn O. Potentially inappropriate medication use in older patients in Swiss managed care plans: prevalence, determinants and association with hospitalization. PLoS One. 2014 Aug 19;9(8):e105425.

191. Price SD, Holman CD, Sanfilippo FM, Emery JD. Association between potentially inappropriate medications from the Beers criteria and the risk of unplanned hospitalization in elderly patients. Ann Pharmacother. 2014 Jan;48(1):6-16.

192. Pasina L, Djade CD, Tettamanti M, Franchi C, Salerno F, Corrao S, Marengoni A, Marcucci M, Mannucci PM, Nobili A; REPOSI Investigators. Prevalence of potentially inappropriate medications and risk of adverse clinical outcome in a cohort of hospitalized elderly patients: results from the REPOSI Study. J Clin Pharm Ther. 2014 Oct;39(5):511-5.

193. Schmader KE, Hanlon JT, Landsman PB, Samsa GP, Lewis IK, Weinberger M. Inappropriate prescribing and health outcomes in elderly veteran outpatients. Ann Pharmacother 1997; 31: 529–33.

194. Gosch M, Wörtz M, Nicholas JA, Doshi HK, Kammerlander C, Lechleitner M. Inappropriate prescribing as a predictor for long-term mortality after hip fracture. Gerontology. 2014;60(2):114-22.

195. Tosato M, Landi F, Martone AM, Cherubini A, Corsonello A, Volpato S, Bernabei R, Onder G; Investigators of the CRIME Study. Potentially inappropriate drug use among hospitalised older adults: results from the CRIME study. Age Ageing. 2014 Nov;43(6):767-73.

196. Cahir C, Bennett K, Teljeur C, Fahey T. Potentially inappropriate prescribing and adverse health outcomes in community dwelling older patients. Br J Clin Pharmacol. 2014 Jan;77(1):201-10.

197. Payne RA. Prescribing safety: the case of inappropriate medicines. Br J Gen Pract. 2011 Sep;61(590):542-3.

198. Cahir C, Fahey T, Teeling M, Teljeur C, Feely J, Bennett K. Potentially inappropriate prescribing and cost outcomes for older people: a national population study. Br J Clin Pharmacol. 2010 May;69(5):543-52.

199. Fu AZ, Jiang JZ, Reeves JH, Fincham JE, Liu GG, Perri M 3rd. Potentially inappropriate medication use and healthcare expenditures in the US community-dwelling elderly. Med Care. 2007 May;45(5):472-6.

200. Frankenthal D, Lerman Y, Kalendaryev E, Lerman Y. Intervention with the screening tool of older persons potentially inappropriate prescriptions/screening tool to alert doctors to right treatment criteria in elderly residents of a chronic geriatric facility: a randomized clinical trial. J Am Geriatr Soc. 2014 Sep;62(9):1658-65.

201. Guaraldo L, Cano FG, Damasceno GS, Rozenfeld S. Inappropriate medication use among the elderly: a systematic review of administrative databases. BMC Geriatr. 2011;11:79.

202. Oliveira MG, Amorim WW, de Jesus SR, Heine JM, Coqueiro HL, Passos LC. A comparison of the Beers and STOPP criteria for identifying the use of potentially inappropriate medications among elderly patients in primary care. J Eval Clin Pract. 2015 Feb 9. doi: 10.1111/jep.12319.

203. Grace AR, Briggs R, Kieran RE, Corcoran RM, Romero-Ortuno R, Coughlan TL, O'Neill D, Collins R, Kennelly SP. A Comparison of Beers and STOPP Criteria in Assessing Potentially Inappropriate Medications in Nursing Home Residents Attending the Emergency Department. J Am Med Dir Assoc. 2014;15(11):830-4.

204. Cahir C, Moriarty F, Teljeur C, Fahey T, Bennett K. Potentially inappropriate prescribing and vulnerability and hospitalization in older community-dwelling patients. Ann Pharmacother. 2014 Dec;48(12):1546-54.

205. Blanco-Reina E, Ariza-Zafra G, Ocaña-Riola R, León-Ortiz M. 2012 American Geriatrics Society Beers Criteria: Enhanced Applicability for Detecting Potentially Inappropriate Medications in European Older Adults? A Comparison with the Screening Tool of Older Person's Potentially Inappropriate Prescriptions. J Am Geriatr Soc. 2014 Jul;62(7):1217-23.

206. López-Sáez A, Sáez-López P, Paniagua-Tejo S, Tapia-Galán MA. Inadequate prescription of medications in hospitalised elderly patients according to Beers criteria. Farm Hosp. 2012 Jul-Aug;36(4):268-74.

207. Blasco Patiño F, Pérez Maestu R, Martínez López de Letona J, Jiménez AI, García Navarro MJ. Study of the consumption of innapropiate medicaments in elder hospitalized in the Internal Medicine Service. An Med Interna. 2008;25(6):269–74.

208. Corsonello A, Pranno L, Garasto S, Fabietti P, Bustacchini S, Lattanzio F. Potentially inappropriate medication in elderly hospitalized patients. Drugs Aging. 2009;26(Suppl 1):31–9.

209. Galán Retamal C, Garrido Fernández R, Fernández Espínola S, Ruiz Serrato A, García Ordóñez MA, Padilla Marín V. Prevalence of potentially inappropriate

medication in hospitalized elderly patients by using explicit criteria. Farm Hosp. 2014 Jul 1;38(4):305-16.

210. Yeste-Gómez I, Durán-García ME, Mui<sup>-</sup>no-Miguez A, Gómez-Antúnez M, López-Berastegui O, Sanjurjo-Sáez M. Prescripciones potencialmente inapropiadas en el tratamiento ambulatorio de pacientes ancianos. Rev Calid Asist. 2014;29:22–8.

211. Galván-Banqueri M, González-Méndez AI, Alfaro-Lara ER, Nieto-MartínMD, Pérez-Guerrero C, Santos-Ramos B. Evaluation of the appropriateness of pharmacotherapy in patients with high comorbidity. Aten Primaria. 2013;45:235–43.

212. Iniesta C, Urbieta E, Gascón JJ, Rentero L, García-Molina S, Cabello A. Causas y factores asociados a la prescripción inapropiada en paciente anciano detectadas al ingreso hospitalario. Aplicación de los criterios STOPP/START. Aten Farm. 2012;14:100-7.

213. Gómez-Lobón A, Peria<sup>n</sup>ez Parraga L, Galán Ramos N, Martínez López I. Detección sistemática de prescripciones inapropiadas según criterios STOPP/START. Farm Hosp. 2012;36:305–7.

214. Delgado Silveira E, Alvarez Díaz A, Pérez Menéndez-Conde C, Muñoz García M, Cruz-Jentoft A, Bermejo Vicedo T. Results of integrating pharmaceutical care in an Acute Geriatric Unit. Rev Esp Geriatr Gerontol. 2012 Mar-Apr;47(2):49-54.

215. Sevilla-Sánchez D, Espaulella-Panicot J, de Andrés-Lázaro A, Torres-Allezpuz R, Soldevila-Llagostera M, Codina-Jané C. Medicación potencialmente inapropiada al ingreso en una unidad de media estancia según los criterios STOPP&START. Rev Esp Geriatr Gerontol. 2012;47:155–7.54

216. Regueiro M, Mendy N, Cañás M, Farina HO, Nagel P. Uso de medicamentos en adultos mayores no institucionalizados. Rev Peru Med Exp Salud Publica. 2011;28:643–7.

217. Filomena Paci J, García Alfaro M, Redondo Alonso FJ, Fernández San-Martín MI. Prescripción inadecuada en pacientes polimedicados mayores de 64 años en atención primaria. Aten Primaria. 2014;47:38-47.

218. Castillo-Páramo A, Pardo-Lopo R, Gómez-Serranillos IR, Verdejo A, Figueiras A, Clavería A. Assessment of the appropriateness of STOPP/START criteria in primary health care in Spain by the RAND method. Semergen. 2013;39:413–20.

219. Hernández Perela J, Mas Garriga X, Riera Cervera D, Quintanilla Castillo R, Gardini Campomanes K, Torrabadella Fábregas J. Prescripción inapropiada de

fármacos en personas mayores atendidas en un centro de Atención Primaria según los criterios STOPP-START. Rev Esp Geriatr Gerontol. 2013;48:265–8.

220. Candela Marroquín E, Mateos Iglesia N, Palomo Cobos L. Adecuación de la prescripción farmacéutica en personas de 65 años o más en centros de salud docentes de Cáceres. Rev Esp Salud Publica. 2012;86:419–34.

221. Mera F, Mestre D, Almeda J, Ferrer A, Formiga F, Rojas S. Paciente anciano y medicación crónica inapropiada en la comunidad: ¿somos conscientes de ello? Rev Esp Geriatr Gerontol. 2011;46:125–30.

222. Conejos MD, Sánchez M, Delgado E, Sevilla I, González-Blazquez S, Montero B, et al. Potentially inappropriate drug prescription in older subjects across healthcare settings. Eur Geriatr Med. 2010;1:9–14.

223. García-Gollarte F, Baleriola-Júlvez J, Ferrero-López I, Cuenllas-Díaz Á, Cruz-Jentoft AJ. An educational intervention on drug use in nursing homes improves health outcomes resource utilization and reduces inappropriate drug prescription. J Am Med Dir Assoc. 2014 Dec;15(12):885-91.

224. Ubeda A, Ferrándiz ML, Maicas N, Gomez C, Bonet M, Peris JE. Potentially inappropriate prescribing in institutionalised older patients in Spain: The STOPP-START criteria compared with the Beers criteria. Pharmacy Practice. 2012;10:83–91.

225. Sotoca JM, Anglada H, Molas G, Fontanals S, Rovira M, Sebastián L. Aplicación de los nuevos criterios de prescripción inadecuada STOPP-START a pacientes geriátricos institucionalizados. FAP. 2011;9:2–7.

226. O'Connor MN, Gallagher P, O'Mahony D. Inappropriate prescribing: criteria, detection and prevention. Drugs Aging. 2012 Jun 1;29(6):437-52.

227. Keith SW, Maio V, Dudash K, Templin M, Del Canale S. A physician-focused intervention to reduce potentially inappropriate medication prescribing in older people: a 3-year, Italian, prospective, proof-of-concept study. Drugs Aging. 2013 Feb;30(2):119-27.

228. Berthold HK, Steinhagen-Thiessen E. Drug therapy in the elderly: what are the problems? What are the dos and don'ts?. Internist (Berl). 2009 Dec;50(12):1415-24.

229. Lund BC, Steinman MA, Chrischilles EA, Kaboli PJ. Beers criteria as a proxy for inappropriate prescribing of other medications among older adults. Ann Pharmacother. 2011 Nov;45(11):1363-70.

230. Haasum Y, Fastbom J, Johnell K. Institutionalization as a risk factor for inappropriate drug use in the elderly: a Swedish nationwide register-based study. Ann Pharmacother. 2012 Mar;46(3):339-46.

231. Parsons C, Johnston S, Mathie E, Baron N, Machen I, Amador S, Goodman C. Potentially inappropriate prescribing in older people with dementia in care homes: a retrospective analysis. Drugs Aging. 2012 Feb 1;29(2):143-55.

232. Zhang YJ, Liu WW, Wang JB, Guo JJ. Potentially inappropriate medication use among older adults in the USA in 2007. Age Ageing. 2011 May;40(3):398-401.

233. Faustino CG, Passarelli MC, Jacob-Filho W. Potentially inappropriate medications among elderly Brazilian outpatients. Sao Paulo Med J. 2013;131(1):19-26.

234. Vishwas HN, Harugeri A, Parthasarathi G, Ramesh M. Potentially inappropriate medication use in Indian elderly: comparison of Beers' criteria and Screening Tool of Older Persons' potentially inappropriate Prescriptions. Geriatr Gerontol Int. 2012 Jul;12(3):506-14.

235. Bakken MS, Ranhoff AH, Engeland A, Ruths S. Inappropriate prescribing for older people admitted to an intermediate-care nursing home unit and hospital wards. Scand J Prim Health Care. 2012 Sep;30(3):169-75.

236. Lang PO, Vogt-Ferrier N, Hasso Y et al (2012) Interdisciplinary geriatric and psychiatric care reduces potentially inappropriate prescribing in the hospital: interventional study in 150 acutely ill elderly patients with mental and somatic comorbid conditions. J Am Med Dir Assoc. 13(4):406.e1-7.

237. Faria R, Barbieri M, Light K, Elliott RA, Sculpher M. The economics of medicines optimization: policy developments, remaining challenges and research priorities. Br Med Bull. 2014 Sep;111(1):45-61.

238. Roughead EE, Kalisch Ellett LM, Ramsay EN, Pratt NL, Barratt JD, LeBlanc VT, Ryan P, Peck R, Killer G, Gilbert AL. Bridging evidence-practice gaps: improving use of medicines in elderly Australian veterans. BMC Health Serv Res. 2013 Dec 12;13:514.

239. Hughes CM, Lapane KL. Pharmacy interventions on prescribing in nursing homes: from evidence to practice. Ther Adv Drug Saf. 2011 Jun;2(3):103-12.

240. Graabaek T, Kjeldsen LJ. Medication reviews by clinical pharmacists at hospitals lead to improved patient outcomes: a systematic review. Basic Clin Pharmacol Toxicol. 2013 Jun;112(6):359-73.

241. Reis WC, Scopel CT, Correr CJ, Andrzejevski VM. Analysis of clinical pharmacist interventions in a tertiary teaching hospital in Brazil. Einstein (SaoPaulo). 2013 Apr-Jun;11(2):190-6.

242. O'Sullivan D, O'Mahony D, O'Connor MN, Gallagher P, Cullinan S, O'Sullivan R, Gallagher J, Eustace J, Byrne S. The impact of a structured pharmacist intervention on the appropriateness of prescribing in older hospitalized patients. Drugs Aging. 2014 Jun;31(6):471-81.

243. Milos V, Rekman E, Bondesson Å, Eriksson T, Jakobsson U, Westerlund T, Midlöv P. Improving the quality of pharmacotherapy in elderly primary care patients through medication reviews: a randomised controlled study. Drugs Aging. 2013 Apr;30(4):235-46.

244. Gillespie U, Alassaad A, Henrohn D, Garmo H, Hammarlund-Udenaes M, Toss H, Kettis-Lindblad A, Melhus H, Mörlin C. A comprehensive pharmacist intervention to reduce morbidity in patients 80 years or older: a randomized controlled trial. Arch Intern Med. 2009 May 11;169(9):894-900.

245. Clyne B, Bradley MC, Hughes CM, Clear D, McDonnell R, Williams D, Fahey T, Smith SM; OPTI-SCRIPT study team. Addressing potentially inappropriate prescribing in older patients: development and pilot study of an intervention in primary care (the OPTI-SCRIPT study). BMC Health Serv Res. 2013 Aug 14;13:307. 246. Tamblyn R, Huang A, Perreault R, Jacques A, Roy D, Hanley J, McLeod P, Laprise R. The medical office of the 21st century (MOXXI): effectiveness of computerized decision-making support in reducing inappropriate prescribing in primary care. CMAJ. 2003 Sep 16;169(6):549-56.

247. Ghibelli S, Marengoni A, Djade CD, Nobili A, Tettamanti M, Franchi C, Caccia S, Giovarruscio F, Remuzzi A, Pasina L. Prevention of inappropriate prescribing in hospitalized older patients using a computerized prescription support system (INTERcheck(®)). Drugs Aging. 2013 Oct;30(10):821-8.

248. Lainer M, Mann E, Sönnichsen A. Information technology interventions to improve medication safety in primary care: a systematic review. Int J Qual Health Care. 2013 Oct;25(5):590-8.

249. Clyne B, Bradley MC, Hughes C, Fahey T, Lapane KL. Electronic prescribing and other forms of technology to reduce inappropriate medication use and polypharmacy in older people: a review of current evidence. Clin Geriatr Med. 2012 May;28(2):301-22.

250. Coleman EA. Falling through the cracks: challenges and opportunities for improving transitional care for persons with continuous complex care needs. J Am Geriatr Soc. 2003;51:549–55.

251. Cua YM, Kripalani S. Medication use in the transition from hospital to home. Ann Acad Med Singapore. 2008 Feb;37(2):136-6.

252. Forster AJ, Clark HD, Menard A, Dupuis N, Chernish R, Chandok N, Khan A, van Walraven C. Adverse events among medical patients after discharge from hospital. CMAJ. 2004 Feb 3;170(3):345-9.

253. Forster AJ, Murff HJ, Peterson JF, Gandhi TK, Bates DW. Adverse drug events occurring following hospital discharge. J Gen Intern Med. 2005 Apr;20(4):317-23.

254. Frankenthal D, Lerman Y, Lerman Y. The impact of hospitalization on potentially inappropriate prescribing in an acute medical geriatric division. Int J Clin Pharm. 2015 Feb;37(1):60-7.

255. Poudel A, Peel NM, Nissen L, Mitchell C, Gray LC, Hubbard RE. Potentially inappropriate prescribing in older patients discharged from acute care hospitals to residential aged care facilities. Ann Pharmacother. 2014 Nov;48(11):1425-33.

256. Onatade R, Auyeung V, Scutt G, Fernando J. Potentially inappropriate prescribing in patients on admission and discharge from an older peoples' unit of an acute UK hospital. Drugs Aging. 2013;30:729–37.

257. Mansur N, Weiss A, Beloosesky Y. Is there an association between inappropriate prescription drug use and adherence in discharged elderly patients? Ann Pharmacother. 2009;43:177–84.

258. Laroche ML, Charmes JP, Nouaille Y, Fourrier A, Merle L. Impact of hospitalisation in an acute medical geriatric unit on potentially inappropriate medication use. Drugs Aging. 2006;23:49–59.

259. Tsilimingras D, Bates DW. Addressing postdischarge Adverse events: A Neglected Area. Jt Comm J Qual Patient Saf. 2008;34(2):85–97.

260. Long JS, Brown FK, Ames D, Vincent C. What is known about adverse events in older medical hospital inpatients? A systematic review of the literature. Int J Qual Health Care. 2013;25(5):542–554.

261. Manias E, Kusljic S, Lam DL. Use of the Screening Tool of Older Persons' Prescriptions (STOPP) and the Screening Tool to Alert doctors to the Right Treatment (START) in hospitalised older people. Australas J Ageing. 2014 Dec 3.

262. Liu CL, Peng LN, Chen YT, Lin MH, Liu LK, Chen LK. Potentially inappropriate prescribing (IP) for elderly medical inpatients in Taiwan: a hospital-based study. Arch Gerontol Geriatr. 2012 Jul-Aug;55(1):148-51.

263. Pyszka LL, Seys Ranola TM, Milhans SM. Identification of inappropriate prescribing in geriatrics at a Veterans Affairs hospital using STOPP/START screening tools. Consult Pharm. 2010 Jun;25(6):365-73.

264. Wolff JL, Starfield B, Anderson G. Prevalence, expenditures, and complications of multiple chronic conditions in the elderly. Arch Intern Med. 2002 Nov 11;162(20):2269-76.

265. Real Decreto 1093/2010, de 3 de septiembre, por el que se aprueba el conjunto mínimo de datos de los informes clínicos en el Sistema Nacional de Salud. Madrid: Boletín Oficial del Estado, 16 de septiembre de 2010; 78742-67

266. Zambrana-García JL, Rivas-Ruiz F; en nombre del Grupo para el Análisis de la Calidad del Informe de Alta Hospitalaria en los Hospitales de Alta Resolución de Andalucía. [Quality of hospital discharge reports in terms of current legislation and expert recommendations]. Gac Sanit. 2013 Sep-Oct;27(5):450-3.

267. Protti D. Moving toward a Single Comprehensive Electronic Health Record for Every Citizen in Andalucía, Spain. Electronic Healthcare, 6(2) September 2007: 114-123.

268. <u>http://esante.gouv.fr/en/the-mag-issue-3/spotlight-the-diraya-project-andalusia-s-</u> <u>e-health-system</u>

269. Hall WH, Ramachandran R, Narayan S, Jani AB, Vijayakumar S. An electronic application for rapidly calculating Charlson comorbidity score. BMC Cancer. 2004 20;4:94.

270. Mann CJ. Observational research methods. Research design II: cohort, cross sectional, and case-control studies. Emerg Med J. 2003 Jan;20(1):54-60.

271. Ryan C, O'Mahony D, Kennedy J, Weedle P, Byrne S. Potential inappropriate prescribing in an Irish elderly population in primary care. Br J Clin Pharmacol. 2009;68:936–47.

272. Goltz L, Kullak-Ublick GA, Kirch W. Potentially inappropriate prescribing for elderly outpatients in Germany: a retrospective claims data analysis. Int J Clin Pharmacol Ther. 2012;50(3):185–94.

273. Vichwas HN, Harugeri A, Parthasarathi G, Ramesh M. Potentially inappropriate medication use in Indian elderly: comparison of Beers' criteria and screening tool of

older persons' potentially inappropriate prescriptions. Geriatr Gerontol Int. 2012;12(3):506–14.

274. Ryan C, O'Mahony D, Kennedy J, Weedle P, Cottrell E, Heffernan M, et al. Potentially inappropriate prescribing in older residents in Irish nursing homes. Age Ageing. 2013;42(1):116–20

275. Wahab MS, Nyfort-Hansen K, Kowalski SR. Inappropriate prescribing in hospitalised Australian elderly as determined by the STOPP criteria. Int J Clin Pharm. 2012 Dec;34(6):855-62.

276. Undela K, Bansal D, D'Cruz S, Sachdev A, Tiwari P. Prevalence and determinants of use of potentially inappropriate medications in elderly inpatients: a prospective study in a tertiary healthcare setting. Geriatr Gerontol Int. 2014 Apr;14(2):251-8.

277. Maher RL, Hanlon J, Hajjar ER. Clinical consequences of polypharmacy in elderly. Expert Opin Drug Saf. 2014;13(1):57-65.

278. Nobili A, Licata G, Salerno F, Pasina L, Tettamanti M, Franchi C et al. Polypharmacy, length of hospital stay and inpatient mortality among elderly patients in internal medicine wards. The REPOSI study. Eur J Clin Pharmacol. 2011; 67:507–19.

279. Hajjar E, Hanlon JT, Sloane RJ, Lindblad CI, Pieper CF, Ruby CM et al. Unnecessary drug use in frail older people at hospital discharge. J Am Geriatr Soc. 2005; 53:1518–23.

280. Kanaan AO, Donovan JL, Duchin NP, Field TS, Tjia J, Cutrona SL, Gagne SJ, Garber L, Preusse P, Harrold LR, Gurwitz JH. Adverse drug events after hospital discharge in older adults: types, severity, and involvement of Beers Criteria Medications. J Am Geriatr Soc. 2013 Nov;61(11):1894-9.

281. Chiatti C, Bustacchini S, Furneri G, Mantovani L, Cristiani M, Misuraca C, Lattanzio F. The economic burden of inappropriate drug prescribing, lack of adherence and compliance, adverse drug events in older people: a systematic review. 2012 Jan; 35 Suppl 1:73-87.

282. Pepersack T. Inappropriate prescribing in the elderly. Rev Med Brux. 2013 Sep;34(4):295-300.

283. Farcas A, Bucsa C, Sinpetrean A, Leucuta D, Mogosan C, Dumitrascu D, AchimasAC, Bojita M. Preventability analysis of adverse drug reactions detected in

two internal medicine departments in Romania. Intern Emerg Med. 2014 Mar;9(2):187-93.

284. Morandi A, Vasilevskis EE, Pandharipande PP, Girard TD, Solberg LM, Neal EB, Koestner T, Torres R, Thompson JL, Shintani AK, Han JH, Schnelle J, Fick DM, Ely EW, Kripalani S. Inappropriate medications in elderly ICU survivors: where to intervene? Arch Intern Med. 2011 Jun 13;171(11):1032-4.

285. Gallagher P, Ryan C, Byrne S, Kennedy J, O'Mahony D. STOPP (Screening Tool of Older Person's Prescriptions) and START (Screening Tool to Alert doctors to Right Treatment. Consensus validation. Int J Clin Pharmacol Ther. 2008 Feb;46(2):72-83.

286. O'Mahony D, Gallagher P, Ryan C, Byrne S, Hamilton H, Barry P. STOPP & START criteria: A new approach to detecting potentially inappropriate prescribing in old age. European Geriatric Medicine 1 (2010) 45–51.

## LIST OF FIGURES

Figure 1. Comparison of the proportion of the population aged over 60 years and under 15 years old in various countries

Figure 2. Pharmacokinetics

Figure 3. Schematic representation of the various tools developed for assessing the adequacy of prescriptions and the relation between these tools.

Figure 4. Physiologic organization of STOPP-START criteria

Figure 5. Flowchart showing the inclusion of patients in the study

Figure 6. Frequency of PIP identified by Beers, STOPP and both criteria among three age groups of older people (N  $\square$  624)

Figure 7. Drugs involved in Potentially Inappropriate Prescriptions according to Beers criteria (N = 156) a. globally: b. stratified by sex

Figure 8. Drugs involved in Potentially Inappropriate Prescriptions according to STOPP criteria (N = 241) a. globally; b. stratified by sex

Figure 9. Association of the number of drugs prescribed with the number of PIP detected according to Beers and STOPP criteria

## LIST OF TABLES

Table 1. Life expectancy at birth for men and women in top ten countries (2012)

Table 2. The effect of ageing on the hepatic metabolism of selected drugs

Table 3. Examples of pharmacodynamic changes in older people

Table 4. Studies on polypharmacy among older people and its outcomes

Table 5. Studies assessing misprescribing and adverse patient outcomes

Table 6. Studies that measure potentially inappropriate prescriptions according bothBeers criteria (2012) and STOPP criteria (2008)

Table 7.Studies that measure the prevalence of potentially inappropriateprescriptions in Spain using STOPP-START criteria

Table 8. Studies that compare PIP frequency on hospital admission and discharge

Table 9. Most frequently identified potentially inappropriate prescriptions (PIP) at

hospital discharge according to STOPP criteria in other studies

Table 10. Adaptation of Beers criteria and STOPP criteria

Table 11. Description of the population

Table 12. Distribution of pathologies in the study population

Table 13. Global frequency of drugs (or drugs groups) prescribed

Table 14. Number of PIP / patient according to Beers and STOPP criteria

Table 15. Agreement between Beers and STOPP criteria

Table 16. PIP frequency according to the criteria used, global and stratified for the study variables

Table 17. Crude and adjusted association between study variables and PIP defined for Beers and STOPP criteria

Table 18. Most frequent drugs or drug groups involved in potentially inappropriate prescriptions

Table 19. Association of the number of drugs prescribed with the number of PIP detected according to Beers and STOPP criteria

Table 20. Detected events during stratified follow-up based on the existence or nonexistence of PIP according to STOPP criteria

Table 21. Detected events during stratified follow-up based on the existence or nonexistence of PIP according to Beers criteria

Table 22. Effect of PIP on mortality after discharge

ANNEXES

## 1. Beers 2012 criteria

Organ System or Therapeutic	Rationale	Recommendation	Quality of	Strength of
Category or Drug			Evidence	Recommendation
Anticholinergics (excludes TCAs)				
First-generation antihistamines (as single agent or as part of combination products) Brompheniramine Carbinoxamine Chlorpheniramine Clemastine Cyproheptadine Dexbrompheniramine Dexchlorpheniramine Diphenhydramine (oral) Doxylamine Hydroxyzine Promethazine Triprolidine	Highly anticholinergic; clearance reduced with advanced age, and tolerance develops when used as hypnotic; greater risk of confusion, dry mouth, constipation, and other anticholinergic effects and toxicity. Use of diphenhydramine in special situations such as acute treatment of severe allergic reaction may be appropriate	Avoid	Hydroxyzine and promethazine: high; All others: moderate	Strong
Antiparkinson agents	Not recommended for prevention	Avoid	Moderate	Strong
Benztropine (oral)	of extrapyramidal symptoms with			
Trihexyphenidyl	antipsychotics; more-effective			
	agents available for treatment			
	of Parkinson disease			

Antispasmodics Belladonna alkaloids Clidinium-chlordiazepoxide Dicyclomine Hyoscyamine Propantheline Scopolamine	Highly anticholinergic, uncertain effectiveness	Avoid except in short-term palliative care to decrease oral secretions	Moderate	Strong
Antithrombotics		-		
Dipyridamole, oral short acting* (does not apply to extendedrelease combination with aspirin)	May cause orthostatic hypotension; more-effective alternatives available; intravenous form acceptable for use in cardiac stress testing	Avoid	Moderate	Strong
Ticlopidine*	Safer effective alternatives available	Avoid	Moderate	Strong
Anti-infective				
Nitrofurantoin	Potential for pulmonary toxicity; safer alternatives available; lack of efficacy in patients with CrCl < 60 mL/min due to inadequate drug concentration in the urine	Avoid for long-term suppression; avoid in patients with CrCl < 60 mL/min	Moderate	Strong
Cardiovascular				
Alpha1 blockers Doxazosin Prazosin Terazosin	High risk of orthostatic hypotension; not recommended as routine treatment for hypertension; alternative agents have superior risk/benefit profile	Avoid use as an antihypertensive	Moderate	Strong
Alpha agonists, central Clonidine	High risk of adverse CNS effects; may cause bradycardia and	Avoid clonidine as a first-line	Low	Strong

Guanabenz*	orthostatic hypotension; not	antihypertensive.		
Guanfacine*	recommended as routine	Avoid others as listed		
Methyldopa*	treatment for hypertension			
Reserptine $(> 0.1 \text{ mg/d})^*$				
Antiarrhythmic drugs (Class Ia, Ic,	Data suggest that rate control	Avoid antiarrhythmic	High	Strong
III)	yields better balance of benefits	drugs as first-line		
Amiodarone	and harms than rhythm control for	treatment of atrial		
Dofetilide	most older adults.	fibrillation		
Dronedarone	Amiodarone is associated with			
Flecainide	multiple toxicities, including			
Ibutilide	thyroid disease, pulmonary			
Procainamide	disorders, and QT- interval			
Propafenone	prolongation			
Quinidine				
Sotalol				
Disopyramide*	Disopyramide is a potent negative	Avoid	Low	Strong
	inotrope and therefore may induce			
	heart failure in older adults;			
	strongly anticholinergic; other			
	antiarrhythmic drugs preferred			
Dronedarone	Worse outcomes have been	Avoid in patients with	Moderate	Strong
	reported in patients taking	permanent atrial		
	dronedarone who have permanent	fibrillation or heart		
	atrial fibrillation or heart failure. In	failure		
	general, rate control is preferred			
	over rhythm control for atrial			
	fibrillation			
Digoxin $> 0.125$ mg/d	In heart failure, higher dosages	Avoid	Moderate	Strong
	associated with no additional			

Nifedipine, immediate release*	<ul><li>benefit and may increase risk of toxicity; slow renal clearance may lead to risk of toxic effects</li><li>Potential for hypotension; risk of</li></ul>	Avoid	High	Strong
Spironolactone > 25 mg/d	precipitating myocardial ischemia In heart failure, the risk of hyperkalemia is higher in older adults especially if taking > 25 mg/d or taking concomitant NSAID, angiotensin converting- enzyme inhibitor, angiotensin receptor blocker, or potassium supplement	Avoid in patients with heart failure or with a CrCl < 30 mL/min	Moderate	Strong
Central nervous system				
Tertiary TCAs, alone or in combination: Amitriptyline Chlordiazepoxide-amitriptyline Clomipramine Doxepin > 6 mg/d Imipramine Perphenazine-amitriptyline Trimipramine	Highly anticholinergic, sedating, and cause orthostatic hypotension; safety profile of low-dose doxepin (≤6 mg/d) is comparable with that of placebo	Avoid	High	Strong
Antipsychotics, first (conventional) and second (atypical) generation (see Table X for full list)	Increased risk of cerebrovascular accident (stroke) and mortality in persons with dementia	Avoid use for behavioral problems of dementia unless nonpharmacological options have failed and patient is threat to	Moderate	Strong

		self or others		
Thioridazine	Highly anticholinergic and risk of	Avoid	Moderate	Strong
Mesoridazine	QT-interval prolongation			
Barbiturates	High rate of physical dependence;	Avoid	High	Strong
Amobarbital*	tolerance to sleep benefits; risk of			
Butabarbital*	overdose at low dosages			
Butalbital				
Mephobarbital*				
Pentobarbital*				
Phenobarbital				
Secobarbital*				
Benzodiazepines	Older adults have increased	Avoid	High	Strong
Short and intermediate acting:	sensitivity to benzodiazepines and	benzodiazepines		
Alprazolam	slower metabolism of long-acting	(any type) for		
Estazolam	agents. In general, all	treatment of insomnia,		
Lorazepam	benzodiazepines increase risk of	agitation, or delirium		
Oxazepam	cognitive impairment, delirium,			
Temazepam	falls, fractures, and motor vehicle			
Triazolam	accidents in older adults.			
Long acting:	May be appropriate for seizure			
Clorazepate	disorders, rapid eye movement			
Chlordiazepoxide	sleep disorders, benzodiazepine			
Chlordiazepoxide-amitriptyline	withdrawal, ethanol withdrawal,			
Clidinium-chlordiazepoxide	severe generalized anxiety disorder,			
Clonazepam	periprocedural anesthesia, end-of-			
Diazepam	life care.			
Flurazepam				
Quazepam				
Chloral hydrate*	Tolerance occurs within 10 days,	Avoid	Low	Strong

Meprobamate	<ul> <li>and risks outweigh benefits in light of overdose with doses only 3 times the recommended dose</li> <li>High rate of physical dependence;</li> </ul>	Avoid	Moderate	Strong
-	very sedating			
Nonbenzodiazepine hypnotics Eszopiclone Zolpidem Zaleplon	Benzodiazepine-receptor agonists that have adverse events similar to those of benzodiazepines in older adults (e.g., delirium, falls,	Avoid chronic use (> 90 days)	Moderate	Strong
	fractures); minimal improvement in sleep latency and duration Benzodiazepine-receptor agonists that have adverse events similar to those of benzodiazepines in older adults (e.g., delirium, falls, fractures); minimal improvement in sleep latency and duration			
Ergot mesylates* Isoxsuprine*	Lack of efficacy	Avoid	High	Strong
Endocrine				
Androgens Methyltestosterone* Testosterone	Potential for cardiac problems and contraindicated in men with prostate cancer	Avoid unless indicated for moderate to severe hypogonadism	Moderate	E dobët
Desiccated thyroid	Concerns about cardiac effects; safer alternatives available	Avoid	Low	Strong
Estrogens with or without progestins	Evidence of carcinogenic potential (breast and endometrium); lack of cardioprotective effect and	Avoid oral and topical patch. Topical vaginal	Oral and patch: high Topical: moderate	Oral and patch: strong Topical: weak

	cognitive protection in older womenEvidence that vaginal estrogens for treatment of vaginal dryness is safe and effective in women with breast cancer, especially at dosages of estradiol < 25 $\mu$ g twice weekly	cream: acceptable to use low-dose intravaginal estrogen for the management of dyspareunia, lower urinary tract infections, and other vaginal symptoms		
Growth hormone	Effect on body composition is small and associated with edema, arthralgia, carpal tunnel syndrome, gynecomastia, impaired fasting glucose	Avoid, except as hormone replacement after pituitary gland removal	High	Strong
Insulin, sliding scale	Higher risk of hypoglycemia without improvement in hyperglycemia management regardless of care setting	Avoid	Moderate	Strong
Megestrol	Minimal effect on weight; increases risk of thrombotic events and possibly death in older adults	Avoid	Moderate	Strong
Sulfonylureas, long duration Chlorpropamide Glyburide	Chlorpropamide: prolonged half-life in older adults; can cause prolonged hypoglycemia; causes syndrome of inappropriate antidiuretic hormone secretion. Glyburide: greater risk of severe prolonged hypoglycemia in older adults	Avoid	High	Strong
Gastrointestinal		1	1	

Metoclopramide	Can cause extrapyramidal effects including tardive dyskinesia; risk may be even greater in frail older adults	Avoid, unless for gastroparesis	Moderate	Strong
Mineral oil, oral	Potential for aspiration and adverse effects; safer alternatives available	Avoid	Moderate	Strong
Trimethobenzamide	One of the least effective antiemetic drugs; can cause extrapyramidal adverse effects	Avoid	Moderate	Strong
Pain	·			
Meperidine	Not an effective oral analgesic in dosages commonly used; may cause neurotoxicity; safer alternatives available	Avoid	High	Strong
Non-COX-selective NSAIDs, oral Aspirin > 325 mg/d Diclofenac Diflunisal Etodolac Fenoprofen Ibuprofen Ketoprofen Meclofenamate Mefenamic acid Meloxicam Nabumetone Naproxen Oxaprozin Piroxicam	Increases risk of GI bleeding and peptic ulcer disease in high-risk groups, including those aged > 75 or taking oral or parenteral corticosteroids, anticoagulants, or antiplatelet agents. Use of proton pump inhibitor or misoprostol reduces but does not eliminate risk. Upper GI ulcers, gross bleeding, or perforation caused by NSAIDs occur in approximately 1% of patients treated for 3–6 months and in approximately 2–4% of patients treated for 1 year. These trends continue with longer duration of	Avoid chronic use unless other alternatives are not effective and patient can take gastroprotective agent (proton pump inhibitor or misoprostol)	Moderate	Strong

Sulindac	use			
Tolmetin				
Indomethacin	Increases risk of GI bleeding and	Avoid	Indomethacin:	Strong
Ketorolac, includes parenteral	peptic ulcer disease in high-risk		moderate	
	groups. (See above Non-COX		Ketorolac: high	
	selective NSAIDs.)			
	Of all the NSAIDs, indomethacin			
	has most adverse effects			
Pentazocine*	Opioid analgesic that causes CNS	Avoid	Low	Strong
	adverse effects, including confusion			
	and hallucinations, more commonly			
	than other narcotic drugs; is also a			
	mixed agonist and antagonist; safer			
	alternatives available			
Skeletal muscle relaxants	Most muscle relaxants are poorly	Avoid	Moderate	Strong
Carisoprodol	tolerated by older adults because			
Chlorzoxazone	of anticholinergic adverse effects,			
Cyclobenzaprine	sedation, risk of fracture;			
Metaxalone	effectiveness at dosages tolerated			
Methocarbamol	by older adults is questionable			
Orphenadrine				

The primary target audience is the practicing clinician. The intentions of the criteria are to improve the selection of prescription drugs by clinicians and patients; evaluate patterns of drug use within populations; educate clinicians and patients on proper drug usage; and evaluate health-outcome, quality of care, cost, and utilization data.

\* Infrequently used drugs.

CNS = central nervous system; COX = cyclooxygenase; CrCl = creatinine clearance; GI = gastrointestinal; NSAID = nonsteroidal antiinflammatory drug; TCA = tricyclic antidepressant. Table 2. 2012 American Geriatrics Society Beers Criteria for Potentially Inappropriate Medication Use in Older Adults Due to Drug–Disease or Drug–Syndrome Interactions That May Exacerbate the Disease or Syndrome

Disease or Syndrome	Drug	Rationale	Recommendation	Quality of Evidence	Strength of Recommendation
Cardiovascular					Recommendation
Heart failure	NSAIDs and COX-2 inhibitors Nondihydropyridine CCBs (avoid only for systolic heart failure) Diltiazem Verapamil Pioglitazone, rosiglitazone Cilostazol Dronedarone	Potential to promote fluid retention and exacerbate heart failure	Avoid	NSAIDs: moderate CCBs: moderate Thiazolidinediones (glitazones): high Cilostazol: low Dronedarone: moderate	Strong
Syncope	AChEIs Peripheral alpha blockers Doxazosin Prazosin Terazosin Tertiary TCAs Chlorpromazine, thioridazine, and olanzapine	Increases risk of orthostatic hypotension or bradycardia	Avoid	Alpha blockers: high TCAs, AChEIs, and antipsychotics: moderate	AChEIs and TCAs: strong Alpha blockers and antipsychotics: weak

Chronic	Bupropion	Lowers seizure	Avoid	Moderate	Strong
seizures	Chlorpromazine	threshold; may be			
or epilepsy	Clozapine	acceptable in patients			
	Maprotiline	with well-controlled			
	Olanzapine	seizures in whom			
	Thioridazine	alternative agents have			
	Thiothixene	not been effective			
	Tramadol				
Delirium	All TCAs	Avoid in older adults	Avoid	Moderate	Strong
	Anticholinergics (see	with or at high risk of			
	Table Y	delirium because of			
	for full list)	inducing or worsening			
	Benzodiazepines	delirium in older adults;			
	Chlorpromazine	if discontinuing drugs			
	Corticosteroids	used chronically, taper			
	H2-receptor antagonist	to avoid withdrawal			
	Meperidine	symptoms			
	Sedative hypnotics				
	Thioridazine				
Dementia and	Anticholinergics (see	Avoid because of adverse	Avoid	High	Strong
cognitive	Table Y for full list)	CNS effects.			
impairment	Benzodiazepines	Avoid antipsychotics for			
	H2-receptor antagonists	behavioral problems of			
	Zolpidem	dementia unless			
	Antipsychotics, chronic	nonpharmacological			
	and as-needed use	options have failed, and			
		patient is a threat to			
		themselves or others.			
		Antipsychotics are			

		associated with an increased risk of cerebrovascular accident (stroke) and mortality in persons with dementia			
History of falls or fractures	Anticonvulsants Antipsychotics Benzodiazepines Nonbenzodiazepine hypnotics Eszopiclone Zaleplon Zolpidem TCAs and selective serotonin reuptake inhibitors	Ability to produce ataxia, impaired psychomotor function, syncope, and additional falls; shorter- acting benzodiazepines are not safer than long-acting ones	Avoid unless safer alternatives are not available; avoid anticonvulsants except for seizure disorders	High	Strong
Insomnia	Oral decongestants Pseudoephedrine Phenylephrine Stimulants Amphetamine Methylphenidate Pemoline Theobromines Theophylline Caffeine	CNS stimulant effects	Avoid	Moderate	Strong
Parkinson's disease	All antipsychotics (see Table X for full list, except for quetiapine	Dopamine receptor antagonists with potential to worsen parkinsonian	Avoid	Moderate	Strong

r			1		
	and clozapine)	symptoms.			
	Antiemetics	Quetiapine and clozapine			
	Metoclopramide	appear to be less likely to			
	Prochlorperazine	precipitate worsening of			
	Promethazine	Parkinson's disease			
Gastrointestinal					
Chronic	Oral antimuscarinics for	Can worsen	Avoid unless no	For urinary	Weak
constipation	urinary	constipation; agents for	other alternatives	incontinence: high	
	incontinence	urinary incontinence:		All others:	
	Darifenacin	antimuscarinics overall		Moderate to low For	
	Fesoterodine	differ in incidence of		urinary	
	Oxybutynin (oral)	constipation; response		incontinence: high	
	Solifenacin	variable; consider		All others:	
	Tolterodine	alternative agent if		Moderate to low	
	Trospium	constipation develops			
	Nondihydropyridine				
	CCB				
	Diltiazem				
	Verapamil				
	First-generation				
	antihistamines as				
	single agent or part of				
	combination products				
	Brompheniramine				
	(various)				
	Carbinoxamine				
	Chlorpheniramine				
	Clemastine (various)				
	Cyproheptadine				

	Dexbrompheniramine				
	Dexchlorpheniramine				
	(various)				
	Diphenhydramine				
	Doxylamine				
	Hydroxyzine				
	Promethazine				
	Triprolidine				
	Anticholinergics and				
	antispasmodics (see				
	Table Y				
	for full list of drugs				
	with strong				
	anticholinergic				
	properties)				
	Antipsychotics				
	Belladonna alkaloids				
	Clidinium-				
	chlordiazepoxide				
	Dicyclomine				
	Hyoscyamine				
	Propantheline				
	Scopolamine				
	Tertiary TCAs				
	(amitriptyline,				
	clomipramine, doxepin,				
	imipramine, and				
	trimipramine)				
History of gastric	Aspirin (>325 mg/d)	May exacerbate existing	Avoid unless other	Moderate	Strong

or duodenal ulcers	Non–COX-2 selective NSAIDs	ulcers or cause new or additional ulcers	alternatives are not effective and patient can take gastroprotective agent (proton pump inhibitor or misoprostol)		
Kidney and urinar Chronic kidney disease Stages IV and V	y tract NSAIDs Triamterene (alone or in combination)	May increase risk of kidney injury	Avoid	NSAIDs: moderate Triamterene: low	NSAIDs: strong Triamterene: weak
Urinary incontinence (all types) in women	Estrogen oral and transdermal (excludes intravaginal estrogen)	Aggravation of incontinence	Avoid in women	High	Strong
Lower urinary tract symptoms, benign prostatic hyperplasia	Inhaled anticholinergic agents Strongly anticholinergic drugs, except antimuscarinics for urinary incontinence (see Table Y for complete list)	May decrease urinary flow and cause urinary retention	Avoid in men	Moderate	Inhaled agents: strong All others: weak
Stress or mixed urinary incontinence	Alpha blockers Doxazosin Prazosin Terazosin	Aggravation of incontinence	Avoid in women	Moderate	Strong

CCB = calcium channel blocker; AChEI = acetylcholinesterase inhibitor; CNS = central nervous system; COX = cyclooxygenase; NSAID = nonsteroidal anti-inflammatory drug; TCA = tricyclic antidepressant.

Drug	Rationale	Recommendation	Quality of Evidence	Strength of Recommendation
Aspirin for primary prevention of cardiac events	Lack of evidence of benefit versus risk in individuals aged $\geq 80$	Use with caution in adults aged $\ge 80$	Low	Weak
Dabigatran	Individuals aged $\geq 30$ Greater risk of bleeding than with warfarinin adults aged $\geq 75$ ; lack of evidence forefficacy and safety in individuals with CrCl< 30 mL/min	Use with caution in adults aged $\ge$ 75 or if CrCl < 30 mL/min	Moderate	Weak
Prasugrel	Greater risk of bleeding in older adults; risk may be offset by benefit in highest-risk older adults (e.g., with prior myocardial infarction or diabetes mellitus)	Use with caution in adults aged $\geq 75$	Moderate	Weak
Antipsychotics Carbamazepine Carboplatin Cisplatin Mirtazapine Serotonin–norepinephrine reuptake inhibitor Selective serotonin reuptake inhibitor Tricyclic antidepressants Vincristine	May exacerbate or cause syndrome of inappropriate antidiuretic hormone secretion or hyponatremia; need to monitor sodium level closely when starting or changing dosages in older adults due to increased risk	Use with caution	Moderate	Strong
Vasodilators	May exacerbate episodes of syncope in individuals with history of syncope	Use with caution	Moderate	Weak

Table 3. 2012 American Geriatrics Society Beers Criteria for Potentially Inappropriate Medications to Be Used with Caution in Older Adults

CrCl = creatinine clearance

Table X. First- and Second-Generation Antipsychotics

First-Generation	Second-Generation	
(Conventional) Agents	(Atypical) Agents	
Chlorpromazine	Aripiprazole	
Fluphenazine	Asenapina	
Haloperidol	Clozapine	
Loxapine	Iloperidone	
Molindone	Lurasidone	
Perphenazine	Olanzapine	
Pimozide	Paliperidone	
Promazine	Quetiapine	
Thioridazine	Risperidone	
Thiothixene	Ziprasidone	
Trifluoperazine		
Triflupromazine		

Table Y. Drugs with Strong Anticholinergic Properties

Antihistamines	Antiparkinson agents	Skeletal Muscle
Brompheniramine	Benztropine	Relaxants
Carbinoxamine	Trihexyphenidyl	Carisoprodol
Chlorpheniramine		Cyclobenzaprine
Clemastine		Orphenadrine
Cyproheptadine		Tizanidine
Dimenhydrinate		
Diphenhydramine		
Hydroxyzine		
Loratadine		
Meclizine		
Antidepressants	Antipsychotics	
Amitriptyline	Chlorpromazine	
Amoxapine	Clozapine	
Clomipramine	Fluphenazine	
Desipramine	Loxapine	
Doxepin	Olanzapine	
Imipramine	Perphenazine	
Nortriptyline	Pimozide	
Paroxetine	Prochlorperazine	
Protriptyline	Promethazine	
Trimipramine	Thioridazine	
	Thiothixene	
	Trifluoperazine	
Antimuscarinics	Antispasmodics	
(urinary incontinence)	Atropine products	
Darifenacin	Belladonna alkaloids	
Fesoterodine	Dicyclomine	
Flavoxate	Homatropine	
Oxybutynin	Hyoscyamine products	
Solifenacin	Propantheline	

Tolterodine	Scopolamine	
Trospium		

## 2. STOPP-START criteria (2008)

# STOPP – Screening Tool of Older People's potentially inappropriate Prescriptions

The following drug prescriptions are potentially inappropriate in persons aged  $\geq 65$  years of age:

## A. Cardiovascular system

1. Digoxin at a long-term dose  $125>\mu g/day$  with impaired renal function<sup>a</sup> (increased risk of toxicity)

2. Loop diuretic for dependent ankle edema only i.e. no clinical signs of heart failure (no evidence of efficacy, compression hosiery usually more appropriate)

3. Loop diuretic as first-line monotherapy for hypertension (safer, more effective alternatives available)

4. Thiazide diuretic with a history of gout (may exacerbate gout)

5. Non-cardioselective  $\beta$ -blocker with Chronic Obstructive Pulmonary Disease (COPD) (risk of increased bronchospasm)

6. β-blocker in combination with verapamil (risk of symptomatic heart block)

7. Use of diltiazem or verapamil with NYHA class III or IV heart failure (may worsen heart failure)

8. Calcium channel blockers with chronic constipation (may exacerbate constipation)

9. Use of aspirin and warfarin in combination without histamine  $H_2$ -receptor antagonist (except cimetidine because of interaction with warfarin) or proton pump inhibitor (high risk of gastrointestinal bleeding)

10. Dipyridamole as monotherapy for cardiovascular secondary prevention (no evidence for efficacy)

11. Aspirin with a past history of peptic ulcer disease without histamine H<sub>2</sub>-receptor antagonist or proton pump inhibitor (risk of bleeding)

12. Aspirin at dose > 150 mg/day (increased bleeding risk, no evidence for increased efficacy)

13. Aspirin with no history of coronary, cerebral or peripheral vascular symptoms or occlusive event (not indicated)

14. Aspirin to treat dizziness not clearly attributed to cerebrovascular disease (not indicated)

15. Warfarin for first uncomplicated venous thrombosis for longer than 6 months duration (no proven added benefit)

16. Warfarin for first uncomplicated pulmonary embolus for longer than 12 months duration (no proven benefit)

17. Aspirin, clopidogrel, dipyridamole or warfarin with concurrent bleeding disorder (high risk of bleeding)

a. Serum creatinine  $>150\ \mu mol/l,$  or estimated GFR  $<50\ ml/min$ 

### **B.** Central nervous system and psychotropic drugs

1. Tricyclic antidepressants (TCAs) with dementia (risk of worsening cognitive impairment)

2. TCAs with glaucoma (likely to exacerbate glaucoma)

3. TCAs with cardiac conductive abnormalities (pro-arrhythmic effects)

4. TCAs with constipation (likely to worsen constipation)

5. TCAs with an opiate or calcium channel blocker (risk of severe constipation)

6. TCAs with prostatism or prior history of urinary retention (risk of urinary retention)

7. Long-term (i.e. > 1 month) long-acting benzodiazepines, e.g. chlordiazepoxide, fluazepam, nitrazepam, chlorazepate and benzodiazepines with long-acting metabolites, e.g. diazepam (risk of prolonged sedation, confusion, impaired balance, falls)

8. Long-term (i.e. > 1 month) neuroleptics as long-term hypnotics (risk of confusion, hypotension, extra-pyramidal side effects, falls)

9. Long-term neuroleptics ( > 1 month) in those with parkinsonism (likely to worsen extra-pyramidal symtoms)

10. Phenotiazines in patients with epilepsy (may lower seizure threshold)

11. Anticholinergics to treat extrapyramidal side effects of neuroleptic medications (risk of anticholinergic toxicity)

12. Selective serotonin re-uptake inhibitors (SSRIs) with a history of clinically significant hyponatremia (non-iatrogenic hyponatremia < 130mmol/l within the previous 2 months)

13. Prolonged use (> 1 eek) of first-generation antihistamines, i.e. diphenhydramine, chlorpheniramine, cyclizine, promethazine (risk of sedation and anti-cholinergic side effects)

### C. Gastrointestinal system

1. Diphenoxilate, loperamide or codeine phosphate for treatment of diarrhea of unknown cause (risk of delayed diagnosis, may exacerbate constipation with overflow diarrhea, may precipitate toxic megacolon in inflammatory bowel disease, may delay recovery in unrecognized gastroenteritis)

2. Diphenoxilate, loperamide or codeine phosphate for treatment of severe infective gastroenteritis, e.e. bloody diarrhea, high fever or severe systemic toxicity (risk of exacerbation or protraction of infection)

3. Prochlorperazine (Stemetil) or metoclopramide with parkinsonism (risk of exacerbation of constipation)

4. PPI for peptic ulcer disease at full therapeutic dosage for > 8 weeks (dose reduction or earlier discontinuation indicated)

5. Anticholinergic antispasmodic drugs with chronic constipation (risk of exacerbation of constipation)

### **D.** Respiratory system

1. Theophylline as monotherapy for COPD (safer, more effective alternative, risk of adverse effects due to narrow therapeutic index)

2. Systemic corticosteroids instead of inhaled corticosteroids for maintenance therapy in moderate-to-severe COPD (unnecessary exposure to long-term side effects of systemic steroids)

3. Nebulized ipratropium with glaucoma (may exacerbate glaucoma)

#### E. Musculoskeletal system

1. Non-steroidal anti-inflammatory drug (NSAID) with history of peptic ulcer disease or gastrointestinal bleeding, unless with concurrent histamine H<sub>2</sub>-receptor antagonist, PPI or misoprostol (risk of peptic ulcer relapse)

2. NSAID with moderate-to-severe hypertension (risk of exacerbation of hypertension)

3. NSAID with heart failure (risk of exacerbation of heart failure)

4. Long-term use of NSAID (> 3 months) for symptom relief of mild osteoarthritis (simple analgesic preferable and usually as effective for pain relief)

5. Warfarin and NSAID together (risk of gastrointestinal bleeding)

6. NSAID with chronic renal failure<sup>b</sup> (risk of deterioration in renal function)

7. Long-term corticosteroids (> 3 months) as monotherapy for rheumatoid arthritis or osteoarthritis (risk of major systemic corticosteroid side-effects)

8. Long-term NSAID or colchicine for chronic treatment of gout where there is no contraindication to allopurinol (allopurinol first-choice prophylactic drug in gout)
b. Serum creatinine > 150 µmol/l, or estimated GFR 20 - 50 ml/min

## F. Urogenital system

1. Bladder antimuscarinic drugs with dementia (risk of increased confusion, agitation)

2. Antimuscarinic drugs with chronic glaucoma (risk of acute exacerbation of glaucoma)

3. Antimuscarinic drugs with chronic constipation (risk of exacerbation of constipation)

4. Antimuscarinic drugs with chronic prostatism (risk of urinary retention)

5.  $\alpha$ -blockers in males with frequent incontinence, i.e. one or more episodes of incontinence daily (risk of urinary frequency and worsening of incontinence)

6.  $\alpha$ -blockers with long-term urinary catheter in situ, i.e. more than 2 months (drug not indicated).

#### G. Endocrine system

1. Glibenclamide or chlorpropamide with type 2 diabetes mellitus (risk of prolonged hypoglycemia)

2.  $\beta$ -blockers in those with diabetes mellitus and frequent hypoglycemic episodes i.e.

 $\geq$  1 episode per month (risk of masking hypoglycemic symptoms)

3. Estrogens with a history of breast cancer or venous thromboembolism (increased risk of recurrence)

4. Estrogens without progestogen in patients with intact uterus (risk of endometrial cancer)

## H. Drugs that adversely affect failure

1. Benzodiazepines (sedative, may cause reduced sensorium, impair balance)

2. Neuroleptic drugs (may cause gait dyspraxia, Parkinsonism)

3. First-generation antihistamines (sedative, may impair sensorium)

4. Vasodilator drugs with persistent postural hypotension, i.e. recurrent > 20 mmHg drop in systolic blood pressure (risk of syncope, falls)

5. Long-term opiates in those with recurrent falls (risk of drowsiness, postural hypotension, vertigo)

## I. Analgesic drugs

1. Use of long-term powerful opiates, e.g. morphine or fentanyl as first-line therapy for mild-to-moderate pain (World Health Organization analgesic ladder not observed)

2. Regular opiates for more than 2 weeks in those with chronic constipation without concurrent use of laxatives (risk of severe constipation)

3. Long-term opiates in those with dementia unless indicated for palliative care or management of moderate/severe chronic pain syndrome (risk of exacerbation of cognitive impairment)

## J. Duplicate drug classes

Any duplicate drug class prescription, e.g. two concurrent opiates, NSAIDs, SSRIs, loop diuretics, ACE inhibitors (optimization of monotherapy within a single drug class should be observed prior to considering a new class of drug).

# **START** (Screening Tool to Alert doctors to Right, i.e. appropriate, indicated Treatments)

These medications should be considered for people  $\geq 65$  years of age with the following conditions, where no contraindication to prescription exists.

## A. Cardiovascular system

1. Warfarin in the presence of chronic atrial fibrillation

2. Aspirin in the presence of chronic atrial fibrillation, where warfarin is contraindicated, but not aspirin

3. Aspirin or clopidogrel with a documented history of atherosclerotic coronary, cerebral or peripheral vascular disease in patients with sinus rhythm

4. Antihypertensive therapy where systolic blood pressure consistently > 160 mmHg

5. Statin therapy with a documented history of coronary, cerebral or peripheral vascular disease, where the patient's functional status remains independent for activities of daily living and life expectancy is greater than 5 years

6. Angiotensin converting enzyme (ACE) inhibitor with chronic heart failure

7. ACE inhibitor following acute myocardial infarction

8. β-blocker with chronic stable angina

## **B.** Respiratory system

1. Regular inhaled  $\beta_2$ -agonist or anticholinergic agent for mild-to-moderate asthma or COPD

2. Regular inhaled corticosteroid for moderate/severe asthma or COPD, where predicted  $FEV_1 < 50\%$ 

3. Home continuous oxygen with documented chronic type 1 respiratory failure (pO2 < 8.0 kPa, pCO2 < 6.5 kPa) or type 2 respiratory failure (pO2 < 8.0 kPa, pCO2 < 6.5 kPa)

## C. Central nervous system

1. L-DOPA in idiopathic Parkinson's disease with definite functional impairment and resultant disability

2. Antidepressant drug in the presence of moderate/severe depressive symptoms lasting at least three months

## **D.** Gastrointestinal system

1. Proton pump inhibitor with severe gastroesophageal acid reflux disease or peptic stricture requiring dilation

2. Fiber supplement for chronic, symptomatic diverticular disease with constipation

## E. Musculoskeletal system

1. Disease-modifying antirheumatic drug (DMARD) with active moderate/severe rheumatoid disease lasting > 12 weeks

2. Biphosphonates in patients taking maintenance corticosteroid therapy

3. Calcium and vitamin D supplement in patients with known osteoporosis (previous fragility fracture, acquired dorsal kyphosis)

## F. Endocrine system

1. Metformin with type 2 diabetes  $\pm$  metabolic syndrome (in the absence of renal impairment<sup>c</sup>)

2. ACE inhibitor or angiotensin receptor blocker in diabetes with nephropathy, i.e. overt urinalysis proteinuria or microalbuminuria (> 30 mg/24 hours)  $\pm$  serum biochemical renal impairment<sup>c</sup>)

3. Antiplatelet therapy in diabetes mellitus with coexisting major cardiovascular risk factors (hypertension, hypercholesterolemia, smoking history)

4. Statin therapy in diabetes mellitus if coexisting major cardiovascular risk factors present

c. Serum creatinine > 150  $\mu$  mol/l, or estimated GFR < 50 ml/min

## 3. Albanian version of STOPP-START criteria (2008)

## Mjeti i Shqyrtimit të Përshkrimeve potencialisht të papërshtatshme në të Moshuarit (STOPP)

Përshkrimet e mëposhtme janë potencialisht të papërshtatshme në personat me moshë mbi 65 vjeç:

Sistemi kardiovaskular

 Digoksina me dozë afatgjatë >125µg/ditë në prani të dëmtimit të funksionit renal<sup>a</sup> (rrezik i rritur për toksicitet)

2. Diuretikët e ansës të përdorur vetëm për edemë të kaviljes dmth. pa shenja klinike të insufiçencës kardiake (nuk ka prova të efektshmërisë, kompresioni me çorape është zakonisht më i përshtatshëm)

3. Diuretikët e ansës si monoterapi e linjës së parë për hipertensionin (të disponueshme alternativa më të sigurta, më të efektshme)

4. Diuretikët tiazidik me një histori gute (mund ta përkeqësojë gutën)

5. Betabllokuesit jo-kardioselektiv në Sëmundjen Pulmonare Obstruktive Kronike (SPOK) (rrezik për bronkospazmë)

6. Betabllokuesit e kombinuar me verapamil (rrezik për bllokim simptomatik të zemrës)

7. Përdorimi i diltiazemit ose verapamilit në pacientët me insufiçencë kardiake të klasës IIII ose IV sipas NYHA (mund të përkeqësojë insufiçencën kardiake)

8. Bllokuesit e kanaleve të kalciumit në prani të konstipacionit kronik (mund të përkeqësojë konstipacionin)

9. Përdorimi i njëkohshëm i aspirinës dhe warfarinës pa antagonist të receptorëve H2 të histaminës (me përjashtim të cimetidinës për shkak të ndërveprimit me warfarinën) ose inhibitor të pompës protonike (rrezik i rritur për hemorragji gastro-intestinale)

10. Dipiridamoli si monoterapi për parandalimin e sëmundjeve sekondare kardiovaskulare (nuk ka prova për efektshmërinë)

11. Aspirina në pacientë me një histori të kaluar të ulçerës peptike pa përdorimin e antagonistëve të receptorëve H2 të histaminës ose inhibitorëve të pompës protonike (rrezik për hemorragji)

12. Aspirina në doza >150 mg/ditë (rrezik i rritur për hemorragji, nuk ka prova të rritjes së efektshmërisë)

13. Aspirina pa histori të simptomave koronare, cerebrale ose të sëmundjeve arteriale periferike ose eventeve arteriale okluzive (nuk indikohet)

14. Aspirina për trajtimin e marramendjeve që nuk i atribuohen në mënyrë të qartë sëmundjeve cerebrovaskulare (nuk indikohet)

15. Warfarina për trajtimin e një episodi të parë të trombozë venoze të thellë të pakomplikuar për një kohëzgjatje më të madhe se 6 muaj (nuk është provuar asnjë përfitim shtesë)

16. Warfarina në emboli pulmonare të pakomplikuar të parë për një kohëzgjatje më të madhe se 12 muaj (nuk është provuar asnjë përfitim shtesë)

17. Aspirina, klopidogreli, dipiridamoli ose warfarina në prani të një çrregullimi hemorragjik (rrezik të lartë për hemorragji)

Sistemi nervor qëndror dhe barnat psikotrope

18. Antidepresivët triciklikë në prani të demencës (rrezik për përkeqësim të dëmtimit kognitiv)

19. Antidepresivët triciklikë në prani të glaukomës (gjasa të përkeqësojnë glaukomën)

20. Antidepresivët triciklikë në prani të çrregullimeve kardiake të përçimit (efekte pro-arritmike)

21. Antidepresivët triciklikë në prani të konstipacionit (gjasa të përkeqësojnë konstipacionin)

22. Antidepresivët triciklikë njëkohësisht me opiatet ose antagonistët e kanaleve të kalciumit

23. Antidepresivët triciklikë në prostatizëm ose histori të mëparshme të retencionit urinar (rrezik për retencion urinar)

24. Benzodiazepina me veprim të gjatë me përdorim afatgjatë (dmth. >1 muaj) p.sh. klordiazepoksid, fluazepam, nitrazepam, klorazepat dhe benzodiazepina me metabolitë me veprim të gjatë p.sh. diazepam (rrezik për sedacion të zgjatur, konfuzion, dëmtim të ekuilibrit, rënie)

25. Neuroleptikë me përdorim afatgjatë (dmth. >1 muaj) të përdorur si hipnotikë me përdorim afatgjatë (rrezik për konfuzion, hipotension, efekte anësore ekstrapiramidale, rënie)

26. Neuroleptikë me përdorim afatgjatë (dmth. >1 muaj) në prani të parkinsonizmit (gjasa për të përkeqësuar simptomat ekstrapiramidale)

27. Fenotiazinat në pacientët me epilepsi (mund të ulin pragun e konvulsioneve)

28. Antikolinergjikët për trajtimin e efekteve anësore ekstrapiramidale të barnave neuroleptike (rrezik për toksicitet antikolinergjik)

29. Inhibitorët selektivë të rikapjes së serotoninës (SSRI) në prani të një historie të hiponatremisë domethënëse klinikisht (hiponatremi jo-jatrogjene <130 mmol/l brenda 2 muajve të fundit)

30. Përdorimi i zgjatur (>1 javë) i antihistaminikëve të gjeneratës së parë dmth. difenhidraminë, klorfeniraminë, ciklizinë, prometazinë (rrezik për sedacion dhe efekte anësore antikolinergjike)

Sistemi gastrointestinal

31. Difenoksilati, loperamidi ose fosfati i kodeinës për trajtimin e diarresë me shkak të panjohur (rrezik për vonesë të diagnozës, mund të përkeqësojë konstipacionin, mund të precipitojë kolonin megatoksik në sëmundjen e zorrës së irritueshme, mund të vonojë shërimin në gastroenteritin e padiagnostikuar)

32. Difenoksilati, loperamidi ose fosfati i kodeinës për trajtimin e gastroenteritit të rëndë infektiv dmth. diarre me gjak, temperaturë të lartë ose toksicitet të rëndë sistemik (rrezik për përkeqësim ose zgjatje të infeksionit)

33. Proklorperazina (Stemetil) ose metoklopramidi në Parkinsonizëm (rrezik për përkeqësim të Parkinsonizmit)

34. Inhibitorët e pompës protonike në ulçerën peptike në dozë të plotë terapeutike për >8javë (indikohet ndërprerja më herët ose pakësimi i dozës për trajtimin mbajtës/profilaktik të ulçerës peptike, ezofagitit ose refluksit gastroezofageal)

35. Barnat antispazmatike antikolinergjike në prani të konstipacionit kronik (rrezik për përkeqësim të konstipacionit)

### Sistemi respirator

36. Teofilina si monoterapi në Sëmundjen Pulmonare Obstruktive Kronike (SPOK) (ka alternativa më të sigurta, më të efektshme; rrezik për efekte anësore për shkak të indeksit të ngushtë terapeutik)

37. Kortikosteroidët sistemikë në vend të kortikosteroidëve inhalatorë për terapi mbajtëse në SPOK të moderuar-të rëndë (ekspozim i panevojshëm ndaj efekteve anësore afatgjata të steroideve sistemike)

38. Ipratropiumi i nebulizuar në prani të glaukomës (mund të përkeqësojë glaukomën) Sistemi muskuloskeletik

39. Barnat Anti Inflamatore Jo Steroide (AIJS) në histori të ulçerës peptike ose hemorragjisë gastrointestinale, me përjashtim të rasteve kur përdoren njëkohësisht antagonistë të receptorëve H2 të histaminës, inhibitorë të pompës protonike ose misoprostol (rrezik për rikthim të ulçerës peptike)

40. AIJS në prani të hipertensionit të moderuar-të rëndë (i moderuar: 160/100 mmHg
- 179/109 mmHg; i rëndë: >180/110 mmHg) (rrezik për përkeqësim të hipertensionit)

41. AIJS në prani të infarktit kardiak (rrezik për përkeqësim të infarktit)

42. Përdorimi afatgjatë i AIJS (>3 muaj) për lehtësimin e dhimbjes së lehtë të artikulacioneve në osteoartrit (analgjezikët e thjeshtë janë të preferuar dhe zakonisht njëlloj të efektshëm për lehtësimin e dhimbjes)

43. Warfarina dhe AIJS së bashku (rrezik për hemorragji gastrointestinale)

44. AIJS në insufiçencën renale kronike<sup>b</sup> (rrezik për përkeqësim të funksionit renal)

45. Kortikosteroidet me përdorim afatgjatë (>3 muaj) si monoterapi në artritin reumatoid ose osteoartrit (rrezik për efekte anësore madhore të kortikosteroideve sistemike)

46. AIJS me përdorim afatgjatë ose kolkicina në trajtimin kronik të gutës kur nuk ka asnjë kundërindikacion ndaj allopurinolit (allopurinoli është bari profilaktik i zgjedhjes së parë në gutë)

## Sistemi urogenital

47. Barnat antimuskarinike vezikale në prani të demencës (rrezik për konfuzion, axhitim të shtuar)

48. Barnat antimuskarinike vezikale në prani të glaukomës kronike (rrezik për përkeqësim akut të glaukomës)

49. Barnat antimuskarinike vezikale në prani të konstipacionit kronik (rrezik për përkeqësim të konstipacionit)

50. Barnat antimuskarinike vezikale në prani të prostatizmit kronik (rrezik për retencion urinar)

51. Alfabllokuesit në meshkuj me inkontinencë të shpeshtë dmth. një ose më shumë episode të inkontinencës në ditë (rrezik për frekuencë urinare dhe përkeqësim të inkontinencës)

52. Alfabllokuesit në prani të kateterit in situ urinar afatgjatë dmth. më shumë se 2 muaj (bari nuk indikohet)

Sistemi endokrin

53. Glibenklamidi ose klorpropamidi në diabetin mellitus të tipit 2 (rrezik për hipoglicemi të zgjatur)

54. Betabllokuesit në pacientët me diabet mellitus dhe episode të shpeshta hipoglicemie dmth. >1 episod në muaj (rrezik për maskimin e simptomave të hipoglicemisë)

55. Estrogjenët në një histori të kancerit të gjirit ose tromboembolizmit venoz (rrezik i rritur për rekurrencë)

56. Estrogjenët pa progestagjen në pacientët me uterus të paprekur (rrezik për kancer të endometrit)

Barnat që ndikojnë negativisht në personat e prirur ndaj rënieve (>1 rënie në 3 muajt e fundit)

57. Benzodiazepinat (sedativë, mund të shkaktojnë pakësim të perceptimit, të dëmtojnë ekuilibrin)

58. Barnat neuroleptike (mund të shkaktojnë dëmtim të ecjes, Parkinsonizëm)

59. Antihistaminikë të gjeneratës së parë (sedativë, mund të dëmtojnë perceptimin)

60. Barnat vazodilatatore që shkaktojnë hipotension në pacientët me hipotension persistent postural dmth. rënie e përsëritur >20 mmHg në presionin sistolik (rrezik për sinkop, rënie)

61. Opiate për përdorim afatgjatë në pacientët me rënie të përsëritura (rrezik për përgjumje, hipotension postural, vertigo)

Barnat analgjezike

62. Përdorimi i opiateve të fuqishme për përdorim afatgjatë p.sh. morfinë ose fentanil si terapi e linjës së parë në dhimbjen e lehtë-të moderuar (nuk respektohet shkalla analgjezike e OBSh) 63. Përdorimi i opiateve për më shumë se dy javë në pacientët me konstipacion kronik pa përdorur njëkohësisht laksativë (rrezik për konstipacion të rëndë)

64. Opiatet për përdorim afatgjatë në pacientët me demencë me përjashtim të rasteve kur janë të indikuar për kujdes paliativ ose menaxhim të sindromës së dhimbjes kronike të moderuar/të rëndë (rrezik për përkeqësim të dëmtimit kognitiv)

Dyfishimi i barnave të grupeve të njëjta

65. Çdo përshkrim i rregullt i dyfishtë i barnave të të njëjtit grup p.sh. njëkohësisht dy opiate, AIJS, SSRI, diuretikë të ansës, ACE inhibitorë (optimizimi i monoterapisë me një bar të vetëm duhet të merret në konsideratë para një grupi të ri barnash). Kjo përjashton përshkrimin e dyfishtë të barnave që mund të kërkohen kur lind situata (PRN) p.sh. agonistë beta 2 inhalatorë (me veprim të shkurtër e të gjatë) në astmë ose SPOK, dhe opiate për menaxhimin e dhimbjes depërtuese

a. GFR <50 ml/minutë

b. GFR 20-50 ml/minutë

# Mjeti i Shqyrtimit për të Lajmëruar mjekët për Trajtimin e Duhur (të përshtatshëm) të indikuar (START)

Këto barna duhet të merren në konsideratë për personat mbi 65 vjeç në kushtet e mëposhtme, kur nuk ekziston asnjë kundërindikacion ndaj përshkrimit:

#### Sistemi kardiovaskular

1. Warfarina në prani të fibrilacionit atrial kronik

2. Aspirina në prani të fibrilacionit atrial kronik, ku warfarina është e kundërindikuar, por jo aspirina

Aspirina ose klopidogreli në pacientët me një histori të dokumentuar të sëmundjes vaskulare periferike, koronare aterosklerotike, cerebrale në pacientët me ritëm sinusal
 Terapia antihipertensive kur presioni sistolik i gjakut është vazhdimisht >160 mmHg

5. Terapia me statina në pacientët me një histori të dokumentuar të sëmundjes vaskulare periferike, koronare ose cerebrale, ku gjendja funksionale e pacientit mbetet e pavarur për aktivitete të jetës së përditshme dhe pritshmëria e jetës është >5 vite

6. Inhibitorët e Enzimës Shndërruese të Angiotensinës (ACE) në insufiçencën kardiake

7. ACE inhibitor pas infarktit akut të miokardit

8. Betabllokues në anginën e qëndrueshme kronike

### Sistemi respirator

9. Beta 2 agonist inhalator ose agjent antikolinergjik rregullisht për astmën e lehtë deri të moderuar ose SPOK

10. Kortikosteroid inhalator rregullisht për astmën e moderuar-të rëndë ose SPOK, ku parashikohet FEV1<50%

11. Oksigjen i vazhdueshëm në insufiçencën respiratore kronike të tipit 1 të dokumentuar (pO2<8.0 kPa, pCO2<6.5 kPa) ose insufiçencën respiratore të tipit 2 (pO2<8.0 kPa, pCO2>6.5 kPa)

Sistemi nervor qëndror

12. L-DOPA në sëmundjen e Parkinsonit idiopatik në prani të dëmtimit funsksional të caktuar dhe paaftësisë rezultante

13. Antidepresiv në prani të simptomave të moderuara-të rënda depresive që zgjasin të paktën 3 muaj

Sistemi gastrointestinal

14. Inhibitor i pompës protonike në sëmundjen e refluksit acid gastro-ezofageal të rëndë ose ngushtimin peptik që kërkon dilatacion

15. Shtesa (suplemente) fibrash për sëmundjen divertikulare simptomatike kronike me konstipacion

## Sistemi muskuloskeletik

16. Barna antireumatike sëmundje-modifikuese në sëmundjen reumatoide aktive të moderuar-të rëndë që zgjat >12 javë

17. Bifosfonate në pacientët që marrin terapi mbajtëse orale me kortikosteroidë

18. Shtesa të kalciumit dhe vitaminës D në pacientët me osteoporozë të njohur (prova radiologjike ose thyerje të mëparshme nga brishtësia ose kifozë dorsale të fituar) Sistemi endokrin

19. Metformina në diabetin e tipit 2, sindromën metabolike (në mungesë të insufiçencës renale<sup>c</sup>)

20. ACE inhibitor ose bllokues të receptorit të angiotensinës në diabetin me nefropati dmth. proteinuri ose mikroalbuminuri të qartë (>30 mg/24 orë)

21. Terapi antiagregante në diabetin mellitus nëse është i pranishëm një ose më shumë faktorë risku madhorë kardiovaskular (hipertension, hiperkolesterolemi, histori duhanpirjeje)

22. Terapi me statina në diabetin mellitus nëse është i pranishëm një ose më shumë faktorë risku madhorë kardiovaskular bashkë-ekzistues

## c. GFR<50 ml/minutë.

## 4. List of publications